


**REPORT OF THE** 

## AUDITOR-GENERAL ON THE ACCOUNTS OF GOVERNMENT OF YOBE STATE OF NIGERIA

FOR THE YEAR ENDED 31<sup>ST</sup> DECEMBER, 2022



## His Excellency Hon. Mai Mala Buni, con Executive Governor Yobe State



## His Excellency Hon. Idi Barde Gubana

Deputy Governor Yobe State



## **Rt. Hon. Ahmed Lawan Mirwa** Speaker Yobe State House of Assembly



#### Alh. Baba Mallam Wali mni Secretary to the State Government Yobe State



#### Alh. Garba Bilal Head of Service Yobe State



Hon. Bulama Bukar Chairman Public Accounts Committee Yobe State House of Assembly



## Mai Aliyu Umar Gulani CNA

Auditor-General Yobe State

#### TABLE OF CONTENT

PA	RT	1
----	----	---

1.1Legal Framework	8
1.2 Aims and Objectives of our Audit	8
1.3 Programme of Work	5
1.4 Citizens' Participation in Audit Processes	10
1.5 Submission of 2022 Financial Statements	
& Its Notes Schedules	11
1.6 Manner in which the Financial Statements	
& its Notes Schedules (2022) were	
Prepared and presented for 2022 audit	13

#### **PART II**

2.1Audit of Budget Policy, Programmes and	
Projects of Govt. of Yobe State for the	
year 2022	14
2.2 Analysis of 2022 Budgeted Recurrent	
Revenue and Capital Receipts	14
2.3 Analysis of Budgeted Recurrent and Capital	
Expenditure for the year 2022	16
2.4 Analysis of Actual Recurrent Revenue and	
Capital Receipts for the year 2022	17

2.5 Internally Generated Revenue (IGR) for	
the year 2022	19
2.6 Analysis of Actual Recurrent and Capital	
Expenditure for the year 2022	21
2.7 Performance of Recurrent Expenditure	
against the Budget Provisions	21
2.8Performance of Capital Expenditure agains	t
the Budget Provisions	22
2.9Pensions Verification and Certification	24

#### PART III

3.1Acknowledgement	25
3.2 Audit Certificate	27
3.3Special Opinion	28
3.4Statement for Financial Responsibility	29
3.5 Accounting Policy	30
3.6Audited Financial Statements and its Notes	
Schedules as at 31 <sup>st</sup> December, 2022	43

## PART I

#### **1.1 LEGAL FRAMEWORK:**

The accounts of the Government of Yobe State of Nigeria for the year ended 31<sup>st</sup> December, 2022 have been audited under my direction in accordance with Section 125 subsection 2 of the Constitution of the Federal Republic of Nigeria 1999 (as amended) and Section 10 (a)-(e) of the Yobe State Public Sector Audit & Other Related Matters Law, 2021.

I have certified the individual accounts as correct, SUBJECT TO the observations contained in this report, while some findings, observations, comments and other irregularities have been communicated to the Honourable House vide Domestic Report on the Auditor-General's Annual Report for the year ended 31<sup>st</sup> December, 2022 and queries were conveyed to the affected Accounting Officers of Ministries, Departments and Agencies (MDAs) for their necessary actions.

#### **1.2 AIMS AND OBJECTIVES OF OUR AUDIT:**

The aims and objectives of our audit for the year 2022 is to carried out an evaluation on financial, administrative and technical operations with a view to determine the plans,

programs and goals achieved by the persons, authorities, entities or agencies of the public sector in the State. Therefore, the audit activities were geared towards the following: -

- a. To determine the extent of economy, efficiency and effectiveness that resulted in the use of the resources that were given to the organizations.
- b. To determine whether information or actual conditions conform to established criteria.
- c. To describe the systematic process of the financial statements prepared by the State Accountant-General.
- d. To audit the financial statements of Ministries, Departments and Agencies at the State level.
- e. To examine the accuracy of the Books of Accounts, and express opinion on financial statements.
- f. To ensure and evaluate public funds were used appropriately.
- g. To check the activities of the recipient of the public funds to ensure that the money was spent according to established governing allocation.
- h. To report any discrepancies in the results of audit activities vide domestic audit report.

#### **1.3 PROGRAMME OF WORK:**

To achieve the above stated objectives, we have planned to conduct our audit for the year 2022 based on financial and performance audit, also called "Value-for-Money Audit" including public procurement audit techniques with due regards to the following laws:-

- a. Constitution of the Federal Republic of Nigeria 1999 (as amended),
- b. Yobe State Public Sector Audit law, 2021,
- c. Yobe State Public Finance Management Law, 2020,
- d. Yobe State Public Procurement Law, 2019 (as amended),
- e. Yobe State Fiscal Responsibility Law, 2016,
- f. State Internal Revenue Law, 2021.

While activities regarding the Audit work plan was subjected to the following operational guidelines: -

- i. Yobe State Audit Procedures Manual,
- ii. Yobe State Audit Regulatory Guide Manual,
- iii. Yobe State Audit Quality Control and Assurance Manual,

- iv. Yobe State Audit Professional Ethics and Conduct,
- v. Other relevant Circulars and extent laws.

Sequel to the provisional laws and operational guidelines mentioned herein, the audit of the year 2022 were satisfactorily presented to the best of assurance without compromised to the standard of the provisions. Therefore, all audit findings, observations and recommendations noted during the audit of accounts and records for the year ended 31<sup>st</sup> December, 2022 were presented vide my Domestic Report for onward transmission to the State House of Assembly in accordance with the provision of section 17(3) of the Yobe State Public Sector Audit Law, 2021.

#### **1.4 CITIZENS' PARTICIPATION IN AUDIT PROCESSES:**

For the year 2022, Audit work plan and its activities were processed in the interests of public concerns, needs, and values which was incorporated into the Yobe State Supreme Audit Institution (SAI) decision making. Participation of Civil Society Organizations (CSOs), Professional Bodies, stakeholders from public and private organizations were recorded at a

2021 Audit forum with a view to achieve an overall goal of better decisions by the Audit that are supported in the interest of public.

#### **1.5 SUBMISSION OF 2022 FINANCIAL STATEMENTS & ITS NOTES SCHEDULES:**

In compliance with the provision of Section 125(5) of the Constitution of the Federal Republic of Nigeria 1999 (as amended), the State Accountant-General have completed and submitted the Annual Accounts of Government of Yobe State to my Office on 21<sup>st</sup> day of February, 2023; which is less than one month and seven days before the stipulated period of 31<sup>st</sup> March, 2023; that requires the Accountant-General to prepare and submit the Draft Annual Accounts and its financial statements to the State Auditor-General as provided under section 15 (1) of the Yobe State Public Sector Audit Law, 2021.

Consequent upon this development, the State Accountant-General was enjoyed to maintain this trend to ensure good governance and promote transparency and accountability in the management of the public resources.

#### 1.6 MANNER IN WHICH THE FINANCIAL STATEMENTS AND NOTES TO THE ACCOUNTS SCHEDULES WERE PREPARED AND PRESENTED FOR 2022 AUDIT:

Following the receipt of the Annual Accounts and Financial Statements of Government of Yobe

State for the year ended 31<sup>st</sup> December, 2022 prepared by the State Accountant-General, a careful scrutiny in line with the audit objectives were carried-out. Therefore, at the end of our findings, we were observed that Annual Accounts and its notes schedules were prepared under "IPSAS CASH BASIS" format.

Despite the adoptions basis as approved at Federal Executive Council meeting in 2010; Audit strongly recommended the adoption of preparation of "IPSAS ACCRUAL BASIS" format for a better transparent and accountable processes.

## PART II

#### 2.1 AUDIT OF BUDGET POLICY, PROGRAMMES AND PROJECTS OF GOVERNMENT OF YOBE STATE FOR THE YEAR 2022:

Following the successful deliberations and passage of the 2022 Appropriation and Finance law

by the State House of Assembly in conformity with section 121 (1) (2) of the 1999 Constitution

of the Federal Republic of Nigeria as amended, the 2022 fiscal year Budget was tagged

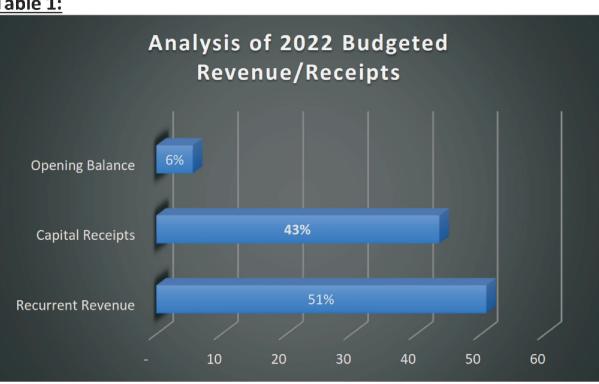
#### "BUDGET OF CONTINUITY, EMPOWERMENT AND ACCELERATED DEVELOPMENT".

From the above foregoing, Audit activities focused to dwell on completion of all ongoing projects, create opportunities for employment, and self-reliance for the people and also concentrate on provision of basic infrastructure for speedy development.

#### **2.2** ANALYSIS OF 2022 BUDGETED RECURRENT REVENUE AND CAPITAL RECEIPTS:

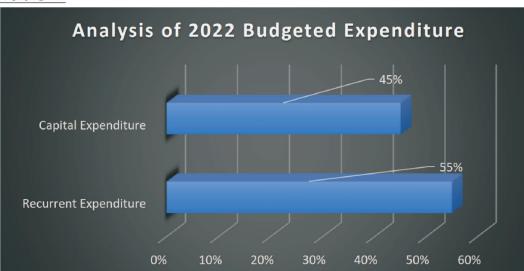
During the year under review, Government of Yobe State budgeted an expenditure amounting to the sum of One Hundred and Sixty-Three Billion, Nine Hundred Fifty-three Million, Three Hundred and Eighty-Four Thousand Naira (₦163,953,384,000), expected to be financed from Recurrent Revenue of Eighty-Three Billion, Three Hundred and Fifty-Four Million, Three Hundred and Eighty-Four Thousand Naira (₦83,354,384,000) and Capital Receipts of SeventyOne Billion, Three Hundred and Ninety-Nine Million, Six Hundred and Eight Thousand, Six Hundred and Twenty-Seven Naira (₦71,399,608,627) with balance carried forward of Nine Billion, One Hundred and Ninety-Nine Million, Three and Ninety-One Thousand, Three Hundred and Seventy-Three Naira (₩9,199,391,373) to cater for recurrent and capital expenditure.

Table 1:



#### 2.3 ANALYSIS OF BUDGETED RECURRENT AND CAPITAL EXPENDITURE FOR THE YEAR 2022:

However, approved estimates of Government of Yobe State for the fiscal year 2022 indicates the total sum of One Hundred and Sixty-Three Billion, Nine Hundred Fifty-three Million, Three Hundred and Eighty-Four Thousand Naira (#163,953,384,000), expected to service the recurrent and capital expenditure. Out of the approved budget, it could be observed that the sum of (#90,296,243,000) representing 55% was allocated for recurrent expenditure, while the sum of (#73,657,141,000) representing 45% was earmarked to cater for capital expenditure as presented in table 2 below.



#### Table 2:

This shows that the 2022 Approved estimates were geared towards achieving the policy of Government of Yobe State for a better service delivery.

#### 2.4 ANALYSIS OF 2022 ACTUAL RECURRENT REVENUE AND CAPITAL RECEIPTS:

However, from the accounts of Government of Yobe State for the year ended 31<sup>st</sup> December, 2022 submitted to my office, the actual revenue/receipts for the year under review stood at One Hundred and Thirty-Six Billion, Three Hundred and Eighty-Four Million, Two Hundred and Ninety Thousand, Seven Hundred and Eighty-Nine Naira Seventy-Four Kobo (N136,384,290,789.74) including balance brought forward. This represent that actual revenue/receipts for the year recorded 83% performance against the budgeted figure for the year.

#### <u>Table 3:</u>

Revenue/Receipts 2022		
163,953,384,000.00	Actual	
	136,384,290,789.74	

This made up of actual recurrent revenue of Eighty-Two Billion, Nine Hundred and Six Million, Three Hundred and Thirty-Three Thousand, Seven Hundred and Seventy Naira (\#82,906,333.770.00) and actual capital receipts of Fourty-Four Billion, One Hundred Million, Four Hundred and Thirty-Four Thousand, Two Hundred and Thirty-One Naira (\#44,100,434,231.00) with balance brought forward of Nine Billion, Three Hundred and Seventy-Seven Million, Five Hundred and Twenty-Two Thousand, Seven Hundred and Eighty-Nine Naira (\#9,377,522,789.00) respectively.

#### 2.5 INTERNALLY GENERATED REVENUE (IGR) FOR THE YEAR 2022:

Examination of the internally generated revenue documents for the year under review revealed that, a total sum of Nine Billion, Nine Hundred and Fourty Million, Five Hundred and Fifty-Four Thousand, Six Hundred and Fourty-Two Naira (₦9,940,554,642.00) representing 47% performance was realized by the State in the 2022 budgeted figure of Twenty-One Billion, Two Hundred and Two Million, Eight Hundred and Ninety-Nine Thousand, and Thirty-Three Naira (₦21,202,899,033.00).

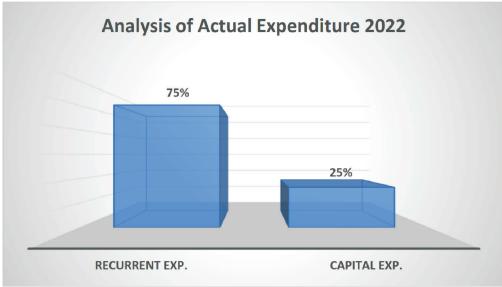
Despite the passage of the Yobe State Revenue Laws, in order to enhance the revenue of the State, Audit verifications revealed that the Internally Generated Revenue (IGR) systems in the state seems to be performed below expectations. Therefore, all necessary stakeholders are urge to ensure full implementation of the laws with a view to explore other internal sources of revenue for a better financing of the State budget.

#### 2.6 ANALYSIS OF ACTUAL RECURRENT AND CAPITAL EXPENDITURE FOR THE YEAR 2022:

During the year under review, Government of Yobe State budgeted an expenditure of One Hundred and Sixty-Three Billion, Nine Hundred Fifty-three Million, Three Hundred and Eighty-

Four Thousand Naira (₦163,953,384,000). From the accounts submitted, it could be observed that the actual expenditure incurred in the year 2022 stood at One Hundred and Thirty-Three Billion, Three Hundred and Sixty-Seven Million, Two Hundred and Twenty-Eight Thousand, and Seventy-Two Naira (#133,367,228,072.00) representing 81% performance against the budgeted figure. This comprises of One Hundred Billion, Four Hundred and Thirty-Seven Million, Five Hundred and Eighty-Eight Thousand, Nine Hundred and Sixty-Nine Naira (₦100,437,588,969.00) for recurrent services which include payments of personnel costs, pensions and gratuities, maintenance of public formations, servicing of public debts being loaned on capital developmental projects, etc. While the sum of Thirty-Two Billion, Nine Hundred and Twenty-Nine Million, Six Hundred and Thirty-Nine Thousand, One Hundred and Three Naira (₩32,929,639,103.00) was expended on various capital expenditure votes. Below is the graphical analysis of an actual expenditure incurred during the year 2022.

#### Table 4:

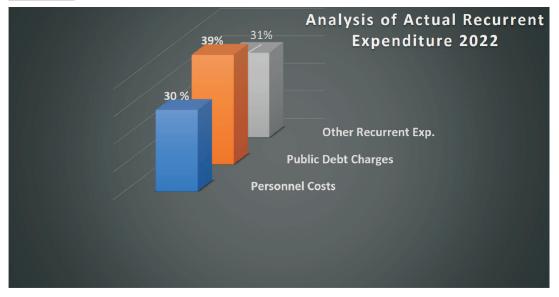


#### **2.7 PERFORMANCE OF RECURRENT EXPENDITURE AGAINST BUDGET PROVISIONS:**

The sum of One Hundred and Six Billion, Eight Hundred and Fifty-Nine Million, Six Hundred and Fourty-Three Thousand Naira (#106,859,643,000.00) was appropriated as total recurrent expenditure for the year 2022 which represents 65% of the total budget estimates. As shown in the financial statements and detailed in the notes schedules, the sum of One Hundred Billion, Four Hundred and Thirty-Seven Million, Five Hundred and Eighty-Eight Thousand, Nine Hundred and Sixty-Nine Naira (#100,437,588,969.00) was the total recurrent expenditure for the year. Below table 5 represents the analysis of actual recurrent expenditure according to

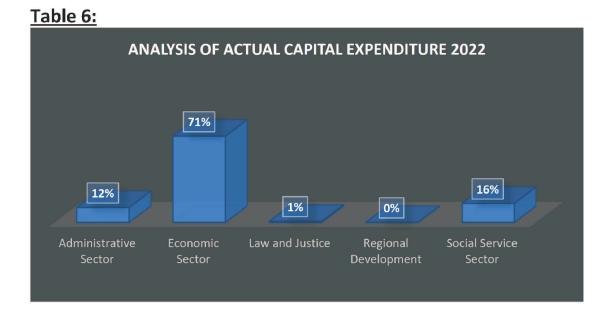
#### percentages

#### Table 5:



# **2.8 PERFORMANCE OF CAPITAL EXPENDITURE AGAINST BUDGET PROVISIONS:** The sum of Thirty-Two Billion, Nine Hundred and Twenty-Nine Million, Six Hundred and Thirty-Nine Thousand, One Hundred and Three Naira (₩32,929,639,103.00)being capital expenditure for the year under review represents 58% performance when measured against the revised budget amounting to the sum of Fifty-Seven Billion, Ninety-Three Million, Seven Hundred and

Fourty-One Thousand Naira (₩57,093,741,000.00). Table 6 below presents the details breakdown of actual capital expenditure incurred according to sector by sectors.



From the above analysis, it could be observed that expenditure incurred during the year under review is subjected to actualize the government determination and implement the policy of budget of economic recoveries and accelerated development. In my opinion, expenditure of Government of Yobe State as presented in the financial statements and its notes schedules reflects the fair view of budget focused implementations.

#### 2.9 PENSIONS VERIFICATION AND CERTIFICATION:

During the year under review, the Office of the Head of Service, Service Welfare Office submitted to my office a total of 777 files of Retirement benefits/Death Gratuities from various Ministries, Departments and Agencies (MDAs) for my verification and certification in line with Pensions Act 102 of 1979.

As at 31<sup>st</sup> December, 2022; I have certified and approved about 700 files with a total savings of One Hundred and Seventy-Two Million, Eight Hundred and Fifty-Seven Thousand, and Twenty-Three Twenty-Five Kobo (#172,857,023.25) being realized from overstay, over payments and wrong computations. While the 77 files remained outstanding with my Office as a results of some issues raised, and are yet to resolved. Details of the findings, observations and comments were presented vide my Domestic Annual Report for the year 2022.

## PART III

#### **3.1 ACKNOWLEDGEMENT:**

My profound gratitude to Allah (S.W.T), the beneficent and the merciful; and my appreciation goes to all the Members of Staff who have contributed in no small measure to the successful conclusion and production of this report. Also, to acknowledge the full-cooperation of the Accountant-General and his entire staff during the process of producing this report for which I wish to thank them.

I am particularly grateful to the Technical Assistance Team of the Nigerian Governors' Forum (NGF) for their guidance and professional advice on the course of audit of the financial statements to the best of international standards. The Audit view this singular achievement as a significant trends for the enhancement in promoting of transparency and accountability. Let me also appreciate the total support of the State House of Assembly particularly the Chairman and Members of the Public Accounts Committee (PAC) for doing their best within their jurisdiction of the Nigerian Constitution.

May I at this point, express my profound gratitude to **His Excellency Hon. Mai Malah Buni CON, FNCA, the Executive Governor of Yobe State** for his unprecedented and immense support, for giving me the opportunity to serve in this capacity as the State Auditor-General. I thank you all.

Office of the State Auditor-General, P.M.B. 1051, Damaturu – Yobe State. 18/04/2023

Mulaning 18/04/23

Mai Aliyu Umar Gulani cna, Auditor-General, Yobe State Government



YOBE STATE GOVERNMENT OF NIGERIA

## **OFFICE OF THE AUDITOR-GENERAL**

Website: www.osag.yb.gov.ng E-mail: oagyobestate@yahoo.com auditybsg@gmail.com

GSM No: +2347088824193

P.M.B. 1051 Phase I, Secretariat Damaturu, Yobe State

### **3.2 AUDIT CERTIFICATE**

The Financial Statements and Accounts of the Government of Yobe State of Nigeria for the year ended December 31<sup>st</sup>, 2022 have been audited in accordance with section 125 subsection 2 of the Constitution of the Federal Republic of Nigeria 1999 (as amended), and section 17 of the Yobe State Public Sector Audit and Other Related Matters Law, 2021 in line with International Public Sector Accounting Standards (IPSAS) Cash.

The audit was conducted in accordance with International Standards on Auditing and INTOSAI Auditing Standards.

In the course of the audit, I evaluated the overall adequacy of the information presented in the General Purpose financial statements which were prepared in accordance with International Public Sector Accounting Standards (IPSAS) "Modified Cash Basis" as described in Note 1-20 schedules. I have obtained information and explanation that to the best of my knowledge was relevant and necessary for the purposes of the audit. This audit has provided me with reasonable evidences and assurances which formed the basis for my independent opinion.

In my opinion, the Financial Statements which are in agreement with the books of accounts and records show a true and fair view of the Financial Position of the Government of Yobe State for the year ended December 31<sup>st</sup>, 2022 and the transactions for the fiscal year ended on that date.



Mai Aliyu Umar Gulani cna, Auditor-General, Yobe State Government

Office of the State Auditor-General, P.M.B. 1051, Damaturu - Yobe State. 18/04/2023



YOBE STATE GOVERNMENT OF NIGERIA

## **OFFICE OF THE AUDITOR-GENERAL**

Website: www.osag.yb.gov.ng E-mail: oagyobestate@yahoo.com auditybsg@gmail.com

GSM No: +2347088824193

P.M.B. 1051 Phase I, Secretariat Damaturu, Yobe State

## 3.3 Special Opinion:

The State is eligible to receive performance-based grant financing from the Federal Government subject to performance against predefined criteria in the World Bank Assisted States Fiscal Transparency, Accountability and Sustainability Program for Results (SFTAS PforR). The expenditure framework [and receipts] are detailed in Disclosure Note in the attached General Purpose Financial Statements of Yobe State Government.

In my opinion, Disclosure Note presents fairly, in all material respects, the expenditures incurred [and funds received] against the SFTAS Program by the State for the year ended December 31<sup>st</sup>, 2022 in accordance with IPSAS 'Cash' as described in Disclusore Note in Yobe State Audited Fiancial Statements for the year 2022 as schedules.

Mai Aliyu Umar Gulani cna, Auditor-General, Yobe State Government

Office of the State Auditor-General, P.M.B. 1051, Damaturu – Yobe State. 18/04/2023

For the year ended 31<sup>st</sup> December, 2022



#### OFFICE OF THE ACCOUNTANT GENERAL

MINISTRY OF FINANCE AND ECONOMIC DEVELOPMENT

ALONG POTISKUM ROAD, P.M.B. 1045 DAMATURU, YOBE STATE. 07069391782

Our Ref: <u>C.907/S/GEN/VOL.1</u>

Your Ref:\_

Date: 1/2/2023

#### STATEMENT OF RESPONSIBILITY FOR FINANCIAL STATEMENT

These financial statements have been prepared by the Accountant-General of Yobe State in accordance with the provision of the Public Finance (Control and Management) Act 1958 as amended. The Financial Statements Complies with the generally accepted accounting practice and the new International Public Sector Accounting Standards (IPSAS) cash basis General Purpose Financial Statements (GPFS) reporting format approved by Federal Executive Council (FEC) in July, 2010.

The Accountant General is responsible for establishing and maintaining a system of internal controls, designed to provide reasonable assurance that the transactions are recorded within statutory authority and properly record the use of all public financial resources by the State Government.

To the best of my knowledge, this system of internal control has adequately operated throughout the period of reports.

In my opinion, these financial statements fairly reflect the financial position of the Government of Yobe State of Nigeria as at 31<sup>st</sup> December 2022 and its operations for the year ended on that date.

01/02/2023

Musa Audu Farafara FCNA Accountant-General -Yobe State



## **OFFICE OF THE ACCOUNTANT GENERAL**

#### MINISTRY OF FINANCE AND ECONOMIC DEVELOPMENT

ALONG POTISKUM ROAD, P.M.B. 1045 DAMATURU, YOBE STATE. 07069391782

Our Ref: C.907/S/GEN/VOL.I

Your Ref:

Date: 1/2/2023

#### STATEMENT OF ACCOUNTING POLICIES

The General-Purpose Financial Statements are prepared under International Public Sector Accounting Standard (IPSAS) Cash Basis of Accounting that recognizes transactions and events only when cash (including cash equivalent) is received or paid within the year under review. The GPFS are prepared under the historical cost and convention and in accordance with IPSAS and other applicable Standards. In addition, GPFS are compliance with the provision of the Financial (Control and Management) Act 1958 and the Financial Instructions (2011) and other known legal requirements.

Abbreviation/Term	Description	412112
CBN	Central Bank of Nigeria	
COA	Chart of Account	
FAAC	Federation Accounts Allocation Committee	
FGN	Federal Government of Nigeria	
FRC	Financial Reporting Council	
GAAP	Generally Accepted Accounting Principles	

For the year ended 31<sup>st</sup> December, 2022

GPFS	General Purpose Financial Statement
IPSAS	International Public Sector Accounting Standards
LFN	Law of the Federal Republic of Nigeria
MDA	Ministries, Departments and Agencies
NCOA	National Chart of Account
GBE	Government Business Enterprises
FRCoN	Financial Reporting Council of Nigeria
OAG	Office of the Accountant General
PPE	Properties, Plants and Equipment

#### INTRODUCTION

In line with the adoption of the International Public Sector Accounting Standards (IPSAS) in Nigeria, a Standardised Chart of Account (COA) alongside a set of General-Purpose Financial Statements (GPFS) have been designed and introduced by FAAC for adoption by all tiers of Government in Nigeria.

The standardised COA and the GPFS is hereby adopted by Yobe State Government to comply with FAAC directive to harmonize public sector accounts reporting in Nigeria.

In order to ensure an effective and efficient utilization of the COA and GPFS, the Accounting Policies have been developed as a set of guidelines to direct the Processes and Procedures relating to financial reporting in Yobe State.

These policies shall form part of the universally agreed framework for financial reporting in Yobe State.

#### **IPSAS CASH BASIS OF ACCOUNTING**

The IPSAS Cash Basis of Accounting recognizes transactions and events only when Cash (including Cash Equivalents) is received or paid by the MDAs. GPFS prepared under the IPSAS Cash Basis provide readers with information about the sources of Cash raised during the period, the purposes for which Cash was used and the Cash balances at the reporting date. The measurement focus in the GPFS balances are Cash and changes during the period. Therefore, Bank Reconciliation Statement shall form integral part of periodic Reports in Yobe State.

Notes to the GPFS provide additional information about liabilities, including payables and borrowings, and non-cash assets that include receivables, investments and property, plant and equipment.

This Accounting Policy addresses the following fundamental accounting issues:

- 1. Definition of Accounting Terminologies
- 2. Recognition of Accounting Items
- 3. Measurement of Accounting Items
- 4. Treatment of Accounting items

The Accounting Policy is subject to periodic reviews and updates as shall be deemed necessary by the Accountant-General of Yobe State.

**ACCOUNTING POLICIES:** 

#### **1. ACCOUNTING TERMINOLOGIES/DEFINITIONS**

- I. Accounting policies are the specific principles, bases, conventions, rules and practices adopted by the Yobe State Government in preparing and presenting Financial Statements.
- II. **Cash:** Cash comprises cash in hand, demand deposits in financial institutions and cash equivalents.
- III. **Cash equivalents** are short-term, highly liquid investments that are readily convertible to known amounts of cash and which are subject to an insignificant risk of changes in value.
- IV. **Cash basis** means a basis of accounting that recognizes transactions and other events only when cash is received or paid.
- V. **Cash flows** are inflows and outflows of cash. Cash flows exclude movements between items that constitute cash as these components are part of the cash management of the government rather than increases or decreases in the cash position controlled by government.
- VI. Cash receipts are cash inflows.
- VII. Cash payments are cash outflows.
- VIII. **Cash Controlled by** Yobe State Government: Cash is deemed to be controlled by Yobe State Government when the government can freely use the available cash for the achievement of its objectives or enjoy benefit from the cash and can also exclude or regulate the access of others to that benefit. Cash collected by, or

appropriated or granted to the government which the government can freely use to fund its operating objectives, such as acquiring of capital assets or repaying its debt is controlled by the government.

- IX. **Government Business Enterprise** means a department or agency that has all the following characteristics:
- $\succ$  Is an entity with the power to contract in its own name;
- > Has been assigned the financial and operational authority to carry on a Business.
- Sells goods and services, in the normal course of its business, to other MDAs and the general public at a profit or full cost recovery.
- Is not reliant on continuing government funding or subvention to remain a going concern (other than purchases of outputs at arm's length); and
- Is controlled by a public sector management or the government.
- X. Notes to the GPFS shall include narrative descriptions or more detailed schedules or analyses of amounts shown on the face of the GPFS, as well as additional information.

#### 2. GENERAL PURPOSE FINANCIAL STATEMENTS (GPFS)

The GPFS comprise of Statement of Cash Receipts and Payments and other statements that disclose additional information about the Cash Receipts, Payments and Balances controlled by Yobe State Government, and Accounting Policies and Notes to the Financial Statements. In Yobe State, the GPFS Accounting Policy include the following:

- I. Statement 1- Cash Flow Statements: Statement of Cash Receipts and Payments which:
- recognizes all Cash Receipts, Cash Payments and Cash Balances controlled by the State government; and
- separately identifies payments made by third parties on behalf of the State government.
- II. Statement 2- Statement of Assets and Liabilities: Statement of Financial Position (also known as Balance Sheet);
- III. Statement 3- Statement of Consolidated Revenue Fund: Statement Recurrent Financial Performance (also known as Profit & Loss Account);
- IV. Statement 4- Statement of Capital Development Fund: Statement of Capital Financial Performance (also known as Capital Expenditure);
- V. Notes to the Accounts: Additional disclosures to explain the GPFS; and
- VI. Accounting Policies and Explanatory Notes.
- VII. Notes to the GPFS were presented in a systematic manner. The Items in the Statements should cross reference to any related information in the Notes. It shall follow the format provided in the Standardized General Purpose Financial Statement.

#### **3. BASIS OF PREPARATION AND LEGAL PROVISIONS**

The GPFS are prepared under the historical cost convention and in accordance with International Public Sector Accounting Standards (IPSAS) and other applicable standards as defined by the Fiscal Responsibility Law (FRL) and the Financial Reporting Council of Nigeria. In addition, GPFS are in compliance with the provisions of other financial regulations of the State.

#### 4. FUNDAMENTAL ACCOUNTING CONCEPTS

The following fundamental accounting concepts are taken as the basis of preparation of all accounts and reporting in Yobe State:

- Cash Basis of Accounting.
- Understandability.
- Materiality,
- Relevance.
- Going Concern Concept.
- Consistency Concept
- Prudence
- Completeness, etc.

#### **5. ACCOUNTING PERIOD**

The accounting year (fiscal year) is from 1st January to 31st December 2022. Each accounting year is divided into 12 calendar months (periods) and shall be set up as such in the accounting system.

#### **6. REPORTING CURRENCY**

The General Purpose GPFS are prepared in Nigerian Naira.

# 7. MDA FOR CONSOLIDATION

The Consolidation of the GPFS are based on the Cash transactions of all Ministries, Department and Agencies (MDAs) of Yobe State Government except Government Business Enterprises (GBEs).

# **8. COMPARATIVE INFORMATION**

The General Purpose GPFS shall disclose all numerical information relating to previous period (at least one year).

# 9. BUDGET FIGURES

These are figures from the approved annual budget and supplementary budget as approved in accordance with the 2022 Appropriation Law of Yobe State.

# **10. RECEIPTS**

- These are Cash inflows within the Financial Year 2022. They comprise of receipts from Statutory Allocations (FAAC monthly disbursement), Taxes, External Assistance (from Bilateral and Multilateral Agencies), Other Aid and Grants, Other Borrowings, Capital Receipts (Sale of Government Assists, etc), Receipts from Trading activities and Other Cash Receipts.
- These items shall be disclosed at the face of the Statement of Cash Receipts and Payment for the year in accordance with the standardised GPFS. Notes shall be provided as per standardised Notes to GPFS.

# **11. EXTERNAL ASSISTANCE**

- Receipts from Loans are Funds received from external sources to be paid back at an agreed period of time. They are categorized either as Bilateral or Multilateral.
- External Loans receipts shall be disclosed separately under Statement of Cash Receipts and Payment for the year.

# **12. OTHER BORROWINGS / GRANTS & AID RECEIVED**

These shall be categorized as either Short- or Long-term Loans. Short-Term Loans are those repayable within one calendar year (12 months), while Long-Term Loans and Debts shall fall due beyond one calendar year (above 12 months). Loans shall be disclosed separately, and Grants shall also be separately disclosed under Statement of Cash Receipts and Payment for the year.

# **13. INTEREST RECEIVED**

Interest actually received during the financial year shall be treated as a receipt under item 'Other Receipts'.

# **14. GOVERNMENT BUSINESS ACTIVITIES**

Cash Receipts from Trading Activities shall be received net (after deducting direct expenses) unless otherwise provided for by law or policy in force. Total receipts

from all trading activities shall be disclosed in the Statement of Cash Receipts and Payments under 'Trading Activities' item.

Where gross revenue is received, corresponding payments shall be charged under a corresponding payment item head 'Government Business Activities' in the Statement of Receipts and Payments.

# **15. PAYMENTS**

- These are Recurrent and Capital Cash Outflows made during the financial year and shall be categorized either by Function and/or by Sector in the Statement of Cash Receipts and Payment.
- Payments for purchase of items of capital nature (e.g. PPE) shall be expensed in the year in which the item has been purchased. It shall be disclosed under capital payments. Investments in PPE shall also be treated in the same way as Capital Purchases. At the end of the financial year, a schedule of assets shall be provided as part of the Notes to GPFS.

# **16. LOANS GRANTED:**

Payments to other Government and Agencies in form of Loans during the year shall be shown separately in the Statement of Receipts and Payments. Amount disclosed shall be actual amount paid during the year.

# **17. LOAN REPAYMENTS**

Cash receipts from loans granted to other agencies and government shall be classified under loan repayments in the Statement of Receipts and Payments. Amount disclosed shall be actual amount received during the year.

# **18. INTEREST ON LOANS:**

Actual Interest on loans and other bank commissions charged on Bank Accounts during the year shall be treated as payments and disclosed under interest payment in the Statement of Cash Receipts and Payments.

# **19. FOREIGN CURRENCY TRANSACTIONS:**

- Foreign Currency Transactions throughout the year shall be converted into Nigerian Naira at the ruling (Central Bank of Nigeria –CBN) rate of exchange at the dates of the transactions. Foreign currency balances, as at the year end, shall be translated at the exchange rates prevailing on that date.
- At the end of the financial year, additional amounts (in cash or at bank) arising out of Foreign Exchange Gains/Losses shall be recognised in the Statement of Cash Receipts and Payments as Receipts/Payments respectively.

# **20. PREPAYMENTS**

Prepaid expenses are amounts paid in advance of receipt of goods or services and are charged directly to the respective expenditure item.

# **21. INVESTMENTS:**

Cash Payments made for investment purposes such as purchase of Government Stock, Treasury Bills and Certificates of Deposit, are Capital Costs and are disclosed as purchase of Financial Instruments or may be given an appropriate name as the case may be. They are separately disclosed in the GPFS (Statement of Receipts and Payments) under capital payments.

# 22. LEASES

- Cash Payment for Finance Leases, which effectively transfer to the Government substantially all the risks and benefits incidental to ownership of the leased item, are treated as capital payments and disclosed in the Statement of Cash Receipts and payments
- Operating lease cash payments, where the lessors effectively retain substantially all the risks and benefits of ownership of the leased items, are treated as operating expenses.

# **23. CASH BALANCES**

This includes Cash in Hand, at Bank and Cash Equivalents at the end of the Financial year.

## 24. ADVANCES

All Cash Advances shall be retired before the end of the financial year. However, should circumstances occur (including an Emergency) where either an advance is given out close to the financial year end or an advance already given could not be accounted for, such an advance (or balance outstanding) shall be treated as cash equivalent since there shall be no proof that such funds have been utilized.

Musa Audu Farafara fcna,

Musa Audu ‡⁄arafara fcna, Accountant-General - Yobe State

	FINANCIAL HIGHLIGHTS FOR THE YEAR 2022									
S/No	DESCRIPTIONS	ACTUAL 2022	FINAL BUDGET 2022	ACTUAL 2021						
	RECURRENT REVENUE	N	N	N						
1	STATUTORY ALLOCATION	36,681,175,222	38,643,642,465	37,783,384,564						
2	EXCESS CRUDE OIL/EXCHANGE RATE DIFF./OTHER FAAC	12,424,762,539	2,982,338,710	184,148,158						
3	VALUE ADDED TAX	23,683,852,697	20,525,503,792	19,967,530,237						
4	INTERNAL REVENUE IGR	9,940,554,642	21,202,899,033	8,460,647,980						
5	OTHER SOURCE OF GOVERNMENT REVENUE	175,988,670	-	30,929,937						
	SUB TOTAL	82,906,333,770	83,354,384,000	66,426,640,876						
	CAPITAL RECIEPTS									
1	GRANTS	4,565,985,000	9,500,000,000	9,917,320,000						
2	CAPITAL RECIEPTS	-	23,049,608,627	-						
3	INTERNAL/EXTERNAL LOANS	39,534,449,231	38,850,000,000	34,959,169,633						
	SUB TOTAL	44,100,434,231	71,399,608,627	44,876,489,633						
	TOTAL RECEIPTS	127,006,768,001	154,753,992,627	111,303,130,509						
	RECURRENT EXPENDITURE									
1	PERSONNEL COSTS (Including Salaries on CRF charges - Public Office Holders)	29,714,222,620	30,745,318,000	28,880,217,969						
2	OVERHEAD COSTS	20,504,009,676	23,201,247,000	21,771,230,708						
3	CONSOLIDATED FUND CHARGES (including Pension & Gratuity)	4,667,034,643	4,780,000,000	4,521,795,057						
4	SUBVENTIONS TO BOARD and PARASTATALS	5,448,856,619	7,697,078,000	4,015,426,674						
5	PUBLIC DEBTS CHARGES	39,931,573,931	40,191,000,000	13,532,275,854						
6	OTHER OPERATING ACTIVITIES (Advances)	171,891,480	245,000,000	315,090,960						
	TOTAL RECURRENT EXPENDITURE	100,437,588,969	106,859,643,000	73,036,037,222						
	CAPITAL EXPENDITURE	32,929,639,103	57,093,741,000	44,420,842,619						
	TOTAL EXPENDITURE	133,367,228,072	163,953,384,000	117,456,879,842						
1	NET CASH BALANCE	(6,360,460,072)	(9,199,391,373)	(6,153,749,332)						
2	OPENING BALANCE	9,377,522,789	9,199,391,373	15,531,272,122						
3	CLOSING BALANCE	3,017,062,717	0	9,377,522,789						

### STATEMENT NO. 1 YOBE STATE GOVERNMENT OF NIGERIA CASHFLOW STATEMENT FOR THE YEAR ENDED 31ST DECEMBER, 2022

ANNUAL		NOTES	ACTUAL	YEAR
BUDGET 2022			2022	2021
	Cash Flows from Operating Activities			
	Receipts:			
41,625,981,175	Statutory Allocations: FAAC	1	49,105,937,761	37,967,532,722
20,525,503,792	Value Added Tax Allocation	1	23,683,852,697	19,967,530,237
62,151,484,967	Sub-total : Statutory Allocation		72,789,790,458	57,935,062,959
10,157,631,000	Direct taxes	2	7,110,551,528	6,095,865,382
213,582,000	Licenses	2	88,902,136	100,316,290
4,407,220,733	Fees	2	923,764,745	1,179,383,603
221,108,000	Fines	2	33,900,016	22,865,398
1,316,626,000	Sales	2	290,977,295	226,394,852
3,362,481,300	Earnings	2	67,514,203	334,598,534
50,000,000	Rent on Government Buildings	2		5,210,000
1,473,750,000	Rent on Land and Others	2	888,850,024	134,096,010
150,000	Repayments - General	2	532,012,695	361,917,911
-	Investment Income	2	3,762,000	-
350,000	Reimbursements		320,000	-
21,202,899,033	Subtotal: Independent Revenue		9,940,554,642	8,460,647,980
-	Other Revenue Sources of the State Government	3	175,988,670	30,929,937
83,354,384,000	Total Receipts		82,906,333,770	66,426,640,876
	Payments:			
30,745,318,000	Personnel Costs (including Salaries on CRF charges)	4	29,714,222,620	28,880,217,969
=	State Contribution to Pension	5		-
	Overhead Charges	6	20,504,009,676	21,771,230,708
	Consolidated Rev Fund Charges including Pension & Gratuity		4,667,034,643	4,521,795,057
	Subvention to Parastatals	8	5,448,856,619	4,015,426,674
245,000,000	Other Operating Activities	16	171,891,480	315,090,960
-	Other Transfers		-	-

66,668,643,000	Total Payments		60,506,015,038	59,503,761,368
16,685,741,000	Net Cash Flow from Operating Activities		22,400,318,732	6,922,879,508
	Cash Flows from Investment Activities:			
		11	(4 020 467 402)	(2.075.100.022
	Capital Expenditure: Administrative Sector	11	(4,038,467,483)	(3,975,188,622
	Capital Expenditure: Economic Sector	11	(23,434,626,975)	(36,057,994,765
(1,514,000,000)	Capital Expenditure: Law and Justice	11	(318,607,819)	(446,266,500
- (12 201 512 000)	Capital Expenditure: Regional Development	11	-	-
	Capital Expenditure: Social Service Sector	11	(5,137,936,826)	(3,941,392,733
(57,093,741,000)	Total Capital Expenditure		(32,929,639,103)	(44,420,842,619
(57.093.741.000)	Net Cash Flow from Investment Activities		(32,929,639,103)	(44,420,842,619
(00)000)0000	Cash Flows from Financing Activities:		(02)020)000)200)	(,,,,,
9.500.000.000	Proceeds from Aid and Grants	10	4,565,985,000	9,917,320,000
-	Proceeds from external Loans	17	700,000,000	
38.850.000.000	Proceeds from Internal Loans	18	38,834,449,231	34,959,169,633
	Proceeds from Other Capital Receipt	19	-	
	Repayment of External & Internal Loans (Including			
(40,191,000,000)		17&18	(39,931,573,931)	(13,532,275,854
	Net Cash Flow from Financing Activities		4,168,860,299	31,344,213,779
	Movement in Other Cash Equivalent Accounts:			
	(Increase)/Decrease in Investments			
(9,199,391,373)	Net (Increase)/Decrease in Other Cash Equivalents		(6,360,460,072)	(6,153,749,332
	Total Cash Flow from Other Cash Equivalent Accounts			
	Net cash for the year			
9,199,391,373	Cash and its Equivalent as at 1 January 2021		9,377,522,789	15,531,272,122
-	Cash and its Equivalent as at 31 December 2022		3,017,062,717	9,377,522,789
	The Accompanying Notes form part of	hese Stateme	nts	
p 11	Cash and its Equivalent agree with Cash and Cash	Equivalent in	Statement 2	
Caff 01/02/2023.				
SA AUDU FARAFARA F	CNA			
ountant General, Yobe	State			

## STATEMENT NO. 2 YOBE STATE GOVERNMENT OF NIGERIA STATEMENT OF ASSETS AND LIABILITIES AS AT 31ST DECEMBER, 2022

	ASSETS	NOTES	2022	2021
	LIQUID ASSETS:			
	Cash held by Accountant General			
	- CRF Cash Balance	13	1,230,753,131	-
	- CDF Cash Balance	13	1,786,309,586	9,377,522,788
			(0.00)	-
	- Cash Balances with Treasury	13	3,016,927,616	9,377,444,283
	Cash held by Ministries Departments and Agencies	14	135,101.19	78,505
	Total Assets.		3,017,062,717	9,377,522,788
	INVESTMENTS AND OTHER CASH ASSETS:			
	State Investments	15	915,351,858	887,783,633
	Revolving Loans Granted	16	767,772,310	885,863,519
	Intangible Assets		-	-
	Total Investment and other Cash Assets.		1,683,124,168	1,773,647,152
	Operating Liabilities Over Assets		100,143,675,153	90,912,458,508
	Total Assets.		104,843,862,037	102,063,628,448
	PUBLIC FUNDS AND LIABILITIES			
	PUBLIC FUNDS			
	Consolidated Revenue Fund		1,230,753,131	-
	Capital Development Fund		1,786,309,586	9,377,522,788
	Total Public Funds.		3,017,062,717	9,377,522,788
	EXTERNAL AND INTERNAL LOANS			
	External loans	17	10,098,743,675	10,224,756,167
	Internal Loans	18	87,469,326,487	79,237,799,282
	Total External and Internal Loans.	17. Bernan	97,568,070,162	89,462,555,449

OTHER LIABILITIES			
CONTINGENT LIABILITES	20	4,258,729,158	3,223,550,211
Total Public Funds and Liabilities.		104,843,862,037	102,063,628,448
The Accompanying Notes form part of thes	e Statements		
Caff. 01/02/2023.			
MUSA AUDU FARAFARA FCNA			
Accountant General, Yobe State			

STATEMENT NO. 3 YOBE STATE GOVERNMENT OF NIGERIA STATEMENT OF CONSOLIDATED REVENUE FUND FOR THE YEAR ENDED 31ST DECEMBER, 2022

ACTUAL 2021		NOTES	ACTUAL 2022	FINAL BUDGET 2022	ORIGINAL BUDGET 2022	SUPPLEMENTARY BUDGET 2022	VARIANCE ON FINAL BUDGE
445,834,237	Opening Balance		Ξ.	9,199,391,373	9,199,391,373	-	%
	ADD: REVENUE						
	Statutory Allocation: FAAC	1	49,105,937,761	41,625,981,175	41,625,981,175	-	118
	Value Added Tax Alloc.	1	23,683,852,697	20,525,503,792	20,525,503,792.00	-	11.
57,935,062,959	Sub-Total - Statutory Allocation		72,789,790,458	62,151,484,967	62,151,484,967	-	11
		-				-	-
6,095,865,382		2	7,110,551,528	10,157,631,000	10,157,631,000		7
100,316,290		2	88,902,136	213,582,000	213,582,000	-	4
1,179,383,603		2	923,764,745	4,407,220,733	4,407,220,733	1.55	2
22,865,398		2	33,900,016	221,108,000	221,108,000		1
226,394,852		2	290,977,295	1,316,626,000	1,316,626,000	-	2
334,598,534		2	67,514,203	3,362,481,300	3,362,481,300	-	
	Rent of Government Buildings	2		50,000,000	50,000,000	-	-
	Rent on Lands and Others	2	888,850,024	1,473,750,000	1,473,750,000	-	-
361,917,911	Repayment General	2	532,012,695	150,000	150,000	2	354,67
-	Investment Income	2	3,762,000	-		-	
-	Reimbursements	2	320,000	350,000	350,000	-	-
8,460,647,980	Sub-Total-Independent Revenue		9,940,554,642	21,202,899,033	21,202,899,033		4
30,929,937	Other Revenue Sources of the State G	3	175,988,670			-	
66,872,475,113	TOTAL REVENUE		82,906,333,770	83,354,384,000	83,354,384,000	-	9
66,872,475,113	TOTAL FUNDS AVAILABLE		82,906,333,770	92,553,775,373	92,553,775,373	-	9
	LESS: EXPENDITURE					-	
	Personnel Costs(including Salaries on						
28,880,217,969	CRF charges)	4	29,714,222,620	30,745,318,000	32,200,218,000	1,454,900,000	9
	Overhead Charges	6	20,504,009,676	23,201,247,000	22,387,447,000	(813,800,000)	8
	Consolidated Rev Fund Charges						
4,521,795,057	including Pension & Gratuity	7	4,667,034,643	4,780,000,000	5,402,000,000	622,000,000	<u>و</u> ر
4,015,426,674	Subvention to Parastatals	8	5,448,856,619	7,697,078,000	8,611,578,000	914,500,000	7
315,090,960	Other Operating Activities		171,891,480	245,000,000	395,000,000	150,000,000	
	OTHER RECURRENT PAYMENTS/EXPE	NDITURE					
	Repayments: External & Internal						
13,532,275,854	Loans (including servicing)	17&18	39,931,573,931	40,191,000,000	21,300,000,000	(18,891,000,000)	
	TOTAL EXPENDITURE		100,437,588,969	106,859,643,000	90,296,243,000	(16,563,400,000)	
(6,163,562,109)	OPERATING BALANCE		(17,531,255,199)	(14,305,867,627)	2,257,532,373	16,563,400,000	12
	APPROPRIATIONS/TRANSFERS						

6,163,562,109	Receipt from Capital Dev. Fund	18,762,008,330	(14,305,867,627)	2,257,532,373	16,563,400,000	- 131
				-	-	
6,163,562,109	Total transfers	18,762,008,330	(14,305,867,627)	2,257,532,373	16,563,400,000	- 131
0	Closing Balance	1,230,753,131	0	0	-	
The Accompanying No	otes form part of these Statements					
Patt 01/02						
MUSA AUDU FARAFAR/	A FCNA					
Accountant General, Yo	bbe State					

## STATEMENT NO. 4 YOBE STATE GOVERNMENT OF NIGERIA STATEMENT OF CAPITAL DEVELOPMENT FUND FOR THE YEAR ENDED 31ST DECEMBER, 2022

ACTUAL 2021		NOTE	ACTUAL 2022	FINAL BUDGET	ORIGINAL BUDGET	SUPPLEMENTARY	
		S		2022	2022	BUDGET 2022	
15,085,437,884	Opening Balance	+	9,377,522,788			-	%
						-	
	ADD: CAPITAL RECEIPTS						
						-	
9,917,320,000	Aids and Grants	10	4,565,985,000	9,500,000,000	28,000,000,000	18,500,000,000	48
	External Loans	17	700,000,000				
34,959,169,633	Internal Loans	17&18	38,834,449,231	38,850,000,000	17,500,000,000	(21,350,000,000)	100
0	Other Capital Receipts	19	-	23,049,608,627	25,899,608,627	2,850,000,000	-
44,876,489,633	Total Receipts		44,100,434,231	71,399,608,627	71,399,608,627	-	62
59,961,927,517	Total Capital Funds Available		53,477,957,019	71,399,608,627	71,399,608,627	=	75
						-	
	LESS: CAPITAL EXPENDITURE					-	
3,975,188,622	Administrative Sector	11	4,038,467,483	6,594,304,000	5,317,304,000	(1,277,000,000)	61
36,057,994,765	Economic Sector	11	23,434,626,975	35,703,924,000	47,112,924,000	11,409,000,000	66
446,266,500	Law and Justice	11	318,607,819	1,514,000,000	1,526,000,000	12,000,000	21
-	Regional Development	11	-	-		-	-
3,941,392,733	Social Service Sector	11	5,137,936,826	13,281,513,000	19,700,913,000	6,419,400,000	39
44,420,842,619	TOTAL CAPITAL EXPENDITURE		32,929,639,103	57,093,741,000	73,657,141,000	16,563,400,000	58
(6,163,562,109)	Transfer to Consolidated Revenue Fund	9	(18,762,008,330)	14,305,867,627	2,257,532,373	(12,048,335,254)	- 131
9,377,522,788	Closing Balance		1,786,309,586	0	0	-	
Caff orthe	62/2. The Accor	npanying	Notes form part of th	ese Statements			
MUSA AUDU FARAFAR	A FCNA						
Accountant General, Yo	obe State						

		Ref.						
NOTE	Details	Note	Amount	Amount	Remarks			
1	A: Share of Statutory	Allocat	ion from FAAC 2022					
			N	N				
	Net Share of Statutory Allocation from FAAC	Α	26,693,814,238.75					
	Add :Deduction at source for Loan Repayment	В	9,987,360,983.17	36,681,175,221.92				
	Share of Statutory Allocation - Other Agencies	С		4,179,294,441.63				
	Share of Federal Accounts Allocation- Excess Crude Oil	D		8,245,468,097.72				
	Total(GROSS) FAAC Allocation			49,105,937,761.27				
	B: Value Added Tax 2022							
1	Share of Value Added Tax (VAT)	Е		23,683,852,696.86				

		Ref.						
NOTE	Details	Note	Amount	Amount	Remarks			
1	A- Share of Statutory	Allocati	on from FAAC 2021					
			N	N				
	Net Share of Statutory Allocation from FAAC	Α	29,486,021,979.82					
	Add :Deduction at source for Loan Repayment	В	4,870,162,002.76	34,356,183,982.58				
	Share of Statutory Allocation - Other Agencies	С		3,611,348,739.55				
	Share of Federal Accounts Allocation- Excess Crude Oil	D						
	Total(GROSS) FAAC Allocation			37,967,532,722.13				
	B. Value Added Tax 2021							
1	Share of Value Added Tax (VAT)	E		19,967,530,237.04				

2	Internally Generated Revenue (Independent Revenue)	Ref.Note	Actual	Total Budget	Variance	Remarks
	Direct Taxes					
022000100100	MINISTRY OF FINANCE		0	4,700,000,000.00		
022000800100	YOBE STATE INTERNAL REVENUE SERVICE		7,096,968,391.35	5,457,631,000.00	1,639,337,391.35	
025210200100	WATER CORPORATION		13,583,136.61		13,583,136.61	
	Total - Direct Taxes		7,110,551,527.96	10,157,631,000.00	(3,047,079,472.04)	
	Licences				-	
051300100100	MINISTRY OF YOUTH & SOCIAL DEVELOPMENT		301,000.00	125,000.00	176,000.00	
012300100100	MINISTRY OF INFORMATION		-	325,000.00	(325,000.00)	
021500100100	MINISTRY OF AGRICULTURE AND NATURAL RES.		1,433,300.00	9,567,000.00	(8,133,700.00)	
021510200100	AGRICULTURAL DEV. PROGRAMME		823,368.00	3,200,000.00	(2,376,632.00)	
022000800100	YOBE STATE INTERNAL REVENUE SERVICE		48,379,943.31	181,150,000.00	(132,770,056.69)	
022900100100	MINISTRY OF TRANSPORT & ENERGY		37,714,525.00	7,370,000.00	30,344,525.00	

025200100100	MINISTRY OF WATER RESOURCES	-	625,000.00	(625,000.00)	
051700100100	MINISTRY OF EDUCATION	250,000.00	1,270,000.00	(1,020,000.00)	
	MINISTRY OF HEALTH	-	5,000,000.00	(5,000,000.00)	
053500100100	MINISTRY OF ENVIRONMENT	-	4,950,000.00	(4,950,000.00)	
	Total Licences	88,902,136.31	213,582,000.00	(124,679,863.69)	
	Fees			-	
011101000100	PUBLIC PROCUREMENT BUREAU	51,065,000.00	96,980,000.00	(45,915,000.00)	
012300300100	YOBE TELEVISION (YTV)	50,000.00	7,500,000.00	(7,450,000.00)	
014000100100	OFFICE OF THE STATE AUDITOR GENERAL	100,000.00	350,000.00	(250,000.00)	
014000200100	OFFICE OF THE AUDITOR GENERAL LOCAL GOVT	100,000.00	250,000.00	(150,000.00)	
021500100100	MINISTRY OF AGRICULTURE AND NATURAL RES.	6,924,879.77	1,186,057,000.00	(1,179,132,120.23)	
021500100200	MODERN ABATTOIR	221,000.00	-	221,000.00	
021510200100	AGRICULTURAL DEV. PROGRAMME	10,000.00	1,000,000.00	(990,000.00)	
022000800100	YOBE STATE INTERNAL REVENUE SERVICE	5,000.00	2,812,500.00	(2,807,500.00)	
022200100100	MINISTRY OF COMMERCE	7,313,832.47	60,485,000.00	(53,171,167.53)	h
022900100100	MINISTRY OF TRANSPORT & ENERGY	2,273,750.00	21,897,533.00	(19,623,783.00)	
023400100100	MINISTRY OF WORKS	1,000,000.00	3,260,000.00	(2,260,000.00)	-
025200100100	MINISTRY OF WATER RESOURCES	-	2,500,000.00	(2,500,000.00)	
025300100100	MINISTRY OF HOUSING AND URBAN DEVELOPMENT	-	49,850,000.00	(49,850,000.00)	
025300700100	FIRE SERVICE	857,000.00	5,142,500.00	(4,285,500.00)	
026000300100	YOBE GEOGRAPHICAL INFORMATION SYSTEM	48,938,850.63	136,859,000.00	(87,920,149.37)	
031805100100	HIGH COURT	6,242,272.50	10,005,000.00	(3,762,727.50)	
031805200100	SHARIA COURT DIVISION	4,141,813.06	70,400,000.00	(66,258,186.94)	
031805300100	SHARIA COURT OF APPEAL	107,200.00	119,100.00	(11,900.00)	
032600100100	MINISTRY OF JUSTICE	232,368,620.22	964,868,100.00	(732,499,479.78)	
051300100100	MINISTRY OF YOUTH & SOCIAL DEVELOPMENT	105,000.00	200,000.00	(95,000.00)	
051300100200	SPORT COUNCIL	305,000.00	2,000,000.00	(1,695,000.00)	
051300100300	YOBE STATE DESERT STAR	230,000.00	H	230,000.00	
051700800100	LIBRARY BOARD	-	100,000.00	(100,000.00)	
051701000100	AGENCY FOR MASS EDUCATION	1,362,000.00	1,000,000.00	362,000.00	2
NUMBER OF STREET	MINISTRY OF HEALTH	-	3,775,000.00	(3,775,000.00)	
	YOB STATE UNIVERSITY TEACHING HOSPITAL	-	305,890,000.00	(305,890,000.00)	
	HOSPITAL MANAGEMENT BOARD	67,073.85	55,403,000.00	(55,335,926.15)	
	SCHOOL OF NURSING DAMATURU	65,699,640.00	134,300,000.00	(68,600,360.00)	5
territerine erende territ territerine	SCHOOL OF HEALTH TECHNOLOGY NGURU	-	161,500,000.00	(161,500,000.00)	
	MINISTRY OF ENVIRONMENT	2,103,339.38	23,440,000.00	(21,336,660.62)	
	ENVIRONMENT PROTECTION AGENCY	180,000.00	-	180,000.00	
CONTRACTORIZATION CONTRACTORIZATION	STATE POLYTECHNIC GEIDAM	8,571,480.00	65,010,000.00	(56,438,520.00)	o
	YOBE STATE UNIVERSITY	372,343,769.58	751,448,000.00	(379,104,230.42)	
	COLLEGE OF EDUCATION GASHUA	-	129,740,000.00	(129,740,000.00)	
	CABS POTISKUM	54,087,230.61	122,800,000.00	(68,712,769.39)	
056306700100	COLLEGE OF AGRIC GUJBA	12,684,760.00	9,874,000.00	2,810,760.00	

056306800100 COLLEGE OF LEGAL AND ISLAMIC STUDIES	44,306,232.50	20,405,000.00	23,901,232.50	
Total Fees	923,764,744.57	4,407,220,733.00	(3,483,455,988.43)	
Fines				
022000800100 YOBE STATE INTERNAL REVENUE SERVICE	1,400.00	-	1,400.00	
022900100100 MINISTRY OF TRANSPORT & ENERGY	-	50,000.00	(50,000.00)	
022905500100 ROAD TRAFFIC MANAGEMENT AGENCY	32,044,111.37	94,955,000.00	(62,910,888.63)	
025210200100 WATER CORPORATION	1,790,560.00	110,400,000.00	(108,609,440.00)	
031805100100 HIGH COURT	63,945.00	3,200,000.00	(3,136,055.00)	
031805200100 SHARIA COURT DIVISION	-	4,000,000.00	(4,000,000.00)	
031805300100 SHARIA COURT OF APPEAL	-	3,000.00	(3,000.00)	
051700100100 MINISTRY OF EDUCATION	Ξ.	5,000,000.00	(5,000,000.00)	
053500100100 MINISTRY OF ENVIRONMENT	-	3,500,000.00	(3,500,000.00)	
Total Fines	33,900,016.37	221,108,000.00	(187,207,983.63)	
Sales			-	
011101000100 PUBLIC PROCUREMENT BUREAU	4,405,000.00	2,000,000.00	2,405,000.00	
011200400100 HOUSE OF ASSEMBLY SERVICE COMMISSION	30,000.00	99,000.00	(69,000.00)	
012300100100 MINISTRY OF INFORMATION	-	2,000,000.00	(2,000,000.00)	
012500100100 HEAD OF SERVICE	952,000.00	).	952,000.00	
014700100100 CIVIL SERVICE COMMISSION	1,552,100.00	3,940,000.00	(2,387,900.00)	
014700200100 LOCAL GOVERNMENT SERVICE COMMISSION	100,000.00	-	100,000.00	
014800100100 STATE INDEPENDENT ELECTION COMMISSION	-	4,000,000.00	(4,000,000.00)	
014900100100 LOCAL GOVERNMENT SERVICE COMMISSION	335,200.00	6,440,000.00	(6,104,800.00)	
015300100100 MINISTRY OF HOUSING AND URBAN DEVELOPMENT	56,112,770.42	150,000.00	55,962,770.42	
021500100100 MINISTRY OF AGRICULTURE AND NATURAL RES.	207,061,831.90	800,140,000.00	(593,078,168.10)	
021510200100 AGRICULTURAL DEV. PROGRAMME	-	2,500,000.00	(2,500,000.00)	
022000100100 MINISTRY OF FINANCE	18,470,000.00	215,100,000.00	(196,630,000.00)	
022000800100 YOBE STATE INTERNAL REVENUE SERVICE	-	25,000,000.00	(25,000,000.00)	
022200100100 MINISTRY OF COMMERCE	264,520.00	100,000,000.00	(99,735,480.00)	
022301300100 PRINTING CORPORATION	609,885.00	3,000,000.00	(2,390,115.00)	
025301000100 HOUSING & PROPERTY DEV.	944,887.50	54,000,000.00	(53,055,112.50)	
026000300100 YOBE GEOGRAPHICAL INFORMATION SYSTEM	-	3,297,000.00	(3,297,000.00)	
031801100100 JUDICIAL SERVICE COMMISSION	139,100.00	2,220,000.00	(2,080,900.00)	
031805100100 HIGH COURT		10,000.00	(10,000.00)	
051705600100 SCHOLARSHIP BOARD	-	20,000,000.00	(20,000,000.00)	
056301800100 STATE POLYTECHNIC GEIDAM	-	1,000,000.00	(1,000,000.00)	
056302100100 YOBE STATE UNIVERSITY	-	32,150,000.00	(32,150,000.00)	
056306500100 COLLEGE OF EDUCATION GASHUA	-	18,440,000.00	(18,440,000.00)	
056306600100 CABS POTISKUM	-	18,300,000.00	(18,300,000.00)	
056306700100 COLLEGE OF AGRIC GUJBA	-	1,340,000.00	(1,340,000.00)	
056306800100 COLLEGE OF LEGAL AND ISLAMIC STUDIES	-	1,500,000.00	(1,500,000.00)	
Total Sales	290,977,294.82	1,316,626,000.00	(1,025,648,705.18)	
Earnings				

011101000100	PUBLIC PROCUREMENT BUREAU	260,000.00	1,000,000.00	(740,000.00)	
	MINISTRY OF INFORMATION	41,000.00	1,760,000.00	(1,719,000.00)	
	YOBE TELEVISION (YTV)	680,000.00	44,150,000.00	(43,470,000.00)	
	YOBE BROADCASTING CORPORATION	7,000,000.00	4,450,000.00	2,550,000.00	
	HEAD OF SERVICE	258,010.00	1,000,000.00	(741,990.00)	
	OFFICE OF THE SECRETARY TO THE STATE GOVE	238,010.00	10,000,000.00	(10,000,000.00)	
	MINISTRY OF COMMERCE	147,619.40	1,501,000,000.00	(1,500,852,380.60)	-
	STATE HOTELS	290,000.00	1,501,000,000.00	290,000.00	
Distriction of a classic state of the state	MINISTRY OF TRANSPORT & ENERGY	230,000.00	803,040,000.00	(803,040,000.00)	
022905300100		29,366,263.14	803,040,000.00	29,366,263.14	
	MINISTRY OF WORKS	1,936,986.65	- 120,540,000.00	(118,603,013.35)	
	MINISTRY OF WATER RESOURCES	1,330,360.05	13,100,000.00	(13,100,000.00)	-
	WATER CORPORATION	19,036,745.02	327,852,000.00	(308,815,254.98)	
Samered be-b-carco-carco have-stapped	MINISTRY OF YOUTH & SOCIAL DEVELOPMENT	215,000.00	2,300,000.00		
	SPORT COUNCIL	215,000.00	1,000,000.00	(2,085,000.00) (980,000.00)	
	YOB STATE UNIVERSITY TEACHING HOSPITAL	88.50	388,961,300.00	(388,961,211.50)	
	HOSPITAL MANAGEMENT BOARD	88.50	142,328,000.00	(134,065,509.89)	
052110200100	Construction resource the statement of the				
	Total Earnings	67,514,202.82	3,362,481,300.00	(3,294,967,097.18)	
00000100100	Rent on Government Buildings MINISTRY OF FINANCE		50,000,000.00	-	
022000100100			50,000,000.00	(50,000,000.00)	<u>.</u>
	Total Rent on Building Rent on Land and Others General	-	50,000,000.00	(50,000,000.00)	
022000100100	MINISTRY OF FINANCE	800 000 000 00	1 400 000 000 00	(000,000,000,00)	i
		800,000,000.00	1,400,000,000.00	(600,000,000.00)	
	MINISTRY OF COMMERCE YOBE INVESTMENT COMPANY	1,086,550.00 87,763,473.89	-	1,086,550.00 87,763,473.89	
	YOBE INVESTMENT COMPANY YOBE GEOGRAPHICAL INFORMATION SYSTEM	87,763,473.89	- 73,750,000.00		1
026000300100	a Antoinendes Construction of the Intelligence Antoinender Antoinender Antoinender A Vielburger (F) A Materiality	-	<u> </u>	(73,750,000.00)	
	Total Rent on Land and Others	888,850,023.89	1,473,750,000.00	(584,899,976.11)	
021500100100		1 250 565 40		1 250 565 40	
	MINISTRY OF AGRICULTURE AND NATURAL RES. MINISTRY OF FINANCE	1,250,565.40 530,762,129.60	-	1,250,565.40	
	SMALL SCALE INDUSTRIES	530,762,129.60	- 150,000.00	530,762,129.60 (150,000.00)	
022205100100	Consideration No. 2014 August Section instruction and account of the section of t	-	¢		
	Total Repayments	532,012,695.00	150,000.00	531,862,695.00	1
022000100100	Investment Income MINISTRY OF FINANCE	3,762,000.00	~~~	3,762,000.00	
022000100100	~		-		
	Total Investment Income	3,762,000.00	-	3,762,000.00	
	Interest Earned	-	-	-	
014000400400			100 000 00	-	
ting it the tings forth the hereit	OFFICE OF THE STATE AUDITOR GENERAL	270,000.00	100,000.00	170,000.00	
014000200100	OFFICE OF THE AUDITOR GENERAL LOCAL GOVT	50,000.00	250,000.00	(200,000.00)	
	Sub-Total	320,000.00	350,000.00	(30,000.00)	
	Total IGR (Independent Revenue)	9,940,554,641.74	21,202,899,033.00	(11,262,344,391.26)	

3	Other Revenue Sources of the Yobe State Government:	Ref.Note	Actual	Total Budget	Variance	Remarks
	Other Deposit(Unclaim Salary)		175,988,670.08	-	175,988,670.08	
	Total Other Revenue Sources		175,988,670.08	-	175,988,670.08	
	A-Total Personnel Costs (including Salaries on CRF					
4	charges)	Ref.Note	Actual	Total Budget	Variance	
	List of MDA: Administrative Sector					
011100100100	GOVERNMENT HOUSE		325,299,234.46	340,383,000.00	15,083,765.54	
011101000100	PUBLIC PROCUREMENT BUREAU		24,304,355.48	29,196,000.00	4,891,644.52	
011200300100	HOUSE OF ASSEMBLY		293,112,379.87	310,144,000.00	17,031,620.13	
011200400100	HOUSE OF ASSEMBLY SERVICE COMMISSION		53,567,995.60	70,312,000.00	16,744,004.40	
012300100100	MINISTRY OF INFORMATION		101,096,482.42	105,767,000.00	4,670,517.58	
012300300100	YOBE TELEVISION (YTV)		114,812,626.53	115,675,000.00	862,373.47	
012300400100	YOBE BROADCASTING CORPORATION		111,073,583.14	113,437,000.00	2,363,416.86	
012301300100	PRINTING CORPORATION		26,164,555.60	30,011,000.00	3,846,444.40	
012305700100	COUNCIL FOR ARTS & CULTURE		58,202,119.88	60,437,000.00	2,234,880.12	
012500100100	HEAD OF SERVICE		310,779,260.39	312,486,000.00	1,706,739.61	
014000100100	OFFICE OF THE STATE AUDITOR GENERAL		69,898,582.64	79,432,000.00	9,533,417.36	
014000200100	AUDIT SERVICE BOARD		6,853,105.35	10,613,000.00	3,759,894.65	
014000200100	OFFICE OF THE AUDITOR GENERAL LOCAL GOVT		77,630,991.76	81,935,000.00	4,304,008.24	
014400100100	MINISTRY OF HUMANITARIAN AFFAIRS		14,482,682.62	15,599,000.00	1,116,317.38	
014700100100	CIVIL SERVICE COMMISSION		43,758,333.59	44,876,000.00	1,117,666.41	
014800100100	STATE INDEPENDENT ELECTION COMMISSION		10,885,676.30	11,823,000.00	937,323.70	
014900100100	LOCAL GOVERNMENT SERVICE COMMISSION		49,860,959.40	58,459,000.00	8,598,040.60	
014903500100	LOCAL GOVERNMENT PENSION BOARD		21,502,364.62	22,688,000.00	1,185,635.38	
016100100100	OFFICE OF THE SECRETARY TO THE STATE GOVE		1,120,848,836.34	1,122,255,000.00	1,406,163.66	
016103700100	PILGRIMS WELFARE COMMISSION		38,482,386.33	38,646,000.00	163,613.67	
016200100100	MINISTRY OF RELIGIOUS AFFAIRS		78,493,925.44	80,690,000.00	2,196,074.56	
016200100200	YOBE MOSQUE AND ISLAMIC CENTRE		54,000,000.00	54,000,000.00	-	
2000100400	Consolidated Revenue Fund Charges - Salary		109,479,870.08	140,000,000.00	30,520,129.92	
	total Administrative Sector		3,114,590,307.84	3,248,864,000.00	134,273,692.16	
	List of MDA: Economic Sector					
021500100100	MINISTRY OF AGRICULTURE AND NATURAL RES.		1,565,510,771.61	1,566,242,500.00	731,728.39	
021510200100	AGRICULTURAL DEV. PROGRAMME		158,041,892.71	180,254,000.00	22,212,107.29	
022000100100	MINISTRY OF FINANCE		534,552,126.34	551,462,000.00	16,909,873.66	
022000100300	MISCELLANEOUS EXPENCES		826,432,103.90	828,000,000.00	1,567,896.10	
022000800100	YOBE STATE INTERNAL REVENUE SERVICE		118,202,989.30	119,187,000.00	984,010.70	
022200100100	MINISTRY OF COMMERCE		122,018,905.66	137,065,000.00	15,046,094.34	
	SMALL SCALE INDUSTRIES		16,619,359.13	16,912,000.00	292,640.87	
022205200100	STATE HOTELS		21,347,989.88	22,907,000.00	1,559,010.12	
022205900100	YOBE MICRO FINANCE BANK		0.00	648,000.00	648,000.00	
022206100100	PRE-STRESS CONCRETE POLE INDUSTRY		0.00	3,879,000.00	3,879,000.00	

022700100100	MINISTRY OF WEALTH CREATION, EMPOWERMENT	2,444,301.90	30,000,000.00	27,555,698.10	
	MINISTRY OF TRANSPORT & ENERGY	93,566,170.02	100,251,000.00	6,684,829.98	
	RURAL ELECTRIFICATION BOARD	178,184,616.88	180,324,000.00	2,139,383.12	
RELEASE DO FROM THE CONSIDER OF THE RELEASE	MINISTRY OF WORKS	313,867,857.31	330,595,000.00	16,727,142.69	
	MINISTRY OF BUDGET & ECONOMIC PLANNING	87,427,581.51	95,165,000.00	7,737,418.49	
	FISCAL RESPONSIBILITY BOARD	27,455,827.99	40,630,000.00	13,174,172.01	
	MINISTRY OF WATER RESOURCES	64,665,927.09	70,495,000.00	5,829,072.91	
	WATER CORPORATION	316,111,705.46	330,765,000.00	14,653,294.54	
	RURAL WATER SUPPLY & SANITATION AGENCY	112,660,246.17	121,347,000.00	8,686,753.83	
	MINISTRY OF HOUSING AND URBAN DEVELOPMENT	136,044,673.31	138,172,000.00	2,127,326.69	
025300700100	FIRE SERVICE	162,145,282.50	170,262,000.00	8,116,717.50	
025301000100	HOUSING & PROPERTY DEV.	32,714,248.00	37,295,000.00	4,580,752.00	
026000300100	YOBE GEOGRAPHICAL INFORMATION SYSTEM	226,084,663.34	248,257,000.00	22,172,336.66	
	Total Economic Sector	5,116,099,240.01	5,320,114,500.00	204,015,259.99	
	List of MDA: Law and Justice Sector				
031801100100	JUDICIAL SERVICE COMMISSION	27,536,792.74	36,505,000.00	8,968,207.26	
031805100100	HIGH COURT	448,997,554.30	470,822,000.00	21,824,445.70	
031805200100	SHARIA COURT DIVISION	276,187,321.68	285,289,000.00	9,101,678.32	
031805300100	SHARIA COURT OF APPEAL	146,137,842.27	163,827,000.00	17,689,157.73	
032600100100	MINISTRY OF JUSTICE	243,243,479.12	244,341,000.00	1,097,520.88	
032600100200	PERORAGATIVE OF MERCY	4,913,510.39	5,317,000.00	403,489.61	
	Total Law and Justice Sector	1,147,016,500.50	1,206,101,000.00	59,084,499.50	
	Lis of MDA: Regional Sector				
1.					
	Total Regional Sector	-	-	-	
	List of MDA: Social Sector				Remarks
	MINISTRY OF YOUTH & SOCIAL DEVELOPMENT	270,399,155.81	280,540,000.00	10,140,844.19	
NOVER STREET, STREET, STREET, STREET, STREET, STREET, ST	SPORT COUNCIL	127,428,121.04	128,267,000.00	838,878.96	
202 년 신금을 202 년 신금(신 202 등 202 년	YOBE STATE DESERT STAR	87,840,000.00	93,111,000.00	5,271,000.00	
	MINISTRY OF WOMEN AFFAIRS	82,523,554.66	83,419,000.00	895,445.34	
	MINISTRY OF EDUCATION	114,901,963.39	132,189,000.00	17,287,036.61	
Destruction and the oktore by Decompositions of	STATE UNIVERSAL BASIC EDUCATION BOARD	932,892,183.25	967,254,000.00	34,361,816.75	
	LIBRARY BOARD	78,863,728.23	84,535,000.00	5,671,271.77	
	AGENCY FOR MASS EDUCATION	274,803,780.80	286,606,000.00	11,802,219.20	
	ARABIC AND ISLAMIC BOARD	29,496,878.23	30,450,000.00	953,121.77	
Goode Simple Goode IS SI GOOMERSON SI	TEACHING SERVICE BOARD	2,729,875,834.99	2,827,317,000.00	97,441,165.01	
	SCIENCE & TECHNICAL EDUCATION BOARD	1,144,464,527.86	1,173,604,500.00	29,139,972.14	
	SCHOLARSHIP BOARD	27,346,832.81	33,967,000.00	6,620,167.19	
	MINISTRY OF HEALTH	834,736,472.47	930,000,000.00	95,263,527.53	
	PRIMARY HEALTH CARE MANAGEMENT BOARD	614,741,110.76	657,639,000.00	42,897,889.24	
	YOB STATE UNIVERSITY TEACHING HOSPITAL	1,151,110,367.80	1,172,690,000.00	21,579,632.20	
052110200100	HOSPITAL MANAGEMENT BOARD	4,231,916,875.94	4,233,377,000.00	1,460,124.06	

г	Total Personnel Cost	29,714,222,619.83	30,745,318,000.00	1,031,095,380.17	
S	Sub Total	20,336,516,571.48	20,970,238,500.00	633,721,928.52	
056306800100	COLLEGE OF LEGAL AND ISLAMIC STUDIES	585,829,431.31	600,394,000.00	14,564,568.69	
056306700100	COLLEGE OF AGRIC GUJBA	480,234,935.07	500,384,000.00	20,149,064.93	
056306600100	CABS POTISKUM	744,749,799.97	760,621,000.00	15,871,200.03	
056306500100	COLLEGE OF EDUCATION GASHUA	1,122,082,116.33	1,160,871,000.00	38,788,883.67	
056302100100	YOBE STATE UNIVERSITY	2,390,688,079.49	2,450,022,000.00	59,333,920.51	
056301800100	STATE POLYTECHNIC GEIDAM	438,338,235.93	450,358,000.00	12,019,764.07	
056300100100	MINISTRY OF HIGHER EDUCATION	21,550,002.47	22,741,000.00	1,190,997.53	
055100200100	EMIRATE COUNCIL	222,435,149.52	233,557,000.00	11,121,850.48	
055100100100	MINISTRY FOR LOCAL GOVERNMENT	52,698,208.21	63,396,000.00	10,697,791.79	
053505600100	NEAZADP	60,720,188.00	65,347,000.00	4,626,812.00	
053501600100	ENVIRONMENT PROTECTION AGENCY	415,287,849.72	440,756,000.00	25,468,150.28	
053500100100	MINISTRY OF ENVIRONMENT	637,697,030.66	637,952,000.00	254,969.34	
052110600100	SCHOOL OF HEALTH TECHNOLOGY NGURU	152,897,101.65	180,158,000.00	27,260,898.35	
052110400100	SCHOOL OF NURSING DAMATURU	277,967,055.11	288,716,000.00	10,748,944.89	

Ę	Contributory Pension	Ref.Note	Actual	Total Budget	Variance	
	List of MDA: Administrative Sector					
	Economic Sector- Ministry of Finance		0.00	-	-	
	Total		0.00	0.00	-	

6	Overhead Costs	Ref.Note	Actual	Total Budget	Variance	
	List of MDA: Administrative Sector					
011100100100	GOVERNMENT HOUSE		4,305,117,461.16	4,327,000,000.00	21,882,538.84	
011100100200	OFFICE OF THE DEPUTY GOVERNOR		574,757,000.00	622,000,000.00	47,243,000.00	
011100300100	SPECIAL ADVISER ON BUDGET		3,000,000.00	3,000,000.00	-	
011100300200	SPECIAL ADVISER ON EDUCATION		-	3,000,000.00	3,000,000.00	
011100300300	SPECIAL ADVISER ON FINANCE		3,000,000.00	3,000,000.00	-	
011100300400	SPECIAL ADVISER ON JUSTICE		3,000,000.00	3,000,000.00	-	
011100300500	SPECIAL ADVISER ON LOCAL GOVERNMENT		3,000,000.00	3,000,000.00	-	
011100300600	SPECIAL ADVISER ON HOUSING		3,000,000.00	3,000,000.00	-	
011100300700	SPECIAL ADVISER ON POLITICAL		2,998,698.46	3,000,000.00	1,301.54	
011100300800	SPECIAL ADVISER ON SECURITY		2,999,999.75	3,000,000.00	0.25	
011100300900	SPECIAL ADVISER ON WORKS		3,000,000.00	3,000,000.00	-	
011100301000	SPECIAL ADVISER ON HEALTH		3,000,000.00	3,000,000.00	-	
011100301100	SPECIAL ADVISER ON AGRICULTURE		3,000,000.00	3,000,000.00	-	
011100301200	SPECIAL ADVISER ON RELIGIOUSE AFFAIRS		2,999,580.00	3,000,000.00	420.00	
011100301300	SPECIAL ADVISER ON COMMERCE		2,999,927.00	3,000,000.00	73.00	
011100301400	SPECIAL ADVISER ON WATER RESOURCES		3,000,000.00	3,000,000.00	Ξ	
011100301500	SPECIAL ADVISER ON TRANSPORT AND ENERGY		3,000,000.00	3,000,000.00	-	
011100301600	SPECIAL ADVISER ON HUMANITARIAN		3,000,000.00	3,000,000.00	-	

011100301700 SPECIAL ADVISER		3,000,000.00	3,000,000.00	-	
011100301800 SPECIAL ADVISER	Reserverses 1. Augusteric Decempon Schwarzagerses Schwarz	2,999,785.97	3,000,000.00	214.03	
011100301900 SPECIAL ADVISER		3,000,000.00	3,000,000.00	-	
011100302000 SPECIAL ADVISER		3,000,000.00	3,000,000.00	-	
011100302100 SPECIAL ADVISER	in in a second sec	3,000,000.00	3,000,000.00	-	
011100302200 SPECIAL ADVISER		3,000,000.00	3,000,000.00	-	
011100302300 SPECIAL ADVISER		2,746,191.59	3,000,000.00	253,808.41	
011100302400 SPECIAL ADVISER		2,747,833.25	3,000,000.00	252,166.75	
011100302500 SPECIAL ADVISER		2,746,724.59	3,000,000.00	253,275.41	
011100302600 SPECIAL ADVISER	ON INTER - GOVERNMENT AFF	2,749,617.32	3,000,000.00	250,382.68	
011100302700 SPECIAL ADVISER	ON INVESTMENT	2,749,829.25	3,000,000.00	250,170.75	
011200300100 HOUSE OF ASSEM	BLY	1,242,311,312.20	1,493,000,000.00	250,688,687.80	
011200400100 HOUSE OF ASSEM	BLY SERVICE COMMISSION	14,576,539.00	55,200,000.00	40,623,461.00	
012300100100 MINISTRY OF INFO	DRMATION	81,985,000.00	117,900,000.00	35,915,000.00	
012500100100 HEAD OF SERVICE		1,920,073,483.38	1,934,000,000.00	13,926,516.62	
014000100100 OFFICE OF THE ST	ATE AUDITOR GENERAL	152,650,279.26	238,000,000.00	85,349,720.74	
014000200100 OFFICE OF THE AU	IDITOR GENERAL LOCAL GOVT	5,670,596.22	14,263,000.00	8,592,403.78	
014400100100 MINISTRY OF HUN	IANITARIAN AFFAIRS	56,963,016.00	170,053,000.00	113,089,984.00	
014700100100 CIVIL SERVICE COI	MMISSION	22,027,173.50	30,750,000.00	8,722,826.50	
014800100100 STATE INDEPENDE	ENT ELECTION COMMISSION	7,807,801.75	42,750,000.00	34,942,198.25	
014900100100 LOCAL GOVERNM	ENT SERVICE COMMISSION	14,159,694.72	24,150,000.00	9,990,305.28	
016100100100 OFFICE OF THE SE	CRETARY TO THE STATE GOVE	4,358,154,474.50	4,435,000,000.00	76,845,525.50	
016100200100 UNICEF COORDIN	ATOR	300,000.00	310,000.00	10,000.00	
016100300100 LANDSCAPE UNIT		150,000.00	155,000.00	5,000.00	
016100400100 NATIONAL VOLUN	ITEER SERVICE	60,000.00	70,000.00	10,000.00	
016100500100 MAINTENANCE U	NIT	150,000.00	155,000.00	5,000.00	
016100600100 LAISION OFFICE LA	AGOS	1,200,000.00	4,800,000.00	3,600,000.00	
016100700100 LAISION OFFICE K	ADUNA	1,200,000.00	6,612,000.00	5,412,000.00	
016100800100 LIAISON OFFICE A	BUJA	61,800,000.00	63,600,000.00	1,800,000.00	
016100900100 LAISION OFFICE M	AIDUGURI	600,000.00	2,400,000.00	1,800,000.00	
016200100100 MINISTRY OF RELI	GIOUS AFFAIRS	66,563,462.05	156,900,000.00	90,336,537.95	
Total Administrati	ve Sector	12,965,015,480.92	13,820,068,000.00	855,052,519.08	
List of MDA: Econ	omic Sector				
021500100100 MINISTRY OF AGR		553,303,308.51	651,000,000.00	97,696,691.49	
022000100100 MINISTRY OF FINA	NCE	243,408,743.83	285,572,000.00	42,163,256.17	
022000100300 MISCELLANEOUS	SEPTERATION OF A CONTRACT OF A CONT	3,261,698,975.79	3,539,000,000.00	277,301,024.21	
022000200100 DEBT MANAGEM		150,063.59	300,000.00	149,936.41	
022000700100 ACCOUNTANT GE		13,800,000.00	24,820,000.00	11,020,000.00	
022000700200 PROJECT FINANCI		161,986.00	300,000.00	138,014.00	
022000700400 EFFICIENCY UNIT	proven annound Additional Additional and a forset attain		300,000.00	300,000.00	
022200100100 MINISTRY OF CON	AMERCE	76,238,047.69	112,600,000.00	36,361,952.31	
022700100100 MINISTRY OF WEA		99,960,907.77	102,000,000.00	2,039,092.23	

056300100300	Total Social Sector	3,027,950,020.73	3,936,326,000.00	908,375,979.27	
	REMEDIAL PROGRAMME	223,103.70			
00000100100		225,489.70	1,200,000.00	974,510.30	
056300100100	MINISTRY OF HIGHER EDUCATION	45,192,796.14	111,926,000.00		
	MINISTRY FOR LOCAL GOVERNMENT	5,999,377.75	12,000,000.00	6,000,622.25	
053500100100	MINISTRY OF ENVIRONMENT	79,832,714.52	180,900,000.00	101,067,285.48	
	FAMILY SUPPORT MCHC	750,000.00	1,500,000.00	750,000.00	
052100100300		300,000.00	600,000.00	300,000.00	
	EPIDEMOLOGICAL UNIT EPI	300,000.00	600,000.00	300,000.00	
	MINISTRY OF HEALTH	248,435,421.78	336,000,000.00	87,564,578.22	
and a second the second second second second	EDUCATION RESOURCE CENTRE	744,634.80	10,800,000.00	10,055,365.20	
	ZONAL INSPECTORATE	450,000.00	900,000.00	450,000.00	
	FRENCH AND KANURI CENTRE	149,999.56	1,500,000.00	1,350,000.44	
	MINISTRY OF EDUCATION	2,508,008,661.05	3,065,500,000.00	557,491,338.95	
051400100100	MINISTRY OF WOMEN AFFAIRS	45,899,458.43	90,500,000.00	44,600,541.57	
051305200100	NYSC FIKA	150,000.00	1,000,000.00	850,000.00	
	MINISTRY OF YOUTH & SOCIAL DEVELOPMENT	91,511,467.00	121,400,000.00	29,888,533.00	
	List of MDA: Sector Sector	1			
	Total Regional Sector	-	-	-	
	MIN. OF INTERGRATED& COMM. RURAL DEV.			-	
	Lis of MDA: Regional Sector			, ,	
	Total Law and Justice Sector	56,675,350.00	183,388,000.00	126,712,650.00	
the second second second second second second	PERORAGATIVE OF MERCY	8,700,000.00	36,300,000.00	27,600,000.00	
	MINISTRY OF JUSTICE	43,655,350.00	76,488,000.00	32,832,650.00	
	REVENUE COURT	120,000.00	10,000,000.00	9,880,000.00	
031805400400	SANITATION COURT	900,000.00	10,000,000.00	9,100,000.00	
	RENT TRIBUNAL	600,000.00	10,000,000.00	9,400,000.00	
	JUDICIAL SERVICE COMMISSION	2,700,000.00	40,600,000.00	37,900,000.00	
	List of MDA: Law and Justice Sector				
ANTAL STREET & PLANT, THE STREET, AND SHE AND STREET, THE	Total Economic Sector	4,454,368,824.18	5,261,465,000.00	807,096,175.82	
	MINISTRY OF HOUSING AND URBAN DEVELOPMENT	29,022,210.75	40,000,000.00	10,977,789.25	
	MINISTRY OF WATER RESOURCES	9,378,000.00	28,000,000.00	18,622,000.00	
	YOBE STATE BUREAU OF STATISTICS		24,000,000.00	24,000,000.00	
1991-2001 FO 11 961-2460 11 128 11 961	STATE DEVELOPMENT PLAN	-	30,000,000.00	30,000,000.00	
	NEW PARTNERSHIP FOR AFRICAN DEVELOPMENT	6,000,000.00	7,500,000.00	1,500,000.00	
Additional and a discrete and a determined on the	DONOR CORDINATION UNIT	-	6,000,000.00	6,000,000.00	
	STATISTIC DEPT.	750,000.00	1,800,000.00	1,050,000.00	
	BUDGET MONITORING & INSPECTION	900,000.00	2,400,000.00	1,500,000.00	
	MINISTRY OF BUDGET & ECONOMIC PLANNING	92,942,488.75	197,500,000.00	104,557,511.25	
	MINISTRY OF TRANSPORT & ENERGY MINISTRY OF WORKS	60,650,630.00 6,003,461.50	179,200,000.00 29,173,000.00	118,549,370.00 23,169,538.50	

	Consolidated Revenue Fund Charges (Incl. Pension and					
77	Gratuity)	Ref.Note	Actual	Total Budget	Variance	Remarks
21030101	Gratuity		696,612,514.63	723,000,000.00	26,387,485.37	
21030102	Pension		3,742,190,424.17	3,745,000,000.00	2,809,575.83	
21030103	Death Benefits		228,231,704.58	270,000,000.00	41,768,295.42	
22040103	Grants To Local Governments - Current			42,000,000.00	42,000,000.00	
	Total Consolidated Revenue Fund Charges		4,667,034,643.38	4,780,000,000.00	112,965,356.62	
8	Subventions to Parastatals (According to Sectors-List)		Actual	Total Budget	Variance	Remarks
	List of MDA: Administrative Sector					
011100500100	SUSTAINABLE DEVELOPMENT GOALS (SDG)		30,128,376.08	96,880,000.00	66,751,623.92	
011101000100	PUBLIC PROCUREMENT BUREAU		16,127,000.00	68,000,000.00	51,873,000.00	
012300300100	YOBE TELEVISION (YTV)		4,500,000.00	20,297,000.00	15,797,000.00	
012300400100	YOBE BROADCASTING CORPORATION		1,350,000.00	30,000,000.00	28,650,000.00	
012301300100	PRINTING CORPORATION		1,050,000.00	7,125,000.00	6,075,000.00	
012305700100	COUNCIL FOR ARTS & CULTURE		1,125,000.00	11,703,000.00	10,578,000.00	
014000200100	AUDIT SERVICE BOARD		6,000,000.00	54,531,000.00	48,531,000.00	
014400800100	STATE EMERGENCY RELIEF AGENCY		1,481,596,256.28	1,510,000,000.00	28,403,743.72	
014903500100	LOCAL GOVERNMENT PENSION BOARD		450,000.00	6,000,000.00	5,550,000.00	
016101000100	YOBE STATE AIDS CONTROL AGENCY (YOSACA)		300,000.00	21,445,000.00	21,145,000.00	
016103700100	PILGRIMS WELFARE COMMISSION		491,332,266.25	527,500,000.00	36,167,733.75	
016200100200	YOBE MOSQUE AND ISLAMIC CENTRE		300,000.00	6,000,000.00	5,700,000.00	
	Total Administrative Sector		2,034,258,898.61	2,359,481,000.00	325,222,101.39	
	List of MDA: Economic Sector					
021500100200	MODERN ABATTOIR		150,000.00	13,485,000.00	13,335,000.00	
021500100300	PILOT LIVESTOCK		6,000,000.00	22,250,000.00	16,250,000.00	
021510200100	AGRICULTURAL DEV. PROGRAMME		6,000,000.00	27,500,000.00	21,500,000.00	
021511000100	FERTILIZER BLENDING PLANT		1,050,000.00	11,975,000.00	10,925,000.00	
022000800100	YOBE STATE INTERNAL REVENUE SERVICE		145,388,798.43	252,706,000.00	107,317,201.57	
022205100100	SMALL SCALE INDUSTRIES		1,050,000.00	9,675,000.00	8,625,000.00	
022205900100	YOBE MICRO FINANCE BANK		50,000,000.00	100,000,000.00	50,000,000.00	
022206100100	PRE-STRESS CONCRETE POLE INDUSTRY		-	10,000,000.00	10,000,000.00	
022800700100	YOBE STATE INFORMATION TECHNOLOGY DEV. AG		-	100,000,000.00	100,000,000.00	
022900300100	RURAL ELECTRIFICATION BOARD		828,733,000.00	864,150,000.00	35,417,000.00	
022905500100	ROAD TRAFFIC MANAGEMENT AGENCY		68,275,116.00	76,500,000.00	8,224,884.00	
022905600100	CARGO AIRPORT AGENCY		6,000,000.00	12,000,000.00	6,000,000.00	
023400400100	ROAD MAINTENANCE AGENCY		3,000,000.00	8,000,000.00	5,000,000.00	
023505700100	AFFORESTATION PROJECT		600,000.00	6,200,000.00	5,600,000.00	
025000100100	FISCAL RESPONSIBILITY BOARD		38,312,335.00	111,040,000.00	72,727,665.00	
025210200100	WATER CORPORATION		211,431,170.38	212,166,000.00	734,829.62	
025210300100	RURAL WATER SUPPLY & SANITATION AGENCY		10,250,000.00	42,000,000.00	31,750,000.00	
025300700100	FIRE SERVICE		15,400,000.00	41,650,000.00	26,250,000.00	

025301000100	HOUSING & PROPERTY DEV.	3,316,000.00	15,600,000.00	12,284,000.00	
026000300100	YOBE GEOGRAPHICAL INFORMATION SYSTEM	82,396,090.00	130,925,000.00	48,528,910.00	
	Total Economic Sector	1,477,352,509.81	2,067,822,000.00	590,469,490.19	
	List of MDA: Law and Justice Sector				
031805100100	HIGH COURT	72,000,000.00	145,000,000.00	73,000,000.00	
031805200100	SHARIA COURT DIVISION	2,700,000.00	6,000,000.00	3,300,000.00	
031805300100	SHARIA COURT OF APPEAL	49,000,000.00	200,000,000.00	151,000,000.00	
032605100200	ADMINSTRATIVE OF JUSTICE COMMITTEE	20,000,000.00	80,000,000.00	60,000,000.00	
	Total Law and Justice Sector	143,700,000.00	431,000,000.00	287,300,000.00	
	List of MDA: Sector Sector				
051300100200	SPORT COUNCIL	31,050,000.00	43,000,000.00	11,950,000.00	
051300100300	YOBE STATE DESERT STAR	85,700,000.00	90,400,000.00	4,700,000.00	
051700300100	STATE UNIVERSAL BASIC EDUCATION BOARD	58,682,000.00	172,000,000.00	113,318,000.00	
051700800100	LIBRARY BOARD	1,500,000.00	6,900,000.00	5,400,000.00	
051701000100	AGENCY FOR MASS EDUCATION	1,200,000.00	24,400,000.00	23,200,000.00	
051703100100	ARABIC AND ISLAMIC BOARD	182,987,563.89	259,000,000.00	76,012,436.11	
051705400100	TEACHING SERVICE BOARD	136,940,709.76	249,600,000.00	112,659,290.24	
051705500100	SCIENCE & TECHNICAL EDUCATION BOARD	142,768,086.00	215,800,000.00	73,031,914.00	
051705600100	SCHOLARSHIP BOARD	371,082,890.00	474,000,000.00	102,917,110.00	
052100200100	CONTRIBUTORY HEALTHCARE MANAGEMENT AGENCY	12,000,000.00	12,000,000.00	-	
052100300100	PRIMARY HEALTH CARE MANAGEMENT BOARD	36,862,500.00	128,200,000.00	91,337,500.00	
052102600100	YOB STATE UNIVERSITY TEACHING HOSPITAL	72,000,088.50	173,000,000.00	100,999,911.50	
052110200100	HOSPITAL MANAGEMENT BOARD	249,448,431.59	368,440,000.00	118,991,568.41	
052110400100	SCHOOL OF NURSING DAMATURU	53,952,500.00	58,000,000.00	4,047,500.00	
052110600100	SCHOOL OF HEALTH TECHNOLOGY NGURU	32,606,000.00	46,540,000.00	13,934,000.00	
052111300100	DRUGS AND MEDICAL CONSUMABLES MGT AGENCY	12,000,000.00	20,000,000.00	8,000,000.00	
053501600100	ENVIRONMENT PROTECTION AGENCY	65,350,000.00	97,450,000.00	32,100,000.00	
053505600100	NEAZADP	1,200,000.00	18,240,000.00	17,040,000.00	
056301800100	STATE POLYTECHNIC GEIDAM	49,071,480.00	60,000,000.00	10,928,520.00	
056302100100	YOBE STATE UNIVERSITY	156,500,000.00	205,000,000.00	48,500,000.00	
056306500100	COLLEGE OF EDUCATION GASHUA	1,500,000.00	23,550,000.00	22,050,000.00	
056306600100	CABS POTISKUM	23,458,200.61	44,000,000.00	20,541,799.39	
056306700100	COLLEGE OF AGRIC GUJBA	14,184,760.00	25,755,000.00	11,570,240.00	
056306800100	COLLEGE OF LEGAL AND ISLAMIC STUDIES	1,500,000.00	23,500,000.00	22,000,000.00	
	Total Social Sector	1,793,545,210.35	2,838,775,000.00	1,045,229,789.65	
	Total Subventions to Parastatals	5,448,856,618.77	7,697,078,000.00	2,248,221,381.23	

#### CAPITAL DEVELOPMENT FUND

9 Trar	nsfer to Consolidated Revenue Fund:	Ref.Note	Actual	Total Budget	Variance	Remarks
Tran	nsfer to Consolidated Revenue Fund		18,762,008,330.24	(14,305,867,627.00)	(33,067,875,957.24)	
тот/	AL		18,762,008,330.24	(14,305,867,627.00)	(33,067,875,957.24)	

10	Aids and Grants	Actual	Total Budget	Variance	Remarks
13020101	Domestic Grants	0.00	3,800,000,000.00	3,800,000,000.00	
13020201	Foreign Grants - (SFTAS)	4,565,985,000.00	5,700,000,000.00	1,134,015,000.00	
	TOTAL	4,565,985,000.00	9,500,000,000.00	4,934,015,000.00	

						Include Parastatals
						Capital Exp in Note
11	A - Details of Total Capital Expenditures (According to Se	ectors)				11.B
	List of MDA: Administrative Sector	Ref.Note	Actual	Total Budget	Variance	Remarks
011100500100	SUSTAINABLE DEVELOPMENT GOALS (SDG)					
32010109	Rehabilitation/Repairs of School Building		0.00	50,000,000.00	50,000,000.00	
32010904	Laboratory/Medical Equipment		0.00	20,000,000.00	20,000,000.00	
	Sub total		-	70,000,000.00	70,000,000.00	
011200300100	HOUSE OF ASSEMBLY					
32010101	Construction/Provision of Office Building		0.00	50,000,000.00	50,000,000.00	
32010107	Rehabilitation/Repairs of Office Building		0.00	80,000,000.00	80,000,000.00	
32010207	Electricity Transmission Network		0.00	2,000,000.00	2,000,000.00	
32010214	Boreholes and other Water Facilities		0.00	4,000,000.00	4,000,000.00	
32010312	Purchase of Fire fighting Equipments		0.00	2,000,000.00	2,000,000.00	
32010319	Library Books/Equipment		0.00	3,000,000.00	3,000,000.00	
32010405	Purchase of Motor Vehicle		4,617,119.00	70,000,000.00	65,382,881.00	
32010501	Purchase of Computers		0.00	3,000,000.00	3,000,000.00	
32010601	Chairs		0.00	50,000,000.00	50,000,000.00	
32010602	Tables		0.00	40,000,000.00	40,000,000.00	
32010904	Laboratory/Medical Equipment		0.00	2,000,000.00	2,000,000.00	
	Sub total		4,617,119.00	306,000,000.00	301,382,881.00	
012300100100	MINISTRY OF INFORMATION					
32010107	Rehabilitation/Repairs of Office Building		0.00	5,000,000.00	5,000,000.00	
32010199	Construction/Provision of Other Buildings		0.00	80,000,000.00	80,000,000.00	
32010306	Purchase of Broadcast & Communication Equipments		23,000,000.00	80,000,000.00	57,000,000.00	
32030109	Research and Development		0.00	10,000,000.00	10,000,000.00	
	Sub total		23,000,000.00	175,000,000.00	152,000,000.00	
012300300100	YOBE TELEVISION (YTV)					
32010107	Rehabilitation/Repairs of Office Building		0.00	35,000,000.00	35,000,000.00	
32010306	Purchase of Broadcast & Communication Equipments		0.00	7,000,000.00	7,000,000.00	
32010501	Purchase of Computers		0.00	4,000,000.00	4,000,000.00	
32010601	Chairs		0.00	8,000,000.00	8,000,000.00	
32010602	Tables		0.00	5,000,000.00	5,000,000.00	
32010604	Television Sets		0.00	5,000,000.00	5,000,000.00	
	Sub total		-	64,000,000.00	64,000,000.00	
012300400100	YOBE BROADCASTING CORPORATION					

32010129 Tree Planting/Landscaping	0.00	5,000,000.00	5,000,000.00	
32010199 Construction/Provision of Other Buildings	0.00	13,000,000.00	13,000,000.00	
32010312 Purchase of Fire fighting Equipments	5,000,000.00	5,000,000.00		
32010322 Spare Parts and Tools	0.00	5,000,000.00	5,000,000.00	
Sub total	5,000,000.00	28,000,000.00	23,000,000.00	
D12301300100 PRINTING CORPORATION				
32010107 Rehabilitation/Repairs of Office Building	0.00	10,000,000.00	10,000,000.00	
32010206 Purchase of Security Equipments	0.00	5,000,000.00	5,000,000.00	
32010302 Purcahse of Industrial Equipment	0.00	5,000,000.00	5,000,000.00	
32010312 Purchase of Fire fighting Equipments	0.00	500,000.00	500,000.00	
Sub total	-	20,500,000.00	20,500,000.00	
12500100100 OFFICE OF THE HEAD OF SERVICE				
32010101 Construction/Provision of Office Building	38,003,727.42	400,000,000.00	361,996,272.58	
32010107 Rehabilitation/Repairs of Office Building	104,081,361.10	400,000,000.00	295,918,638.90	
32010501 Purchase of Computers	0.00	10,000,000.00	10,000,000.00	
32010601 Chairs	100,278,254.72	140,000,000.00	39,721,745.28	
32010602 Tables	0.00	30,000,000.00	30,000,000.00	
Sub total	242,363,343.24	980,000,000.00	737,636,656.76	
14000100100 OFFICE OF THE STATE AUDITOR GENERAL				
32010107 Rehabilitation/Repairs of Office Building	43,000,000.00	43,000,000.00	-	
32010206 Purchase of Security Equipments	0.00	10,000,000.00	10,000,000.00	
32010312 Purchase of Fire fighting Equipments	0.00	1,000,000.00	1,000,000.00	
32030109 Research and Development	30,000,000.00	30,000,000.00	-	
Sub total	73,000,000.00	84,000,000.00	11,000,000.00	
014000200100 AUDIT SERVICE BOARD				
32010116 Construction of Car Porch/Shed	-	8,000,000.00	8,000,000.00	
32010129 Tree Planting/Landscaping	-	500,000.00	500,000.00	
32010206 Purchase of Security Equipments	-	5,000,000.00	5,000,000.00	
32010312 Purchase of Fire fighting Equipments	-	500,000.00	500,000.00	
32010501 Purchase of Computers	-	6,000,000.00	6,000,000.00	
32010502 Purchase of Printers		3,000,000.00	3,000,000.00	
32010503 Purchase of Scanners	-	1,000,000.00	1,000,000.00	
32010505 Purchase of Photocopying Machines	-	1,500,000.00	1,500,000.00	
32010601 Chairs	-	2,000,000.00	2,000,000.00	
32010603 Safes/File Cabinets/CupBoards	-	8,000,000.00	8,000,000.00	
32010604 Television Sets	-	5,000,000.00	5,000,000.00	
32010608 Shelves	-	5,000,000.00	5,000,000.00	
32010610 Refrigerators	-	5,000,000.00	5,000,000.00	
32010612 Rugs and Carpets	-	2,000,000.00	2,000,000.00	
32030109 Research and Development	-	5,000,000.00	5,000,000.00	
Sub total		57,500,000.00	57,500,000.00	
014000200100 LOCAL GOVERNMENT AUDIT			and the second s	

32010107	Rehabilitation/Repairs of Office Building	3,200,000.00	11,000,000.00	7,800,000.00	
	Sub total	3,200,000.00	11,000,000.00	7,800,000.00	
014400100100	MINISTRY OF HUMANITARIAN AFFAIRS				
32010104	Other Storage Facilities	0.00	9,357,500.00	9,357,500.00	
32010501	Purchase of Computers	0.00	6,000,000.00	6,000,000.00	
32010603	Safes/File Cabinets/CupBoards	0.00	3,000,000.00	3,000,000.00	
32030109	Research and Development	0.00	9,000,000.00	9,000,000.00	
32030122	Grant to Communities/Private Institutions/Vulnerables	0.00	218,946,500.00	218,946,500.00	
	Sub total	-	246,304,000.00	246,304,000.00	
014700100100	CIVIL SERVICE COMMISSION				
32010107	Rehabilitation/Repairs of Office Building	0.00	7,000,000.00	7,000,000.00	
32010305	Purchase of Power Generating Set	0.00	5,500,000.00	5,500,000.00	
32010501	Purchase of Computers	0.00	2,500,000.00	2,500,000.00	
32010602	Tables	0.00	2,000,000.00	2,000,000.00	
	Sub total	-	17,000,000.00	17,000,000.00	
014800100100	STATE INDEPENDENT ELECTION COMMISSION				
32010501	Purchase of Computers	0.00	5,000,000.00	5,000,000.00	
32030109	Research and Development	0.00	2,000,000.00	2,000,000.00	
	Sub total	-	7,000,000.00	7,000,000.00	
014700200100	LOCAL GOVERNMENT SERVICE COMMISSION				
32010107	Rehabilitation/Repairs of Office Building	0.00	5,000,000.00	5,000,000.00	
32010405	Purchase of Motor Vehicle	0.00	500,000.00	500,000.00	
32010501	Purchase of Computers	0.00	3,000,000.00	3,000,000.00	
32010505	Purchase of Photocopying Machines	0.00	500,000.00	500,000.00	
32010601	Chairs	0.00	3,000,000.00	3,000,000.00	
	Sub total	-	12,000,000.00	12,000,000.00	
14903500100	LOCAL GOVERNMENT PENSION BOARD				
32010101	Construction/Provision of Office Building	-	10,000,000.00	10,000,000.00	
32010501	Purchase of Computers	5,905,000.00	7,000,000.00	1,095,000.00	
32010601	Chairs	-	2,000,000.00	2,000,000.00	
32010602	Tables	-	2,000,000.00	2,000,000.00	
	Sub total	5,905,000.00	21,000,000.00	15,095,000.00	
016100100100	OFFICE OF THE SECRETARY TO THE STATE GOVERNMENT				
	Another the second seco	250 220 670 24	590,000,000.00	220 671 221 70	
12.30-01 12 1887 12 1887 13 19-04	Construction/Provision of Residential Buildings Rehabilitation/Repairs of Residential Building	259,328,678.24 120,000,000.00	121,000,000.00	330,671,321.76 1,000,000.00	
	Tree Planting/Landscaping	120,000,000.00	15,572,000.00	1,473,975.00	
	Purchase of Power Generating Set	14,098,025.00			
			5,000,000.00	5,000,000.00	
	Purchase of Motor Vehicle	2,903,822,094.80	2,905,000,000.00	1,177,905.20	
	Purchase of Computers	0.00	10,000,000.00	10,000,000.00	
32010601	Unairs	0.00	10,000,000.00	10,000,000.00	

32010602	Tables		0.00	2,000,000.00	2,000,000.00	
	Counterpart Fund		10,000,000.00	50,000,000.00	40,000,000.00	
	Grant to Communities/Private Institutions/Vulnerables		348,650,723.00	523,428,000.00	174,777,277.00	
52000122	Sub total		3,655,899,521.04	4,232,000,000.00	576,100,478.96	
016101000100	YOBE STATE AIDS CONTROL AGENCY (YOSACA)			.,,,		
	Counterpart Fund	II		5,000,000.00	5,000,000.00	
	Sub total		0.00	5,000,000.00	5,000,000.00	
016103700100	PILGRIMS WELFARE COMMISSION			, , , , , , , , , , , , , , , , , , , ,		
32010101	Construction/Provision of Office Building		0.00	100,000,000.00	100,000,000.00	
32010119	Wall Fencing		0.00	9,000,000.00	9,000,000.00	
	Tree Planting/Landscaping		0.00	5,000,000.00	5,000,000.00	
	Purchase of Motor Vehicle		0.00	7,478,000.00	7,478,000.00	
32010501	Purchase of Computers		0.00	3,522,000.00	3,522,000.00	
	Sub total		-	125,000,000.00	125,000,000.00	
016200100100	MINISTRY OF RELIGIOUS AFFAIRS					
32010107	Rehabilitation/Repairs of Office Building		0.00	14,405,571.00	14,405,571.00	
32010117	Construction of Mosque		9,375,000.00	100,000,000.00	90,625,000.00	
32030109	Research and Development		16,107,500.00	18,594,429.00	2,486,929.00	
	Sub total		25,482,500.00	133,000,000.00	107,517,500.00	
				and according on according that according to the		
	Total Administration Sector		4,038,467,483.28	6,594,304,000.00	2,555,836,516.72	
	Total Administration Sector		4,038,467,483.28	6,594,304,000.00	2,555,836,516.72	
	Total Administration Sector List of MDA: Economic Sector	Ref.Note	4,038,467,483.28 Actual	6,594,304,000.00 Total Budget	2,555,836,516.72 Variance	Remarks
021500100100		Ref.Note		Total Budget		Remarks
32010101	List of MDA: Economic Sector MINISTRY OF AGRICULTURE Construction/Provision of Office Building	Ref.Note		Total Budget 50,000,000.00	Variance 19,711,840.33	Remarks
32010101 32010102	List of MDA: Economic Sector MINISTRY OF AGRICULTURE Construction/Provision of Office Building Construction/Provision of Residential Buildings	Ref.Note	Actual	Total Budget	Variance	Remarks
32010101 32010102 32010103	List of MDA: Economic Sector MINISTRY OF AGRICULTURE Construction/Provision of Office Building Construction/Provision of Residential Buildings Other Storage Facilities	Ref.Note	Actual 30,288,159.67 151,462,174.32 0.00	Total Budget 50,000,000.00	Variance 19,711,840.33	Remarks
32010101 32010102 32010103 32010105	List of MDA: Economic Sector MINISTRY OF AGRICULTURE Construction/Provision of Office Building Construction/Provision of Residential Buildings Other Storage Facilities Construction/Provision of School Building	Ref.Note	Actual 30,288,159.67 151,462,174.32	Total Budget           50,000,000.00           500,000,000.00           5,000,000.00           5,000,000.00           90,611,000.00	Variance 19,711,840.33 348,537,825.68	Remarks
32010101 32010102 32010103 32010105 32010106	List of MDA: Economic Sector MINISTRY OF AGRICULTURE Construction/Provision of Office Building Construction/Provision of Residential Buildings Other Storage Facilities Construction/Provision of School Building Construction/Provision of Hospitals/Health Centres	Ref.Note	Actual 30,288,159.67 151,462,174.32 0.00	Total Budget 50,000,000.00 500,000,000.00 5,000,000.00	Variance 19,711,840.33 348,537,825.68 5,000,000.00	Remarks
32010101 32010102 32010103 32010105 32010106	List of MDA: Economic Sector MINISTRY OF AGRICULTURE Construction/Provision of Office Building Construction/Provision of Residential Buildings Other Storage Facilities Construction/Provision of School Building	Ref.Note	Actual 30,288,159.67 151,462,174.32 0.00 57,632,001.66 70,691,020.78 0.00	Total Budget           50,000,000.00           500,000,000.00           5,000,000.00           5,000,000.00           90,611,000.00	Variance 19,711,840.33 348,537,825.68 5,000,000.00 32,978,998.34 29,984,979.22 20,000,000.00	Remarks
32010101 32010102 32010103 32010105 32010106 32010117 32010119	List of MDA: Economic Sector MINISTRY OF AGRICULTURE Construction/Provision of Office Building Construction/Provision of Residential Buildings Other Storage Facilities Construction/Provision of School Building Construction/Provision of Hospitals/Health Centres Construction of Mosque Wall Fencing	Ref.Note	Actual 30,288,159.67 151,462,174.32 0.00 57,632,001.66 70,691,020.78	Total Budget           50,000,000.00           500,000,000.00           5,000,000.00           90,611,000.00           100,676,000.00	Variance 19,711,840.33 348,537,825.68 5,000,000.00 32,978,998.34 29,984,979.22	Remarks
32010101 32010102 32010103 32010105 32010106 32010117 32010119 32010129	List of MDA: Economic Sector MINISTRY OF AGRICULTURE Construction/Provision of Office Building Construction/Provision of Residential Buildings Other Storage Facilities Construction/Provision of School Building Construction/Provision of Hospitals/Health Centres Construction of Mosque Wall Fencing Tree Planting/Landscaping	Ref.Not	Actual 30,288,159.67 151,462,174.32 0.00 57,632,001.66 70,691,020.78 0.00 24,490,755.61 0.00	Total Budget           50,000,000.00           500,000,000.00           5,000,000.00           90,611,000.00           100,676,000.00           20,000,000.00	Variance 19,711,840.33 348,537,825.68 5,000,000.00 32,978,998.34 29,984,979.22 20,000,000.00	Remarks
32010101 32010102 32010103 32010105 32010106 32010117 32010119 32010129	List of MDA: Economic Sector MINISTRY OF AGRICULTURE Construction/Provision of Office Building Construction/Provision of Residential Buildings Other Storage Facilities Construction/Provision of School Building Construction/Provision of Hospitals/Health Centres Construction of Mosque Wall Fencing	Ref.Not           Image: Constraint of the second s	Actual 30,288,159.67 151,462,174.32 0.00 57,632,001.66 70,691,020.78 0.00 24,490,755.61	Total Budget           50,000,000.00           500,000,000.00           5,000,000.00           90,611,000.00           100,676,000.00           20,000,000.00           110,610,000.00           100,000,000.00           100,000,000.00           13,000,000.00	Variance 19,711,840.33 348,537,825.68 5,000,000.00 32,978,998.34 29,984,979.22 20,000,000.00 86,119,244.39	Remarks
32010101 32010102 32010103 32010105 32010106 32010117 32010119 32010129 32010130 32010132	List of MDA: Economic Sector MINISTRY OF AGRICULTURE Construction/Provision of Office Building Construction/Provision of Residential Buildings Other Storage Facilities Construction/Provision of School Building Construction/Provision of Hospitals/Health Centres Construction of Mosque Wall Fencing Tree Planting/Landscaping Dairy and Artificial Insemination Construction of Markets/Parks	Ref.Not           Image: Constraint of the second s	Actual 30,288,159.67 151,462,174.32 0.00 57,632,001.66 70,691,020.78 0.00 24,490,755.61 0.00	Total Budget           50,000,000.00           500,000,000.00           5,000,000.00           90,611,000.00           100,676,000.00           20,000,000.00           110,610,000.00           100,000,000.00	Variance 19,711,840.33 348,537,825.68 5,000,000.00 32,978,998.34 29,984,979.22 20,000,000.00 86,119,244.39 100,000,000.00	Remarks
32010101 32010102 32010103 32010105 32010106 32010117 32010119 32010129 32010130 32010132 32010133	List of MDA: Economic Sector MINISTRY OF AGRICULTURE Construction/Provision of Office Building Construction/Provision of Residential Buildings Other Storage Facilities Construction/Provision of School Building Construction/Provision of Hospitals/Health Centres Construction of Mosque Wall Fencing Tree Planting/Landscaping Dairy and Artificial Insemination Construction of Markets/Parks Construction of Warehouse and Shops	Ref.Not           Image: Constraint of the second s	Actual 30,288,159,67 151,462,174.32 0.00 57,632,001.66 70,691,020.78 0.00 24,490,755.61 0.00 11,958,249.40 0.00 5,643,617.81	Total Budget           50,000,000.00           500,000,000.00           500,000,000.00           90,611,000.00           100,676,000.00           20,000,000.00           110,610,000.00           100,000,000.00           13,000,000.00           13,000,000.00           13,000,000.00	Variance 19,711,840.33 348,537,825.68 5,000,000.00 32,978,998.34 29,984,979.22 20,000,000.00 86,119,244.39 100,000,000.00 1,041,750.60 5,000,000.00 7,356,382.19	Remarks
32010101 32010102 32010103 32010105 32010106 32010117 32010119 32010129 32010130 32010132 32010133 32010199	List of MDA: Economic Sector MINISTRY OF AGRICULTURE Construction/Provision of Office Building Construction/Provision of Residential Buildings Other Storage Facilities Construction/Provision of School Building Construction/Provision of Hospitals/Health Centres Construction of Mosque Wall Fencing Tree Planting/Landscaping Dairy and Artificial Insemination Construction of Markets/Parks Construction of Warehouse and Shops Construction/Provision of Other Buildings	Ref.Note           Image: Constraint of the second	Actual 30,288,159,67 151,462,174.32 0.00 57,632,001.66 70,691,020.78 0.00 24,490,755.61 0.00 11,958,249.40 0.00 5,643,617.81 138,438,084.83	Total Budget           50,000,000.00           500,000,000.00           500,000,000.00           90,611,000.00           100,676,000.00           20,000,000.00           110,610,000.00           13,000,000.00           13,000,000.00           13,000,000.00           13,000,000.00           13,000,000.00           13,000,000.00	Variance 19,711,840.33 348,537,825.68 5,000,000.00 32,978,998.34 29,984,979.22 20,000,000.00 86,119,244.39 100,000,000.00 1,041,750.60 5,000,000.00	Remarks
32010101 32010102 32010103 32010105 32010106 32010117 32010119 32010129 32010130 32010132 32010133 32010199	List of MDA: Economic Sector MINISTRY OF AGRICULTURE Construction/Provision of Office Building Construction/Provision of Residential Buildings Other Storage Facilities Construction/Provision of School Building Construction/Provision of Hospitals/Health Centres Construction of Mosque Wall Fencing Tree Planting/Landscaping Dairy and Artificial Insemination Construction of Markets/Parks Construction of Warehouse and Shops	Ref.Note           Image: Constraint of the second	Actual 30,288,159,67 151,462,174.32 0.00 57,632,001.66 70,691,020.78 0.00 24,490,755.61 0.00 11,958,249.40 0.00 5,643,617.81	Total Budget           50,000,000.00           500,000,000.00           500,000,000.00           5,000,000.00           90,611,000.00           100,676,000.00           20,000,000.00           110,610,000.00           13,000,000.00           13,000,000.00           13,000,000.00           200,000,000.00           200,000,000.00	Variance 19,711,840.33 348,537,825.68 5,000,000.00 32,978,998.34 29,984,979.22 20,000,000.00 86,119,244.39 100,000,000.00 1,041,750.60 5,000,000.00 7,356,382.19	Remarks
32010101 32010102 32010103 32010105 32010106 32010117 32010119 32010129 32010130 32010132 32010133 32010199 32010202 32010206	List of MDA: Economic Sector MINISTRY OF AGRICULTURE Construction/Provision of Office Building Construction/Provision of Residential Buildings Other Storage Facilities Construction/Provision of School Building Construction/Provision of Hospitals/Health Centres Construction of Mosque Wall Fencing Tree Planting/Landscaping Dairy and Artificial Insemination Construction of Markets/Parks Construction of Warehouse and Shops Construction/Provision of Other Buildings Construction of Roads Purchase of Security Equipments	Ref.Note         Image: Constraint of the second s	Actual 30,288,159,67 151,462,174.32 0.00 57,632,001.66 70,691,020.78 0.00 24,490,755.61 0.00 11,958,249.40 0.00 5,643,617.81 138,438,084.83	Total Budget           50,000,000.00           500,000,000.00           500,000,000.00           5,000,000.00           90,611,000.00           100,676,000.00           20,000,000.00           110,610,000.00           13,000,000.00           13,000,000.00           13,000,000.00           200,000,000.00           350,000,000.00           30,000,000.00	Variance 19,711,840.33 348,537,825.68 5,000,000.00 32,978,998.34 29,984,979.22 20,000,000.00 86,119,244.39 100,000,000.00 1,041,750.60 5,000,000.00 7,356,382.19 711,561,915.17	Remarks
32010101 32010102 32010103 32010105 32010106 32010117 32010119 32010129 32010130 32010132 32010133 32010199 32010202 32010206	List of MDA: Economic Sector MINISTRY OF AGRICULTURE Construction/Provision of Office Building Construction/Provision of Residential Buildings Other Storage Facilities Construction/Provision of School Building Construction/Provision of Hospitals/Health Centres Construction of Mosque Wall Fencing Tree Planting/Landscaping Dairy and Artificial Insemination Construction of Markets/Parks Construction of Warehouse and Shops Construction/Provision of Other Buildings Construction of Roads	Ref.Note         Image: Constraint of the second s	Actual 30,288,159,67 151,462,174.32 0.00 57,632,001.66 70,691,020.78 0.00 24,490,755.61 0.00 11,958,249.40 0.00 5,643,617.81 138,438,084.83 192,102,109,73	Total Budget           50,000,000.00           500,000,000.00           500,000,000.00           5,000,000.00           90,611,000.00           100,676,000.00           20,000,000.00           110,610,000.00           13,000,000.00           13,000,000.00           13,000,000.00           200,000,000.00           200,000,000.00	Variance 19,711,840.33 348,537,825.68 5,000,000.00 32,978,998.34 29,984,979.22 20,000,000.00 86,119,244.39 100,000,000.00 1,041,750.60 5,000,000.00 7,356,382.19 711,561,915.17 7,897,890.27	Remarks
32010101 32010102 32010103 32010105 32010106 32010117 32010119 32010129 32010132 32010133 32010133 32010139 32010202 32010206 32010207	List of MDA: Economic Sector MINISTRY OF AGRICULTURE Construction/Provision of Office Building Construction/Provision of Residential Buildings Other Storage Facilities Construction/Provision of School Building Construction/Provision of Hospitals/Health Centres Construction of Mosque Wall Fencing Tree Planting/Landscaping Dairy and Artificial Insemination Construction of Markets/Parks Construction of Warehouse and Shops Construction/Provision of Other Buildings Construction of Roads Purchase of Security Equipments	Ref.Note           Image: Constraint of the second	Actual 30,288,159.67 151,462,174.32 0.00 57,632,001.66 70,691,020.78 0.00 24,490,755.61 0.00 11,958,249.40 0.00 5,643,617.81 138,438,084.83 192,102,109.73 12,080,774.87 76,614,310.00 120,913,037.95	Total Budget           50,000,000.00           500,000,000.00           5,000,000.00           90,611,000.00           100,676,000.00           20,000,000.00           110,610,000.00           13,000,000.00           13,000,000.00           20,000,000.00           30,000,000.00           30,000,000.00           100,000,000.00           200,000,000.00	Variance 19,711,840.33 348,537,825.68 5,000,000.00 32,978,998.34 29,984,979.22 20,000,000.00 86,119,244.39 100,000,000.00 1,041,750.60 5,000,000.00 7,356,382.19 711,561,915.17 7,897,890.27 17,919,225.13	Remarks
32010101 32010102 32010103 32010105 32010106 32010117 32010119 32010129 32010130 32010132 32010133 32010139 32010202 32010206 32010207 32010210	List of MDA: Economic Sector MINISTRY OF AGRICULTURE Construction/Provision of Office Building Construction/Provision of Residential Buildings Other Storage Facilities Construction/Provision of School Building Construction/Provision of Hospitals/Health Centres Construction of Mosque Wall Fencing Tree Planting/Landscaping Dairy and Artificial Insemination Construction of Markets/Parks Construction of Warehouse and Shops Construction of Roads Purchase of Security Equipments Electricity Transmission Network	Ref.Note         Ref.Note         Image: Image in the second secon	Actual 30,288,159.67 151,462,174.32 0.00 57,632,001.66 70,691,020.78 0.00 24,490,755.61 0.00 11,958,249.40 0.00 5,643,617.81 138,438,084.83 192,102,109.73 12,080,774.87 76,614,310.00	Total Budget           50,000,000.00           500,000,000.00           500,000,000.00           5,000,000.00           90,611,000.00           100,676,000.00           20,000,000.00           110,610,000.00           100,000,000.00           13,000,000.00           13,000,000.00           200,000,000.00           30,000,000.00           30,000,000.00           100,000,000.00	Variance 19,711,840.33 348,537,825.68 5,000,000.00 32,978,998.34 29,984,979.22 20,000,000.00 86,119,244.39 100,000,000.00 1,041,750.60 5,000,000.00 7,356,382.19 711,561,915.17 7,897,890.27 17,919,225.13 23,385,690.00	Remarks
32010101 32010102 32010103 32010105 32010106 32010117 32010119 32010129 32010130 32010132 32010133 32010133 32010202 32010202 32010206 32010207 32010210 32010214	List of MDA: Economic Sector MINISTRY OF AGRICULTURE Construction/Provision of Office Building Construction/Provision of Residential Buildings Other Storage Facilities Construction/Provision of School Building Construction/Provision of Hospitals/Health Centres Construction of Mosque Wall Fencing Tree Planting/Landscaping Dairy and Artificial Insemination Construction of Markets/Parks Construction of Warehouse and Shops Construction of Roads Purchase of Security Equipments Electricity Transmission Network Construction of Dams	Ref.Note         Ref.Note         Image: Image in the second secon	Actual 30,288,159.67 151,462,174.32 0.00 57,632,001.66 70,691,020.78 0.00 24,490,755.61 0.00 11,958,249.40 0.00 5,643,617.81 138,438,084.83 192,102,109.73 12,080,774.87 76,614,310.00 120,913,037.95	Total Budget           50,000,000.00           500,000,000.00           5,000,000.00           90,611,000.00           100,676,000.00           20,000,000.00           110,610,000.00           13,000,000.00           13,000,000.00           20,000,000.00           30,000,000.00           30,000,000.00           100,000,000.00           200,000,000.00	Variance  19,711,840.33 348,537,825.68 5,000,000.00 32,978,998.34 29,984,979.22 20,000,000.00 86,119,244.39 100,000,000.00 1,041,750.60 5,000,000.00 7,356,382.19 711,561,915.17 7,897,890.27 17,919,225.13 23,385,690.00 99,086,962.05	Remarks

32010307 Purchase of Agricultural Equipment	217,049,273.24	222,000,000.00	4,950,726.76	
32010309 Water Supply Equipment	0.00	30,000,000.00	30,000,000.00	
32010322 Spare Parts and Tools	0.00	25,000,000.00	25,000,000.00	
32010501 Purchase of Computers	0.00	10,000,000.00	10,000,000.00	
32010601 Chairs	10,433,000.00	37,000,000.00	26,567,000.00	
32010602 Tables	0.00	13,000,000.00	13,000,000.00	
32010603 Safes/File Cabinets/CupBoards	0.00	12,000,000.00	12,000,000.00	
32010606 Air-Conditioners	0.00	10,000,000.00	10,000,000.00	
32010610 Refrigerators	0.00	11,000,000.00	11,000,000.00	
32010904 Laboratory/Medical Equipment	57,951,000.00	90,000,000.00	32,049,000.00	
32030109 Research and Development	0.00	40,000,000.00	40,000,000.00	
32030115 Counterpart Fund	308,170,000.00	1,100,391,000.00	792,221,000.00	
Sub total	1,665,465,405.70	4,573,288,000.00	2,907,822,594.30	
021500100200 MODERN ABATTOIR				
32010220 Rehabilitation/Repairs of Water Facilities	0.00	15,000,000.00	15,000,000.00	
32010322 Spare Parts and Tools	0.00	4,000,000.00	4,000,000.00	
Sub total	-	19,000,000.00	19,000,000.00	
021500100300 PILOT LIVESTOCK				
32010106 Construction/Provision of Hospitals/Health Centres	0.00	5,000,000.00	5,000,000.00	
32010214 Boreholes and other Water Facilities	0.00	10,000,000.00	10,000,000.00	
32010903 Wildlife Conservation	0.00	7,000,000.00	7,000,000.00	
32030109 Research and Development	0.00	4,000,000.00	4,000,000.00	
Sub total	-	26,000,000.00	26,000,000.00	
021510200100 AGRICULTURAL DEV. PROGRAMME				
32010226 Industrial Pollution control	0.00	8,000,000.00	8,000,000.00	
32010307 Purchase of Agricultural Equipment	0.00	5,000,000.00	5,000,000.00	
32010316 Purchase of Diving Equipment	0.00	3,000,000.00	3,000,000.00	
32010322 Spare Parts and Tools	0.00	15,000,000.00	15,000,000.00	
32010501 Purchase of Computers	0.00	2,750,000.00	2,750,000.00	
32010502 Purchase of Printers	0.00	500,000.00	500,000.00	
32010508 Purchase of Projectors	0.00	500,000.00	500,000.00	
32010510 Rehabilitation/Repairs of Electricity	0.00	250,000.00	250,000.00	
32030109 Research and Development	0.00	3,000,000.00	3,000,000.00	
32030115 Counterpart Fund	0.00	10,000,000.00	10,000,000.00	
Sub total	-	48,000,000.00	48,000,000.00	
022000100100 MINISTRY OF FINANCE				
32010107 Rehabilitation/Repairs of Office Building	4,055,000.00	45,000,000.00	40,945,000.00	
32010206 Purchase of Security Equipments	0.00	4,000,000.00	4,000,000.00	
32010222 Construction/Provision of ICT Infrastructures	11,063,000.00	29,000,000.00	17,937,000.00	
32010601 Chairs	0.00	4,000,000.00	4,000,000.00	
32010602 Tables	0.00	4,000,000.00	4,000,000.00	

32010606	Air-Conditioners	0.00	4,000,000.00	4,000,000.00	
	Sub total	15,118,000.00	90,000,000.00	74,882,000.00	
022000800100	YOBE STATE INTERNAL REVENUE SERVICE				
32010107	Rehabilitation/Repairs of Office Building	0.00	160,000,000.00	160,000,000.00	
32010501	Purchase of Computers	0.00	5,000,000.00	5,000,000.00	
32010502	Purchase of Printers	0.00	5,000,000.00	5,000,000.00	
32010505	Purchase of Photocopying Machines	0.00	3,000,000.00	3,000,000.00	
32010603	Safes/File Cabinets/CupBoards	0.00	3,000,000.00	3,000,000.00	
32010604	Television Sets	0.00	2,000,000.00	2,000,000.00	
32010606	Air-Conditioners	0.00	2,500,000.00	2,500,000.00	
32010610	Refrigerators	0.00	2,500,000.00	2,500,000.00	
32030109	Research and Development	0.00	3,000,000.00	3,000,000.00	
	Sub total	Ξ.	186,000,000.00	186,000,000.00	
022200100100	MINISTRY OF COMMERCE				
32010107	Rehabilitation/Repairs of Office Building	22,167,087.05	70,000,000.00	47,832,912.95	ų.
	Construction of Car Porch/Shed	0.00	5,000,000.00	5,000,000.00	×
32010132	Construction of Markets/Parks	2,775,243,488.57	3,730,000,000.00	954,756,511.43	
32010302	Purcahse of Industrial Equipment	423,405,601.00	425,000,000.00	1,594,399.00	
32010601	Chairs	0.00	5,000,000.00	5,000,000.00	
32030115	Counterpart Fund	0.00	10,000,000.00	10,000,000.00	
	Sub total	3,220,816,176.62	4,245,000,000.00	1,024,183,823.38	
022205100100	SMALL SCALE INDUSTRIES				
32010302	Purcahse of Industrial Equipment	39,217,200.00	184,821,000.00	145,603,800.00	
32010312	Purchase of Fire fighting Equipments	0.00	500,000.00	500,000.00	
32010501	Purchase of Computers	0.00	1,000,000.00	1,000,000.00	
32010601	Chairs	0.00	1,000,000.00	1,000,000.00	
32030115	Counterpart Fund	0.00	10,000,000.00	10,000,000.00	
	Sub total	39,217,200.00	197,321,000.00	158,103,800.00	
022205200100	STATE HOTELS				
32010108	Rehabilitation/Repairs of Residential Building	6,000,000.00	12,000,000.00	6,000,000.00	
32010114	Construction of Toilet	0.00	2,000,000.00	2,000,000.00	-
32010119	Wall Fencing	0.00	1,500,000.00	1,500,000.00	
32010129	Tree Planting/Landscaping	0.00	1,000,000.00	1,000,000.00	
32010318	Rehabilitation/Repairs of Power Generating Plants	0.00	500,000.00	500,000.00	
32010399	Alternative Energy	0.00	1,000,000.00	1,000,000.00	
32010611	Beds & Beddings	0.00	2,000,000.00	2,000,000.00	
	Sub total	6,000,000.00	20,000,000.00	14,000,000.00	
022206100100	PRE-STRESS CONCRETE POLE INDUSTRY				
32010107	Rehabilitation/Repairs of Office Building	0.00	25,000,000.00	25,000,000.00	
	Trucks/Tankers/Tractors/Bull Dozers etc.	0.00	70,000,000.00	70,000,000.00	
	Sub total	-	95,000,000.00	95,000,000.00	
022700100100	MINISTRY OF WEALTH CREATION, EMPOWERMENT			an a nana kana kana kana kana kana kana	

32030122	Grant to Communities/Private Institutions/Vulnerables	576,318,114.00	578,000,000.00	1,681,886.00	
	Sub total	576,318,114.00	578,000,000.00	1,681,886.00	
022900100100	MINISTRY OF TRANSPORT & ENERGY				
32010203	Construction of Airport	1,028,623,884.42	1,950,000,000.00	921,376,115.58	
32010207	Electricity Transmission Network	1,431,718,238.21	1,700,000,000.00	268,281,761.79	
32010218	Rehabilitation/Repairs of Elecricity	145,450,000.00	240,500,000.00	95,050,000.00	
32010299	Construction/Provision of other Infrastructures	0.00	60,000,000.00	60,000,000.00	
32010301	Trucks/Tankers/Tractors/Bull Dozers etc.	78,000,000.00	650,000,000.00	572,000,000.00	
32010312	Purchase of Fire fighting Equipments	0.00	100,000,000.00	100,000,000.00	
32010501	Purchase of Computers	0.00	2,500,000.00	2,500,000.00	
	Sub total	2,683,792,122.63	4,703,000,000.00	2,019,207,877.37	
022900300100	RURAL ELECTRIFICATION BOARD				
32010207	Electricity Transmission Network	7,949,639,624.48	7,951,000,000.00	1,360,375.52	
	Purchase of Power Plants	147,747,000.00	250,000,000.00	102,253,000.00	
32010305	Purchase of Power Generating Set	167,700,000.00	169,000,000.00	1,300,000.00	
	Sub total	8,265,086,624.48	8,370,000,000.00	104,913,375.52	
022905500100	YOBE ROAD TRAFFIC MANAGEMENT AGENCY (YOROTA)				
32010116	Construction of Car Porch/Shed	0.00	8,000,000.00	8,000,000.00	
32010119	Wall Fencing	0.00	7,000,000.00	7,000,000.00	
32010216	Boundary Pillars/right of ways/road signs	9,000,000.00	10,000,000.00	1,000,000.00	
32010223	Construction/Provision of ICT Infrastructure	0.00	5,000,000.00	5,000,000.00	
32010301	Trucks/Tankers/Tractors/Bull Dozers etc.	73,508,177.05	82,000,000.00	8,491,822.95	
32010312	Purchase of Fire fighting Equipments	0.00	3,000,000.00	3,000,000.00	
32010405	Purchase of Motor Vehicle	0.00	8,000,000.00	8,000,000.00	
32010501	Purchase of Computers	2,687,500.00	5,000,000.00	2,312,500.00	
32010505	Purchase of Photocopying Machines	0.00	5,000,000.00	5,000,000.00	
32010601	Chairs	0.00	5,000,000.00	5,000,000.00	
	Sub total	85,195,677.05	138,000,000.00	52,804,322.95	
023400100100	MINISTRY OF WORKS				
32010202	Construction of Roads	3,261,540,662.53	4,483,240,000.00	1,221,699,337.47	
32010209	Sewage/Drainages and Culverts	47,087,075.00	250,000,000.00	202,912,925.00	
32010221	Rehabilitation/Repairs of Roads	764,489,049.50	800,000,000.00	35,510,950.50	
32010301	Trucks/Tankers/Tractors/Bull Dozers etc.	50,000,000.00	100,000,000.00	50,000,000.00	
32010322	Spare Parts and Tools	0.00	30,000,000.00	30,000,000.00	
32030109	Research and Development	0.00	3,000,000.00	3,000,000.00	
	Sub total	4,123,116,787.03	5,666,240,000.00	1,543,123,212.97	
023400400100	YOBE ROAD MAINTENANCE AGENCY (YORMA)				
32010221	Rehabilitation/Repairs of Roads	342,397,705.06	400,000,000.00	57,602,294.94	
	Sub total	342,397,705.06	400,000,000.00	57,602,294.94	
023800100100	MINISTRY OF BUDGET & ECONOMIC PLANNING				
32010501	Purchase of Computers	6,900,000.00	20,000,000.00	13,100,000.00	

32010604	Television Sets	0.00	400,000.00	400,000.00	
	Air-Conditioners	0.00	600,000.00	600,000.00	
	Research and Development	0.00	20,000,000.00	20,000,000.00	
	Counterpart Fund	0.00	170,000,000.00	170,000,000.00	
1.4186-1.55681568 - 03666-1506198	Grant to Communities/Private Institutions/Vulnerables	31,000,000.00	205,075,000.00	174,075,000.00	
52050122	Sub total	37,900,000.00	416,075,000.00	378,175,000.00	
025000000000	FISCAL RESPONSIBILITY BOARD		120,070,000.00	070,270,000000	
	Research and Development		2,000,000.00	2,000,000.00	
	Sub total	-	2,000,000.00	2,000,000.00	
	MINISTRY OF WATER RESOURCES		_,	_,,	
	Sewage/Drainages and Culverts	0.00	10,000,000.00	10,000,000.00	
	Construction of Dams	0.00	100,000,000.00	100,000,000.00	
	Boreholes and other Water Facilities	300,044,743.43	700,000,000.00	399,955,256.57	
	Rehabilitation/Repairs of Water Facilities	0.00	170,000,000.00	170,000,000.00	
	Purchase of Computers	0.00	2,000,000.00	2,000,000.00	
	Laboratory/Medical Equipment	0.00	8,000,000.00	8,000,000.00	
	Sub total	300,044,743.43	990,000,000.00	689,955,256.57	
025210200100	YOBE STATE WATER CORPORATION		,	,,	
	Rehabilitation/Repairs of Office Building	14,770,426.00	17,000,000.00	2,229,574.00	3
	Water Distribution Network	0.00	40,000,000.00	40,000,000.00	
32010214	Boreholes and other Water Facilities	1,224,744,352.54	1,453,000,000.00	228,255,647.46	
-	Rehabilitation/Repairs of Elecricity	0.00	15,000,000.00	15,000,000.00	
	Rehabilitation/Repairs of Water Facilities	52,260,500.00	300,000,000.00	247,739,500.00	3
	Trucks/Tankers/Tractors/Bull Dozers etc.	0.00	50,000,000.00	50,000,000.00	
	Purchase of Power Generating Set	0.00	60,000,000.00	60,000,000.00	
	Water Supply Equipment	32,500,000.00	200,000,000.00	167,500,000.00	
	Purchase of Electrical Equipment	4,800,000.00	20,000,000.00	15,200,000.00	
10110-00120-0012010	Rehabilitation/Repairs of Power Generating Plants	0.00	10,000,000.00	10,000,000.00	
	Spare Parts and Tools	0.00	20,000,000.00	20,000,000.00	
32010406		0.00	3,000,000.00	3,000,000.00	
	Sub total	1,329,075,278.54	2,188,000,000.00	858,924,721.46	
025210300100	RURAL WATER SUPPLY & SANITATION AGENCY				
32010214	Boreholes and other Water Facilities	90,702,319.50	200,000,000.00	109,297,680.50	
32010220	Rehabilitation/Repairs of Water Facilities	37,501,280.00	150,000,000.00	112,498,720.00	
	Construction/Provision of other Infrastructures	3,450,000.00	50,000,000.00	46,550,000.00	
	Purchase of Power Generating Set	0.00	15,000,000.00	15,000,000.00	
	Water Supply Equipment	3,382,500.00	120,000,000.00	116,617,500.00	
	Spare Parts and Tools	0.00	2,000,000.00	2,000,000.00	
32010601	ter - effected of construction from the first state	0.00	1,000,000.00	1,000,000.00	
32010602		0.00	1,500,000.00	1,500,000.00	
32010603	Safes/File Cabinets/CupBoards	0.00	500,000.00	500,000.00	
	Counterpart Fund	0.00	20,000,000.00	20,000,000.00	

	Sub total		135,036,099.50	560,000,000.00	424,963,900.50	
025300100100	MINISTRY OF HOUSING AND URBAN DEVELOPMENT					
32010101	Construction/Provision of Office Building		12,464,604.68	40,000,000.00	27,535,395.32	
32010108	Rehabilitation/Repairs of Residential Building		0.00	200,000,000.00	200,000,000.00	
32010501	Purchase of Computers		0.00	10,000,000.00	10,000,000.00	
32030109	Research and Development		7,390,000.00	30,000,000.00	22,610,000.00	
	Sub total		19,854,604.68	280,000,000.00	260,145,395.32	
025300700100	FIRE SERVICE					
32010312	Purchase of Fire fighting Equipments		0.00	130,000,000.00	130,000,000.00	
32010601	Chairs		0.00	6,500,000.00	6,500,000.00	
32010602	Tables		0.00	6,500,000.00	6,500,000.00	
	Sub total		-	143,000,000.00	143,000,000.00	
025301000100	HOUSING & PROPERTY DEV. CORPORATION					
32010102	Construction/Provision of Residential Buildings		460,181,186.84	1,000,000,000.00	539,818,813.16	
	Sub total		460,181,186.84	1,000,000,000.00	539,818,813.16	
026000300100	YOBE STATE GEOGRAPHIC INFORMATION SYSYEM	(YOGIS)				
32010111	Acquisition of Land		32,272,749.00	500,000,000.00	467,727,251.00	
32010308	Surveying Equipment		97,738,500.15	200,000,000.00	102,261,499.85	
32010501	Purchase of Computers		0.00	20,000,000.00	20,000,000.00	
32030119	Maps, Survey and Design		0.00	50,000,000.00	50,000,000.00	
	Sub total		130,011,249.15	770,000,000.00	639,988,750.85	
	Total Economic Sector		23,434,626,974.71	35,703,924,000.00	12,269,297,025.29	
	List of MDA: Law and Justice Sector	Ref.Note	Actual	Total Budget	Variance	Remarks
			0.00	6 000 000 00	c 000 000 00	
	Sewage/Drainages and Culverts	<u> </u>	0.00	6,000,000.00	6,000,000.00	
	Sub total MINISTRY OF JUSTICE		-	6,000,000.00	6,000,000.00	
				6 000 000 00	c 000 000 00	
	Construction/Provision of Office Building		0.00	6,000,000.00	6,000,000.00	
	Rehabilitation/Repairs of Residential Building	+ $+$	0.00	24,000,000.00	24,000,000.00	
	Library Books/Equipment	+	0.00	3,000,000.00	3,000,000.00	
	Purchase of Computers		0.00	1,800,000.00	1,800,000.00	
	Counterpart Fund	+	0.00	1,200,000.00	1,200,000.00	
	Sub total		-	36,000,000.00	36,000,000.00	
	PERORAGATIVE OF MERCY			10.000.000.00	10,000,000,00	
	Teaching & Learning Equipment	+ $+$	0.00	10,000,000.00	10,000,000.00	
	Sub total	┥──┤──	-	10,000,000.00	10,000,000.00	
032605100100		┥		200 000 000 00	450,000,000 ==	
	Construction/Provision of Office Building	<b>↓</b>	50,000,000.00	200,000,000.00	150,000,000.00	
	Construction/Provision of Residential Buildings	<u>                                     </u>	50,000,000.00	150,000,000.00	100,000,000.00	
	Rehabilitation/Repairs of Office Building	<b>↓ ↓</b>	0.00	150,000,000.00	150,000,000.00	
32010119	Wall Fencing	1 1	50,000,000.00	70,000,000.00	20,000,000.00	

	Tree Planting/Landscaping		0.00	10,000,000.00	10,000,000.00	
	Boreholes and other Water Facilities		0.00	8,000,000.00	8,000,000.00	
24.05.01 (1608).02 (1608)00 (085.04)	Purchase of Power Generating Set		0.00	40,000,000.00	40,000,000.00	
32010405	Purchase of Motor Vehicle		0.00	40,000,000.00	40,000,000.00	
32010501	Purchase of Computers		0.00	6,000,000.00	6,000,000.00	
32010601	Chairs		0.00	5,000,000.00	5,000,000.00	
32010602	Tables		68,607,819.00	70,000,000.00	1,392,181.00	
32010603	Safes/File Cabinets/CupBoards		0.00	5,000,000.00	5,000,000.00	
32010606	Air-Conditioners		0.00	4,000,000.00	4,000,000.00	
32010608	Shelves		0.00	4,000,000.00	4,000,000.00	
	Sub total		218,607,819.00	762,000,000.00	543,392,181.00	
32605300100	SHARIA COURT OF APPEAL					
32010101	Construction/Provision of Office Building		25,000,000.00	160,000,000.00	135,000,000.00	
32010102	Construction/Provision of Residential Buildings		0.00	180,000,000.00	180,000,000.00	
32010107	Rehabilitation/Repairs of Office Building		17,500,000.00	98,200,000.00	80,700,000.00	
32010108	Rehabilitation/Repairs of Residential Building		0.00	20,000,000.00	20,000,000.00	5
32010112	Acquisition of Office Building		0.00	80,000,000.00	80,000,000.00	
32010116	Construction of Car Porch/Shed		0.00	9,500,000.00	9,500,000.00	e.
32010117	Construction of Mosque		5,000,000.00	11,000,000.00	6,000,000.00	
32010305	Purchase of Power Generating Set		25,000,000.00	33,800,000.00	8,800,000.00	
	Purchase of Motor Vehicle		0.00	15,000,000.00	15,000,000.00	
32010501	Purchase of Computers		10,000,000.00	15,800,000.00	5,800,000.00	
32010601	Chairs		0.00	33,500,000.00	33,500,000.00	
32010602	Tables		3,500,000.00	10,000,000.00	6,500,000.00	
32010604	Television Sets		8,000,000.00	18,200,000.00	10,200,000.00	
32010606	Air-Conditioners		5,000,000.00	10,000,000.00	5,000,000.00	
32010612	Rugs and Carpets		1,000,000.00	5,000,000.00	4,000,000.00	
	Sub total		100,000,000.00	700,000,000.00	600,000,000.00	
	Total Law and Justice Sector		318,607,819.00	1,514,000,000.00	1,195,392,181.00	
	Lis of MDA: Regional Sector	Ref.Note	Actual	Total Budget	Variance	Remarks
			-	-	-	
	List of MDA: Social Sector	Ref.Note	Actual	Total Budget	Variance	Remarks
051300100100	MINISTRY OF YOUTH SPORT & SOCIAL DEVELOPMENT					
	Rehabilitation/Repairs of Office Building	1 1	21,589,102.58	120,000,000.00	98,410,897.42	
	Construction/Provision Sporting & Gaming Facilities		10,830,000.00	100,000,000.00	89,170,000.00	
	Rehabilitation/Repairs of Sporting Facilities	1 1	0.00	30,000,000.00	30,000,000.00	
	Purchase of Sporting & Gaming Equipment	1 1	5,100,000.00	29,000,000.00	23,900,000.00	
	Purchase of Printers	1 1	0.00	1,000,000.00	1,000,000.00	
	Counterpart Fund	+ +	0.00	7,000,000.00	7,000,000.00	
52050115	Sub total		37,519,102.58	287,000,000.00	249,480,897.42	
	MINISTRY OF WOMEN AFFAIRS	+	57,515,102.30	207,000,000.00	2-3,-00,037.42	<u> </u>

32010107 Rehabilitation/Repairs of Office Building	0.00	9,000,000.00	9,000,000.00	
32010214 Boreholes and other Water Facilities	0.00	9,000,000.00	9,000,000.00	
32010305 Purchase of Power Generating Set	0.00	13,000,000.00	13,000,000.00	
32010501 Purchase of Computers	0.00	5,000,000.00	5,000,000.00	
32030122 Grant to Communities/Private Institutions/Vulnerables	0.00	200,000,000.00	200,000,000.00	
Sub total	-	236,000,000.00	236,000,000.00	
051700100100 MINISTRY OF BASIC & SECONDARY EDUCATION				
32010105 Construction/Provision of School Building	89,188,509.76	800,000,000.00	710,811,490.24	
32010107 Rehabilitation/Repairs of Office Building	0.00	120,000,000.00	120,000,000.00	
32010109 Rehabilitation/Repairs of School Building	36,333,189.41	1,000,000,000.00	963,666,810.59	
32010122 Rehabilitation/Repairs of Sporting Facilities	0.00	10,000,000.00	10,000,000.00	
32010207 Electricity Transmission Network	0.00	120,000,000.00	120,000,000.00	
32010310 Purchase of Sporting & Gaming Equipment	0.00	20,000,000.00	20,000,000.00	
32010317 Teaching & Learning Equipment	0.00	50,000,000.00	50,000,000.00	
32010501 Purchase of Computers	0.00	55,000,000.00	55,000,000.00	
32010505 Purchase of Photocopying Machines	0.00	5,000,000.00	5,000,000.00	
32010601 Chairs	0.00	60,000,000.00	60,000,000.00	
32010603 Safes/File Cabinets/CupBoards	0.00	10,000,000.00	10,000,000.00	
32010611 Beds & Beddings	80,000,000.00	120,000,000.00	40,000,000.00	
32010613 Desks	41,697,250.00	100,000,000.00	58,302,750.00	
32010904 Laboratory/Medical Equipment	0.00	50,000,000.00	50,000,000.00	
32030109 Research and Development	0.00	7,000,000.00	7,000,000.00	
32030115 Counterpart Fund	0.00	10,000,000.00	10,000,000.00	
Sub total	247,218,949.17	2,537,000,000.00	2,289,781,050.83	
051700300100 STATE UNIVERSAL BASIC EDUCATION BOARD				
32030115 Counterpart Fund	946,646,664.48	950,000,000.00	3,353,335.52	
Sub total	946,646,664.48	950,000,000.00	3,353,335.52	
051700800100 LIBRARY BOARD				
32010305 Purchase of Power Generating Set	0.00	5,350,000.00	5,350,000.00	
32010319 Library Books/Equipment	0.00	14,650,000.00	14,650,000.00	
Sub total	-	20,000,000.00	20,000,000.00	
051701000100 AGENCY FOR MASS EDUCATION				
32010109 Rehabilitation/Repairs of School Building	0.00	5,000,000.00	5,000,000.00	
32010215 Waste Disposal Equipment	0.00	4,000,000.00	4,000,000.00	
32010317 Teaching & Learning Equipment	0.00	10,000,000.00	10,000,000.00	
32030109 Research and Development	0.00	2,000,000.00	2,000,000.00	
Sub total	-	21,000,000.00	21,000,000.00	
051703100100 ARABIC AND ISLAMIC BOARD				
32010107 Rehabilitation/Repairs of Office Building	0.00	1,000,000.00	1,000,000.00	
32010199 Construction/Provision of Other Buildings	0.00	40,800,000.00	40,800,000.00	
32010601 Chairs	0.00	4,000,000.00	4,000,000.00	
Sub total	-	45,800,000.00	45,800,000.00	

051705400100	TEACHING SERVICE BOARD				
	Teaching & Learning Equipment	35,811,240.00	50,000,000.00	14,188,760.00	
32010601		0.00	20,000,000.00	20,000,000.00	
32010603	Safes/File Cabinets/CupBoards	0.00	10,000,000.00	10,000,000.00	
32030109	Research and Development	0.00	12,000,000.00	12,000,000.00	
	Sub total	35,811,240.00	92,000,000.00	56,188,760.00	
051705500100	SCIENCE & TECHNICAL EDUCATION BOARD		· · ·		
32010109	Rehabilitation/Repairs of School Building	0.00	50,000,000.00	50,000,000.00	
	Teaching & Learning Equipment	0.00	10,000,000.00	10,000,000.00	
32010322	Spare Parts and Tools	0.00	5,000,000.00	5,000,000.00	
	Sub total	_	65,000,000.00	65,000,000.00	
051705600100	SCHOLARSHIP BOARD				
32010501	Purchase of Computers	0.00	1,000,000.00	1,000,000.00	
32010601	Chairs	0.00	1,000,000.00	1,000,000.00	
	Sub total	-	2,000,000.00	2,000,000.00	
056300100100	MINISTRY OF HIGER EDUCATION				
32010101	Construction/Provision of Office Building	0.00	50,000,000.00	50,000,000.00	
32010105	Construction/Provision of School Building	7,000,000.00	30,000,000.00	23,000,000.00	
32010501	Purchase of Computers	0.00	25,000,000.00	25,000,000.00	
32010601	Chairs	0.00	18,000,000.00	18,000,000.00	
32010602	Tables	0.00	18,000,000.00	18,000,000.00	
32010904	Laboratory/Medical Equipment	23,910,000.00	25,000,000.00	1,090,000.00	
32030109	Research and Development	0.00	30,000,000.00	30,000,000.00	
32030122	Grant to Communities/Private Institutions/Vulnerables	0.00	30,000,000.00	30,000,000.00	
	Sub total	30,910,000.00	226,000,000.00	195,090,000.00	
056301800100	STATE POLYTECHNIC GEIDAM				
32010101	Construction/Provision of Office Building		100,000,000.00	100,000,000.00	
32010107	Rehabilitation/Repairs of Office Building	_	100,000,000.00	100,000,000.00	
	Sub total	-	200,000,000.00	200,000,000.00	
0					
	YOBE STATE UNIVERSITY	270.040.000.00		20 400 705 70	
	Construction/Provision of Office Building	270,810,293.30	310,000,000.00	39,189,706.70	
	Construction/Provision of School Building	140,000,000.00	140,000,000.00	-	
	Rehabilitation/Repairs of Office Building	0.00	10,000,000.00	10,000,000.00	
	Construction/Provision Sporting & Gaming Facilities	0.00	10,000,000.00	10,000,000.00	
	Electricity Transmission Network	0.00	10,000,000.00	10,000,000.00	
	Trucks/Tankers/Tractors/Bull Dozers etc.	0.00	15,000,000.00	15,000,000.00	
32010601		40,000,000.00	40,000,000.00	-	
	Laboratory/Medical Equipment	30,000,000.00	30,000,000.00		
32030109	Research and Development	119,445,153.25	121,000,000.00	1,554,846.75	
	Sub total	600,255,446.55	686,000,000.00	85,744,553.45	

056306500100	UMAR SULEIMAN COLLEGE OF EDUCATION GASHUA				
The second second second second second second	Construction/Provision of School Building	0.00	50,000,000.00	50,000,000.00	
	Rehabilitation/Repairs of Residential Building	0.00	10,000,000.00	10,000,000.00	
	Teaching & Learning Equipment	0.00	10,000,000.00	10,000,000.00	
32010601		0.00	10,000,000.00	10,000,000.00	
32010602		0.00	5,000,000.00	5,000,000.00	
	Safes/File Cabinets/CupBoards	0.00	5,000,000.00	5,000,000.00	
	Sub total	-	90,000,000.00	90,000,000.00	
056306600100	<b>COLLAGE OF ADMINISTRATION, MANAGEMENT &amp;</b>	TECHNOLOGY (CAMTech)			
32010101	Construction/Provision of Office Building	0.00	6,410,000.00	6,410,000.00	
32010105	Construction/Provision of School Building	0.00	65,000,000.00	65,000,000.00	
32010107	Rehabilitation/Repairs of Office Building	0.00	20,000,000.00	20,000,000.00	
32010125	Construction/Provision of Libraries	0.00	50,000,000.00	50,000,000.00	
32010317	Teaching & Learning Equipment	40,000,000.00	40,000,000.00	-	
32010601	Chairs	12,000,000.00	12,590,000.00	590,000.00	
32010602	Tables	0.00	3,000,000.00	3,000,000.00	
32010904	Laboratory/Medical Equipment	0.00	5,000,000.00	5,000,000.00	
32030109	Research and Development	0.00	8,000,000.00	8,000,000.00	
	Sub total	52,000,000.00	210,000,000.00	158,000,000.00	
056306700100	COLLEGE OF AGRIC GUJBA				
32010109	Rehabilitation/Repairs of School Building	0.00	5,000,000.00	5,000,000.00	
32010307	Purchase of Agricultural Equipment	0.00	50,500,000.00	50,500,000.00	
32010319	Library Books/Equipment	7,646,706.00	10,000,000.00	2,353,294.00	
32010601	Chairs	0.00	7,000,000.00	7,000,000.00	
32010602	Tables	0.00	5,500,000.00	5,500,000.00	
	Sub total	7,646,706.00	78,000,000.00	70,353,294.00	
056306800100	COLLEGE OF LEGAL AND ISLAMIC STUDIES				
32010319	Library Books/Equipment	30,000,000.00	30,000,000.00	-	
32010601		14,306,232.50	20,000,000.00	5,693,767.50	
	Laboratory/Medical Equipment	0.00	30,000,000.00	30,000,000.00	
32030109	Research and Development	0.00	40,000,000.00	40,000,000.00	
	Sub total	44,306,232.50	120,000,000.00	75,693,767.50	
Grand and a stage strate of a far offer and	MINISTRY OF HEALTH				
	Construction/Provision of Residential Buildings	0.00	10,000,000.00	10,000,000.00	
	Construction/Provision of Hospitals/Health Centres	573,643,721.81	575,000,000.00	1,356,278.19	
	Rehabilitation/Repairs of School Building	239,191,935.00	250,000,000.00	10,808,065.00	
	Rehabilitation/Repairs of Hospital Building	28,597,764.98	300,000,000.00	271,402,235.02	
	Waste Disposal Equipment	0.00	5,000,000.00	5,000,000.00	
	Purchase of Fire fighting Equipments	0.00	5,000,000.00	5,000,000.00	
	Purchase of Photocopying Machines	0.00	4,000,000.00	4,000,000.00	
	Purchase of Projectors	0.00	2,000,000.00	2,000,000.00	
32010510	Rehabilitation/Repairs of Electricity	0.00	3,000,000.00	3,000,000.00	

32010601 Chairs	0.00	E 000 000 00 1	E 000 000 00	
		5,000,000.00	5,000,000.00	
32010602 Tables 32010603 Safes/File Cabinets/CupBoards	0.00	10,000,000.00	10,000,000.00	
	7.1.00000-0-0-0-0-0-0-0-0-0-0-0-0-0-0-0-0	8,000,000.00	8,000,000.00	
32010604 Television Sets	0.00	4,000,000.00	4,000,000.00	
32010606 Air-Conditioners	0.00	5,000,000.00	5,000,000.00	
32010608 Shelves	0.00	5,000,000.00	5,000,000.00	
32010610 Refrigerators	0.00	6,000,000.00	6,000,000.00	
32010611 Beds & Beddings	0.00	40,000,000.00	40,000,000.00	
32010612 Rugs and Carpets	0.00	4,000,000.00	4,000,000.00	
32010613 Desks	0.00	10,000,000.00	10,000,000.00	
32010615 Purchase of Cushions	0.00	5,000,000.00	5,000,000.00	
32010616 Cushions	0.00	10,777,000.00	10,777,000.00	
32010904 Laboratory/Medical Equipment	1,873,345,444.69	3,436,000,000.00	1,562,654,555.31	
32030109 Research and Development	4,105,107.00	8,000,000.00	3,894,893.00	
32030115 Counterpart Fund	58,900,000.00	60,000,000.00	1,100,000.00	
32030122 Grant to Communities/Private Institutions/Vulnerables	0.00	30,000,000.00	30,000,000.00	
Sub total	2,777,783,973.48	4,800,777,000.00	2,022,993,026.52	
052100200100 YOBE STATE CONTRIBUTORY HEALTHCARE MANAGEMENT AGENCY				
32030115 Counterpart Fund	0.00	80,000,000.00	80,000,000.00	
Sub total	-	80,000,000.00	80,000,000.00	
052100300100 PRIMARY HEALTH CARE MANAGEMENT BOARD				
32010101 Construction/Provision of Office Building	0.00	60,000,000.00	60,000,000.00	
32010104 Other Storage Facilities	0.00	25,000,000.00	25,000,000.00	
32010106 Construction/Provision of Hospitals/Health Centres	0.00	100,000,000.00	100,000,000.00	
32010601 Chairs	0.00	10,000,000.00	10,000,000.00	
32010611 Beds & Beddings	0.00	25,000,000.00	25,000,000.00	
32010904 Laboratory/Medical Equipment	0.00	50,803,000.00	50,803,000.00	
32030115 Counterpart Fund	31,465,593.03	220,000,000.00	188,534,406.97	
Sub total	31,465,593.03	490,803,000.00	459,337,406.97	
052102600100 YOB STATE UNIVERSITY TEACHING HOSPITAL				
32010101 Construction/Provision of Office Building	-	50,000,000.00	50,000,000.00	
32010106 Construction/Provision of Hospitals/Health Centres	11,645,789.50	140,000,000.00	128,354,210.50	
32010405 Purchase of Motor Vehicle	-	50,000,000.00	50,000,000.00	
32010606 Air-Conditioners	-	10,000,000.00	10,000,000.00	
32010610 Refrigerators	-	3,568,000.00	3,568,000.00	
32010611 Beds & Beddings	-	5,000,000.00	5,000,000.00	
32010615 Purchase of Cushions	-	10,000,000.00	10,000,000.00	
32010904 Laboratory/Medical Equipment	23,000,000.00	50,000,000.00	27,000,000.00	
Sub total	34,645,789.50	318,568,000.00	283,922,210.50	
052110200100 HOSPITAL MANAGEMENT BOARD				
32010101 Construction/Provision of Office Building	0.00	133,922,793.68	133,922,793.68	
32010106 Construction/Provision of Hospitals/Health Centres	0.00	10,000,000.00	10,000,000.00	

32010108 Rehabilitation/Repairs of Residential Building	0.00	78,330,550.94	78,330,550.94	
32010110 Rehabilitation/Repairs of Hospital Building	0.00	141,281,655.38	141,281,655.38	
32010129 Tree Planting/Landscaping	0.00	5,000,000.00	5,000,000.00	
32010601 Chairs	0.00	5,000,000.00	5,000,000.00	
32010604 Television Sets	0.00	3,000,000.00	3,000,000.00	
32010606 Air-Conditioners	0.00	5,250,000.00	5,250,000.00	
32010609 Ceiling Fans	0.00	2,100,000.00	2,100,000.00	
32010610 Refrigerators	0.00	2,000,000.00	2,000,000.00	
32010611 Beds & Beddings	0.00	10,000,000.00	10,000,000.00	
32010612 Rugs and Carpets	0.00	10,000,000.00	10,000,000.00	
32010615 Purchase of Cushions	0.00	6,250,000.00	6,250,000.00	
32030109 Research and Development	0.00	15,000,000.00	15,000,000.00	
Sub total	-	427,135,000.00	427,135,000.00	
052110400100 SHEHU SULE COLLAGE OF NURSING & MIDWIFERY DAMATURU				
32010105 Construction/Provision of School Building	114,225,000.00	114,642,000.00	417,000.00	
32010109 Rehabilitation/Repairs of School Building	28,587,969.02	30,000,000.00	1,412,030.98	
32010129 Tree Planting/Landscaping	7,599,640.00	12,000,000.00	4,400,360.00	
32010312 Purchase of Fire fighting Equipments	0.00	8,000,000.00	8,000,000.00	
32010601 Chairs	0.00	5,000,000.00	5,000,000.00	
32010602 Tables	0.00	5,000,000.00	5,000,000.00	
Sub total	150,412,609.02	174,642,000.00	24,229,390.98	
052110600100 COLLAGE OF HEALTH SCIENCE & TECHNOLOGY NGURU				
32010107 Rehabilitation/Repairs of Office Building	0.00	68,000,000.00	68,000,000.00	
32010310 Purchase of Sporting & Gaming Equipment	0.00	18,760,000.00	18,760,000.00	
32010601 Chairs	0.00	10,000,000.00	10,000,000.00	
32010904 Laboratory/Medical Equipment	1,562,020.00	5,000,000.00	3,437,980.00	
Sub total	1,562,020.00	101,760,000.00	100,197,980.00	
052111300100 DRUGS AND MEDICAL CONSUMABLES MGT AGENCY				
32010601 Chairs	-	2,000,000.00	2,000,000.00	
32010602 Tables	-	4,000,000.00	4,000,000.00	
32010608 Shelves	-	20,000,000.00	20,000,000.00	
Sub total	-	26,000,000.00	26,000,000.00	
053500100100 MINISTRY OF ENVIRONMENT				
32010129 Tree Planting/Landscaping	0.00	60,000,000.00	60,000,000.00	
32010219 Water Pollution Control	5,000,000.00	10,000,000.00	5,000,000.00	
32010220 Rehabilitation/Repairs of Water Facilities	6,294,500.00	10,000,000.00	3,705,500.00	
32010228 Rehabilitation/Repairs of Agricultural Facilities	20,000,000.00	20,000,000.00	H	
32010399 Alternative Energy	0.00	20,000,000.00	20,000,000.00	
32010903 Wildlife Conservation	0.00	10,000,000.00	10,000,000.00	
32030115 Counterpart Fund	2,000,000.00	2,000,000.00	-	
32030122 Grant to Communities/Private Institutions/Vulnerables	106,458,000.00	600,428,000.00	493,970,000.00	
Sub total	139,752,500.00	732,428,000.00	592,675,500.00	

NOTES TO THE FINANCIAL STATEMENTS FOR THE YEAR ENDED 31ST DECEMBER, 2022
--

053505700100	AFFORESTATION PROJECT				
32010129	Tree Planting/Landscaping	0.00	12,000,000.00	12,000,000.00	
32010305	Purchase of Power Generating Set	0.00	2,000,000.00	2,000,000.00	
32010501	Purchase of Computers	0.00	2,000,000.00	2,000,000.00	
	Sub total	-	16,000,000.00	16,000,000.00	
053501600100	ENVIRONMENT PROTECTION AGENCY				
32010301	Trucks/Tankers/Tractors/Bull Dozers etc.	0.00	147,600,000.00	147,600,000.00	
32010315	Purchase of Sanitary Equipment	0.00	35,000,000.00	35,000,000.00	
32010322	Spare Parts and Tools	0.00	10,000,000.00	10,000,000.00	
	Sub total	-	192,600,000.00	192,600,000.00	
053505600100	NEAZADP				
32010226	Industrial Pollution control	0.00	20,000,000.00	20,000,000.00	
32010305	Purchase of Power Generating Set	0.00	10,000,000.00	10,000,000.00	
32010601	Chairs	0.00	2,500,000.00	2,500,000.00	
32010602	Tables	0.00	2,500,000.00	2,500,000.00	
	Sub total	-	35,000,000.00	35,000,000.00	
055100100100	MINISTRY FOR LOCAL GOVERNMENT				
32010107	Rehabilitation/Repairs of Office Building	0.00	6,000,000.00	6,000,000.00	
32010119	Wall Fencing	0.00	7,000,000.00	7,000,000.00	
32010501	Purchase of Computers	0.00	3,000,000.00	3,000,000.00	
32010601	Chairs	0.00	4,000,000.00	4,000,000.00	
	Sub total	-	20,000,000.00	20,000,000.00	
	Total Social Sector	5,137,936,826.31	13,281,513,000.00	8,143,576,173.69	
	Total Details of Capital Expenditures	32,929,639,103.30	57,093,741,000.00	24,164,101,896.70	

						Include Parastatals
						Capital Exp in Note
11	B - Details of Capital Expenditures of Parastatals (Include	d in 11A`a	above)			11A
	List of MDA: Administrative Sector	Ref.Note	Actual	Total Budget	Variance	Remarks
011100500100	SUSTAINABLE DEVELOPMENT GOALS (SDG)					
32010109	Rehabilitation/Repairs of School Building		0.00	50,000,000.00	50,000,000.00	
32010904	Laboratory/Medical Equipment		0.00	20,000,000.00	20,000,000.00	
	Sub total		-	70,000,000.00	70,000,000.00	
012300300100	YOBE TELEVISION (YTV)					
32010107	Rehabilitation/Repairs of Office Building		0.00	35,000,000.00	35,000,000.00	
32010306	Purchase of Broadcast & Communication Equipments		0.00	7,000,000.00	7,000,000.00	
32010501	Purchase of Computers		0.00	4,000,000.00	4,000,000.00	
32010601	Chairs		0.00	8,000,000.00	8,000,000.00	
32010602	Tables		0.00	5,000,000.00	5,000,000.00	
32010604	Television Sets		0.00	5,000,000.00	5,000,000.00	
	Sub total		-	64,000,000.00	64,000,000.00	
012300400100	YOBE BROADCASTING CORPORATION					

32010129	Tree Planting/Landscaping	0.00	5,000,000.00	5,000,000.00	
	Construction/Provision of Other Buildings	0.00	13,000,000.00	13,000,000.00	
	Purchase of Fire fighting Equipments	5,000,000.00	5,000,000.00	13,000,000.00	
	Spare Parts and Tools	0.00	5,000,000.00	5,000,000.00	
52010522	Sub total	5,000,000.00	28,000,000.00	23,000,000.00	
012301300100	PRINTING CORPORATION	3,000,000.00	28,000,000.00	23,000,000.00	
	Rehabilitation/Repairs of Office Building	0.00	10,000,000.00	10,000,000.00	
	Purchase of Security Equipments	0.00	5,000,000.00	5,000,000.00	
	Purcahse of Industrial Equipment	0.00	5,000,000.00	5,000,000.00	
	Purchase of Fire fighting Equipments	0.00	500,000.00	500,000.00	
52010512	Sub total	-	20,500,000.00	20,500,000.00	
014000200100	AUDIT SERVICE BOARD		20,300,000.00	20,300,000.00	
	Construction of Car Porch/Shed		8,000,000.00	8,000,000.00	
	Tree Planting/Landscaping	-	500,000.00	500,000.00	
	Purchase of Security Equipments		5,000,000.00	5,000,000.00	
	Purchase of Fire fighting Equipments	-	500,000.00	500,000.00	
	Purchase of Computers	-	6,000,000.00		
	Purchase of Printers	-	3,000,000.00	6,000,000.00	
		-		3,000,000.00	
	Purchase of Scanners	-	1,000,000.00	1,000,000.00	
	Purchase of Photocopying Machines	-	1,500,000.00	1,500,000.00	
32010601			2,000,000.00	2,000,000.00	
	Safes/File Cabinets/CupBoards	-	8,000,000.00	8,000,000.00	
	Television Sets	-	5,000,000.00	5,000,000.00	
32010608		-	5,000,000.00	5,000,000.00	
	Refrigerators	-	5,000,000.00	5,000,000.00	
	Rugs and Carpets	-	2,000,000.00	2,000,000.00	
32030109	Research and Development	-	5,000,000.00	5,000,000.00	
2	Sub total	-	57,500,000.00	57,500,000.00	
THE REPORT OF THE PROPERTY OF	LOCAL GOVERNMENT PENSION BOARD				
	Construction/Provision of Office Building	-	10,000,000.00	10,000,000.00	
	Purchase of Computers	5,905,000.00	7,000,000.00	1,095,000.00	
32010601		-	2,000,000.00	2,000,000.00	
32010602	Tables	-	2,000,000.00	2,000,000.00	
	Sub total	5,905,000.00	21,000,000.00	15,095,000.00	
016101000100	YOBE STATE AIDS CONTROL AGENCY (YOSACA)				
32030115	Counterpart Fund	-	5,000,000.00	5,000,000.00	
	Sub total	0.00	5,000,000.00	5,000,000.00	
016103700100	PILGRIMS WELFARE COMMISSION				
32010101	Construction/Provision of Office Building	0.00	100,000,000.00	100,000,000.00	
32010119	Wall Fencing	0.00	9,000,000.00	9,000,000.00	
32010129	Tree Planting/Landscaping	0.00	5,000,000.00	5,000,000.00	

32010405	Purchase of Motor Vehicle		0.00	7,478,000.00	7,478,000.00	
32010501	Purchase of Computers		0.00	3,522,000.00	3,522,000.00	
	Sub total			125,000,000.00	125,000,000.00	
	Total Administration Sector		10,905,000.00	391,000,000.00	380,095,000.00	
	List of MDA: Economic Sector	Ref.Note	Actual	Total Budget	Variance	Remarks
	MODERN ABATTOIR					
	Rehabilitation/Repairs of Water Facilities		0.00	15,000,000.00	15,000,000.00	
32010322	Spare Parts and Tools		0.00	4,000,000.00	4,000,000.00	
	Sub total		-	19,000,000.00	19,000,000.00	
	PILOT LIVESTOCK					
32010106	Construction/Provision of Hospitals/Health Centres		0.00	5,000,000.00	5,000,000.00	
32010214	Boreholes and other Water Facilities		0.00	10,000,000.00	10,000,000.00	
32010903	Wildlife Conservation		0.00	7,000,000.00	7,000,000.00	
32030109	Research and Development		0.00	4,000,000.00	4,000,000.00	
	Sub total		-	26,000,000.00	26,000,000.00	
021510200100	AGRICULTURAL DEV. PROGRAMME					
32010226	Industrial Pollution control		0.00	8,000,000.00	8,000,000.00	
32010307	Purchase of Agricultural Equipment		0.00	5,000,000.00	5,000,000.00	
	Purchase of Diving Equipment		0.00	3,000,000.00	3,000,000.00	
	Spare Parts and Tools		0.00	15,000,000.00	15,000,000.00	
32010501	Purchase of Computers		0.00	2,750,000.00	2,750,000.00	
	Purchase of Printers		0.00	500,000.00	500,000.00	
32010508	Purchase of Projectors		0.00	500,000.00	500,000.00	
	Rehabilitation/Repairs of Electricity		0.00	250,000.00	250,000.00	
	Research and Development		0.00	3,000,000.00	3,000,000.00	
AC SOL UNDERSON ROLE SOLET UNDER SALESAN	Counterpart Fund		0.00	10,000,000.00	10,000,000.00	
	Sub total		-	48,000,000.00	48,000,000.00	
				,	,,	
022000800100	YOBE STATE INTERNAL REVENUE SERVICE					
32010107	Rehabilitation/Repairs of Office Building		0.00	160,000,000.00	160,000,000.00	
32010501	Purchase of Computers		0.00	5,000,000.00	5,000,000.00	
	Purchase of Printers		0.00	5,000,000.00	5,000,000.00	
14000-00040 10000-0000000-4000-00	Purchase of Photocopying Machines		0.00	3,000,000.00	3,000,000.00	
	Safes/File Cabinets/CupBoards		0.00	3,000,000.00	3,000,000.00	
	Television Sets		0.00	2,000,000.00	2,000,000.00	
	Air-Conditioners		0.00	2,500,000.00	2,500,000.00	
154.0221102 1.6.000 1.6.004 1.6.2004	Refrigerators		0.00	2,500,000.00	2,500,000.00	
	Research and Development		0.00	3,000,000.00	3,000,000.00	
52050105	Sub total		-	186,000,000.00	186,000,000.00	
022205100100	SMALL SCALE INDUSTRIES			100,000,000.00	100,000,000.00	
	Purcahse of Industrial Equipment		39,217,200.00	184,821,000.00	145,603,800.00	

32010312	Purchase of Fire fighting Equipments	0.00	500,000.00	500,000.00	
	Purchase of Computers	0.00	1,000,000.00	1,000,000.00	
32010501		0.00	1,000,000.00	1,000,000.00	
	Counterpart Fund	0.00	10,000,000.00	10,000,000.00	
52030115	Sub total	39,217,200.00	197,321,000.00	158,103,800.00	
022205200100	NE MERINE SECONDERNE	35,217,200.00	197,521,000.00	138,103,800.00	
The second construction of the second second second	Rehabilitation/Repairs of Residential Building	6,000,000.00	12,000,000.00	6,000,000.00	
	Construction of Toilet	0.00	2,000,000.00	2,000,000.00	
	Wall Fencing	0.00	1,500,000.00		
	Tree Planting/Landscaping	0.00	1,000,000.00	1,500,000.00	
	Rehabilitation/Repairs of Power Generating Plants	0.00		1,000,000.00	
			500,000.00	500,000.00	
	Alternative Energy	0.00	1,000,000.00	1,000,000.00	
32010611	Beds & Beddings	0.00	2,000,000.00	2,000,000.00	
	Sub total	6,000,000.00	20,000,000.00	14,000,000.00	
	PRE-STRESS CONCRETE POLE INDUSTRY		185 tool waterbland distanticity replace		
	Rehabilitation/Repairs of Office Building	0.00	25,000,000.00	25,000,000.00	
32010301	Trucks/Tankers/Tractors/Bull Dozers etc.	0.00	70,000,000.00	70,000,000.00	
	Sub total	-	95,000,000.00	95,000,000.00	
	RURAL ELECTRIFICATION BOARD				
	Electricity Transmission Network	7,949,639,624.48	7,951,000,000.00	1,360,375.52	
	Purchase of Power Plants	147,747,000.00	250,000,000.00	102,253,000.00	
32010305	Purchase of Power Generating Set	167,700,000.00	169,000,000.00	1,300,000.00	
	Sub total	8,265,086,624.48	8,370,000,000.00	104,913,375.52	
	YOBE ROAD TRAFFIC MANAGEMENT AGENCY (YOROTA)				
32010116	Construction of Car Porch/Shed	0.00	8,000,000.00	8,000,000.00	
32010119	Wall Fencing	0.00	7,000,000.00	7,000,000.00	
32010216	Boundary Pillars/right of ways/road signs	9,000,000.00	10,000,000.00	1,000,000.00	
32010223	Construction/Provision of ICT Infrastructure	0.00	5,000,000.00	5,000,000.00	
32010301	Trucks/Tankers/Tractors/Bull Dozers etc.	73,508,177.05	82,000,000.00	8,491,822.95	
32010312	Purchase of Fire fighting Equipments	0.00	3,000,000.00	3,000,000.00	
32010405	Purchase of Motor Vehicle	0.00	8,000,000.00	8,000,000.00	
32010501	Purchase of Computers	2,687,500.00	5,000,000.00	2,312,500.00	
32010505	Purchase of Photocopying Machines	0.00	5,000,000.00	5,000,000.00	
32010601		0.00	5,000,000.00	5,000,000.00	
	Sub total	85,195,677.05	138,000,000.00	52,804,322.95	
023400400100	YOBE ROAD MAINTENANCE AGENCY (YORMA)				
	Rehabilitation/Repairs of Roads	342,397,705.06	400,000,000.00	57,602,294.94	
	Sub total	342,397,705.06	400,000,000.00	57,602,294.94	
025000000000	FISCAL RESPONSIBILITY BOARD				
	Research and Development		2,000,000.00	2,000,000.00	
an other monancial increase 10039333	Sub total	-	2,000,000.00	2,000,000.00	
	YOBE STATE WATER CORPORATION				

32010107	Rehabilitation/Repairs of Office Building		14,770,426.00	17,000,000.00	2,229,574.00	
	Water Distribution Network		0.00	40,000,000.00	40,000,000.00	
	Boreholes and other Water Facilities		1,451,472,990.80	1,453,000,000.00	1,527,009.20	
	Rehabilitation/Repairs of Elecricity		0.00	15,000,000.00	15,000,000.00	
	Rehabilitation/Repairs of Water Facilities		52,260,500.00	300,000,000.00	247,739,500.00	
	Trucks/Tankers/Tractors/Bull Dozers etc.		0.00	50,000,000.00	50,000,000.00	
AREA: IPARET DESCENT DESCENT DE	Purchase of Power Generating Set		0.00	60,000,000.00	60,000,000.00	-
5000-50000-5000	Water Supply Equipment		32,500,000.00	200,000,000.00	167,500,000.00	
	Purchase of Electrical Equipment		4,800,000.00	20,000,000.00	15,200,000.00	-
	Rehabilitation/Repairs of Power Generating Plants		0.00	10,000,000.00	10,000,000.00	
	Spare Parts and Tools		0.00	20,000,000.00	20,000,000.00	
32010406			0.00	3,000,000.00	3,000,000.00	
	Sub total		1,555,803,916.80	2,188,000,000.00	632,196,083.20	
025300700100					,,	
	Purchase of Fire fighting Equipments		0.00	130,000,000.00	130,000,000.00	
32010601			0.00	6,500,000.00	6,500,000.00	
32010602			0.00	6,500,000.00	6,500,000.00	
	Sub total		-	143,000,000.00	143,000,000.00	
025301000100	HOUSING & PROPERTY DEV. CORPORATION					
	Construction/Provision of Residential Buildings		460,181,186.84	1,000,000,000.00	539,818,813.16	
	Sub total		460,181,186.84	1,000,000,000.00	539,818,813.16	
026000300100	YOBE STATE GEOGRAPHIC INFORMATION SYSYEM (YO	GIS)				
32010111	Acquisition of Land		32,272,749.00	500,000,000.00	467,727,251.00	
32010308	Surveying Equipment		97,738,500.15	200,000,000.00	102,261,499.85	
32010501	Purchase of Computers		0.00	20,000,000.00	20,000,000.00	
32030119	Maps, Survey and Design		0.00	50,000,000.00	50,000,000.00	
	Sub total		130,011,249.15	770,000,000.00	639,988,750.85	
	Total Economic Sector		10,883,893,559.38	13,602,321,000.00	2,718,427,440.62	
	List of MDA: Law and Justice Sector	Ref.Note	Actual	Total Budget	Variance	Remarks
032605100100						
	Construction/Provision of Office Building		50,000,000.00	200,000,000.00	150,000,000.00	
32010102	Construction/Provision of Residential Buildings		50,000,000.00	150,000,000.00	100,000,000.00	
32010107	Rehabilitation/Repairs of Office Building		0.00	150,000,000.00	150,000,000.00	
	Wall Fencing		50,000,000.00	70,000,000.00	20,000,000.00	
	Tree Planting/Landscaping		0.00	10,000,000.00	10,000,000.00	
	Boreholes and other Water Facilities		0.00	8,000,000.00	8,000,000.00	
	Purchase of Power Generating Set		0.00	40,000,000.00	40,000,000.00	
32010405	Purchase of Motor Vehicle		0.00	40,000,000.00	40,000,000.00	
32010501	Purchase of Computers		0.00	6,000,000.00	6,000,000.00	
22010601	Chairs		0.00	5,000,000.00	5,000,000.00	
32010601					, ,	

32010603	Safes/File Cabinets/CupBoards		0.00	5,000,000.00	5,000,000.00	
	Air-Conditioners		0.00	4,000,000.00	4,000,000.00	
32010608			0.00	4,000,000.00	4,000,000.00	
52010000	Sub total		218,607,819.00	762,000,000.00	543,392,181.00	
032605300100	SHARIA COURT OF APPEAL			, 02,000,000,00	510,002,102.00	
	Construction/Provision of Office Building		25,000,000.00	160,000,000.00	135,000,000.00	
-	Construction/Provision of Residential Buildings		0.00	180,000,000.00	180,000,000.00	
	Rehabilitation/Repairs of Office Building		17,500,000.00	98,200,000.00	80,700,000.00	
	Rehabilitation/Repairs of Residential Building		0.00	20,000,000.00	20,000,000.00	
	Acquisition of Office Building		0.00	80,000,000.00	80,000,000.00	
	Construction of Car Porch/Shed		0.00	9,500,000.00	9,500,000.00	
	Construction of Mosque		5,000,000.00	11,000,000.00	6,000,000.00	
	Purchase of Power Generating Set		25,000,000.00	33,800,000.00	8,800,000.00	2 G
	Purchase of Motor Vehicle		0.00	15,000,000.00	15,000,000.00	
AND COMPANY OF COMPANY	Purchase of Computers		10,000,000.00	15,800,000.00	5,800,000.00	
32010601	The state of freedom and the state of the state stat		0.00	33,500,000.00	33,500,000.00	
32010602			3,500,000.00	10,000,000.00	6,500,000.00	
	Television Sets		8,000,000.00	18,200,000.00	10,200,000.00	2
	Air-Conditioners		5,000,000.00	10,000,000.00	5,000,000.00	c
	Rugs and Carpets		1,000,000.00	5,000,000.00	4,000,000.00	
	Sub total		100,000,000.00	700,000,000.00	600,000,000.00	
	Total Law and Justice Sector		318,607,819.00	1,462,000,000.00	1,143,392,181.00	
						-
-	Lis of MDA: Regional Sector	Ref.Note	Actual	Total Budget	Variance	Remarks
			-	-	-	
-	List of MDA: Social Sector	Ref.Note	Actual	Total Budget	Variance	Remarks
051700300100	STATE UNIVERSAL BASIC EDUCATION BOARD					
32030115	Counterpart Fund		946,646,664.48	950,000,000.00	3,353,335.52	
	Sub total		946,646,664.48	950,000,000.00	3,353,335.52	
051700800100	LIBRARY BOARD					
32010305	Purchase of Power Generating Set		0.00	5,350,000.00	5,350,000.00	
32010319	Library Books/Equipment		0.00	14,650,000.00	14,650,000.00	
	Sub total		-	20,000,000.00	20,000,000.00	
051701000100	AGENCY FOR MASS EDUCATION					9
22010100			0.00	5,000,000.00	5,000,000.00	
32010103	Rehabilitation/Repairs of School Building		0.00	3,000,000.00 [		
	Rehabilitation/Repairs of School Building Waste Disposal Equipment		0.00	4,000,000.00	4,000,000.00	
32010215						
32010215 32010317	Waste Disposal Equipment		0.00	4,000,000.00	4,000,000.00	
32010215 32010317	Waste Disposal Equipment Teaching & Learning Equipment		0.00	4,000,000.00 10,000,000.00	4,000,000.00 10,000,000.00	
32010215 32010317 32030109	Waste Disposal Equipment Teaching & Learning Equipment Research and Development		0.00 0.00 0.00	4,000,000.00 10,000,000.00 2,000,000.00	4,000,000.00 10,000,000.00 2,000,000.00	
32010215 32010317 32030109 051703100100	Waste Disposal Equipment Teaching & Learning Equipment Research and Development Sub total		0.00 0.00 0.00	4,000,000.00 10,000,000.00 2,000,000.00	4,000,000.00 10,000,000.00 2,000,000.00	

32010601	Chairs	0.00	4,000,000.00	4,000,000.00	
	Sub total	-	45,800,000.00	45,800,000.00	
051705400100	TEACHING SERVICE BOARD				
32010317	Teaching & Learning Equipment	35,811,240.00	50,000,000.00	14,188,760.00	
32010601	Chairs	0.00	20,000,000.00	20,000,000.00	
32010603	Safes/File Cabinets/CupBoards	0.00	10,000,000.00	10,000,000.00	
32030109	Research and Development	0.00	12,000,000.00	12,000,000.00	
	Sub total	35,811,240.00	92,000,000.00	56,188,760.00	
051705500100	SCIENCE & TECHNICAL EDUCATION BOARD				
32010109	Rehabilitation/Repairs of School Building	0.00	50,000,000.00	50,000,000.00	
32010317	Teaching & Learning Equipment	0.00	10,000,000.00	10,000,000.00	
32010322	Spare Parts and Tools	0.00	5,000,000.00	5,000,000.00	
	Sub total	-	65,000,000.00	65,000,000.00	
051705600100	SCHOLARSHIP BOARD				
32010501	Purchase of Computers	0.00	1,000,000.00	1,000,000.00	
32010601	Chairs	0.00	1,000,000.00	1,000,000.00	
	Sub total	-	2,000,000.00	2,000,000.00	
056301800100	STATE POLYTECHNIC GEIDAM				
32010101	Construction/Provision of Office Building	-	100,000,000.00	100,000,000.00	
32010107	Rehabilitation/Repairs of Office Building	-	100,000,000.00	100,000,000.00	
	Sub total	-	200,000,000.00	200,000,000.00	
056302100100	YOBE STATE UNIVERSITY				
32010101	Construction/Provision of Office Building	270,810,293.30	310,000,000.00	39,189,706.70	
United formation formation	Construction/Provision of School Building	140,000,000.00	140,000,000.00	=	
32010107	Rehabilitation/Repairs of Office Building	0.00	10,000,000.00	10,000,000.00	
	Construction/Provision Sporting & Gaming Facilities	0.00	10,000,000.00	10,000,000.00	
	Electricity Transmission Network	0.00	10,000,000.00	10,000,000.00	
32010301	Trucks/Tankers/Tractors/Bull Dozers etc.	0.00	15,000,000.00	15,000,000.00	
32010601		40,000,000.00	40,000,000.00		
32010904	Laboratory/Medical Equipment	30,000,000.00	30,000,000.00	-	
32030109	Research and Development	119,445,153.25	121,000,000.00	1,554,846.75	
	Sub total	600,255,446.55	686,000,000.00	85,744,553.45	
	UMAR SULEIMAN COLLEGE OF EDUCATION GASHUA				
	Construction/Provision of School Building	0.00	50,000,000.00	50,000,000.00	
	Rehabilitation/Repairs of Residential Building	0.00	10,000,000.00	10,000,000.00	
	Teaching & Learning Equipment	0.00	10,000,000.00	10,000,000.00	
32010601	Chairs	0.00	10,000,000.00	10,000,000.00	
32010602	Tables	0.00	5,000,000.00	5,000,000.00	
32010603	Safes/File Cabinets/CupBoards	0.00	5,000,000.00	5,000,000.00	
	Sub total	-	90,000,000.00	90,000,000.00	

056306600100	COLLAGE OF ADMINISTRATION, MANAGEMENT & TECH	NOLOGY (CAMTech)		[	
	Construction/Provision of Office Building	0.00	6,410,000.00	6,410,000.00	
	Construction/Provision of School Building	0.00	65,000,000.00	65,000,000.00	
	Rehabilitation/Repairs of Office Building	0.00	20,000,000.00	20,000,000.00	
	Construction/Provision of Libraries	0.00	50,000,000.00	50,000,000.00	
	Teaching & Learning Equipment	40,000,000.00	40,000,000.00	-	
32010601		12,000,000.00	12,590,000.00	590,000.00	
32010602	Tables	0.00	3,000,000.00	3,000,000.00	
32010904	Laboratory/Medical Equipment	0.00	5,000,000.00	5,000,000.00	
32030109	Research and Development	0.00	8,000,000.00	8,000,000.00	
	Sub total	52,000,000.00	210,000,000.00	158,000,000.00	
056306700100	COLLEGE OF AGRIC GUJBA				
32010109	Rehabilitation/Repairs of School Building	0.00	5,000,000.00	5,000,000.00	
	Purchase of Agricultural Equipment	0.00	50,500,000.00	50,500,000.00	
32010319	Library Books/Equipment	7,646,706.00	10,000,000.00	2,353,294.00	
32010601		0.00	7,000,000.00	7,000,000.00	
32010602		0.00	5,500,000.00	5,500,000.00	
	Sub total	7,646,706.00	78,000,000.00	70,353,294.00	
056306800100	COLLEGE OF LEGAL AND ISLAMIC STUDIES				
32010319	Library Books/Equipment	30,000,000.00	30,000,000.00	E	
32010601	Chairs	14,306,232.50	20,000,000.00	5,693,767.50	
32010904	Laboratory/Medical Equipment	0.00	30,000,000.00	30,000,000.00	
32030109	Research and Development	0.00	40,000,000.00	40,000,000.00	
	Sub total	44,306,232.50	120,000,000.00	75,693,767.50	
052100200100	YOBE STATE CONTRIBUTORY HEALTHCARE MANAGEME	NT AGENCY			
32030115	Counterpart Fund	0.00	80,000,000.00	80,000,000.00	
	Sub total	-	80,000,000.00	80,000,000.00	
052100300100	PRIMARY HEALTH CARE MANAGEMENT BOARD				
32010101	Construction/Provision of Office Building	0.00	60,000,000.00	60,000,000.00	
32010104	Other Storage Facilities	0.00	25,000,000.00	25,000,000.00	
32010106	Construction/Provision of Hospitals/Health Centres	0.00	100,000,000.00	100,000,000.00	
32010601	Chairs	0.00	10,000,000.00	10,000,000.00	
32010611	Beds & Beddings	0.00	25,000,000.00	25,000,000.00	
32010904	Laboratory/Medical Equipment	0.00	50,803,000.00	50,803,000.00	
32030115	Counterpart Fund	31,465,593.03	220,000,000.00	188,534,406.97	
	Sub total	31,465,593.03	490,803,000.00	459,337,406.97	
052102600100	YOB STATE UNIVERSITY TEACHING HOSPITAL				
32010101	Construction/Provision of Office Building	-	50,000,000.00	50,000,000.00	
32010106	Construction/Provision of Hospitals/Health Centres	11,645,789.50	140,000,000.00	128,354,210.50	
	Purchase of Motor Vehicle	-	50,000,000.00	50,000,000.00	
32010606	Air-Conditioners	-	10,000,000.00	10,000,000.00	
	Refrigerators	-	3,568,000.00	3,568,000.00	

32010611	Beds & Beddings	-	5,000,000.00	5,000,000.00	
	Purchase of Cushions	_	10,000,000.00	10,000,000.00	
	Laboratory/Medical Equipment	23,000,000.00	50,000,000.00	27,000,000.00	
	Sub total	34,645,789.50	318,568,000.00	283,922,210.50	
052110200100	HOSPITAL MANAGEMENT BOARD				
	Construction/Provision of Office Building	0.00	133,922,793.68	133,922,793.68	
	Construction/Provision of Hospitals/Health Centres	0.00	10,000,000.00	10,000,000.00	
32010108	Rehabilitation/Repairs of Residential Building	0.00	78,330,550.94	78,330,550.94	
32010110	Rehabilitation/Repairs of Hospital Building	0.00	141,281,655.38	141,281,655.38	
32010129	Tree Planting/Landscaping	0.00	5,000,000.00	5,000,000.00	
32010601		0.00	5,000,000.00	5,000,000.00	
32010604	Television Sets	0.00	3,000,000.00	3,000,000.00	
32010606	Air-Conditioners	0.00	5,250,000.00	5,250,000.00	
32010609	Ceiling Fans	0.00	2,100,000.00	2,100,000.00	
	Refrigerators	0.00	2,000,000.00	2,000,000.00	
	Beds & Beddings	0.00	10,000,000.00	10,000,000.00	
32010612	Rugs and Carpets	0.00	10,000,000.00	10,000,000.00	
32010615	Purchase of Cushions	0.00	6,250,000.00	6,250,000.00	
32030109	Research and Development	0.00	15,000,000.00	15,000,000.00	
	Sub total	-	427,135,000.00	427,135,000.00	
	SHEHU SULE COLLAGE OF NURSING & MIDWIFERY DAMATU	JRU			
	Construction/Provision of School Building	114,225,000.00	114,642,000.00	417,000.00	
	Rehabilitation/Repairs of School Building	28,587,969.02	30,000,000.00	1,412,030.98	
	Tree Planting/Landscaping	7,599,640.00	12,000,000.00	4,400,360.00	
	Purchase of Fire fighting Equipments	0.00	8,000,000.00	8,000,000.00	
32010601		0.00	5,000,000.00	5,000,000.00	
32010602		0.00	5,000,000.00	5,000,000.00	
	Sub total	150,412,609.02	174,642,000.00	24,229,390.98	
263 X 2 6 80 563 X 2	COLLAGE OF HEALTH SCIENCE & TECHNOLOGY NGURU				
	Rehabilitation/Repairs of Office Building	0.00	68,000,000.00	68,000,000.00	
	Purchase of Sporting & Gaming Equipment	0.00	18,760,000.00	18,760,000.00	
32010601		0.00	10,000,000.00	10,000,000.00	
32010904	Laboratory/Medical Equipment	1,562,020.00	5,000,000.00	3,437,980.00	
The second second	Sub total	1,562,020.00	101,760,000.00	100,197,980.00	
	DRUGS AND MEDICAL CONSUMABLES MGT AGENCY			the supervised and the sector of the sector	
32010601			2,000,000.00	2,000,000.00	
32010602			4,000,000.00	4,000,000.00	
32010608			20,000,000.00	20,000,000.00	
	Sub total		26,000,000.00	26,000,000.00	
	AFFORESTATION PROJECT			0.000.000	
	Purchase of Power Generating Set	0.00	2,000,000.00	2,000,000.00	
32010501	Purchase of Computers	0.00	2,000,000.00	2,000,000.00	

	Sub total	-	4,000,000.00	4,000,000.00	
053501600100	ENVIRONMENT PROTECTION AGENCY				
32010301	Trucks/Tankers/Tractors/Bull Dozers etc.	0.00	147,600,000.00	147,600,000.00	
32010315	Purchase of Sanitary Equipment	0.00	35,000,000.00	35,000,000.00	
32010322	Spare Parts and Tools	0.00	10,000,000.00	10,000,000.00	
	Sub total	-	192,600,000.00	192,600,000.00	
053505600100	NEAZADP				
32010226	Industrial Pollution control	0.00	20,000,000.00	20,000,000.00	
32010305	Purchase of Power Generating Set	0.00	10,000,000.00	10,000,000.00	
32010601	Chairs	0.00	2,500,000.00	2,500,000.00	
32010602	Tables	0.00	2,500,000.00	2,500,000.00	
	Sub total	-	35,000,000.00	35,000,000.00	
	Total Social Sector	1,904,752,301.08	4,430,308,000.00	2,525,555,698.92	
	Total Details of Capital Expenditures of Parastatals	13,118,158,679.46	19,885,629,000.00	6,767,470,320.54	

13	CLOSING CASH BOOK BALANCE OF TREASURY OFFICE		2022	2021	REMARKS
211	RECURRENT CASH AND BANK BALANCES HQTRS	NOTE	N	N	
005	KEYSTONE BANK YBSG ACCT		7,366,237.33	1,220,089.46	
007	UNITY BANK (IGR ACCT)		1,383,753.94	1,383,753.94	
009	ACCESS BANK VAT ACCT		6,956,329.72	6,956,329.72	
010	ACCESS BANK YOBE STATE IGR		46,743,771.87	167,698,269.88	
011	FIDILITY BANK EXPENDITURE		6,960,502.89	19,357,392.89	
012	ZENITH BANK PLC YOBE STATE GOVERNMENT IGR ACCOUN	Т	165,235,269.53	-	
013	UBA BANK SALARY ACCT (OAG)		65,489,999.69	136,780,222.53	
019	SKYE BANK (RECURRENT EXPENDITURE ACCOUNT)		213,285,417.67	11,900,283.48	
028	UBA YBSG EXPT ACCOUNT		503,366.81	503,366.81	
035	FCMB (PENSION & GRATUITY)		15,027,315.55	11,062,623.92	
036	FIDILITY BANK (CONTRACT LIABILITY ACCT)		542,354.10	542,354.10	
038	UBA VAT ACCOUNT		5,148,280.90	5,990,342.11	
040	FIDELITY BANK (STABILIZATION ACCT)		650,987.59	650,987.59	
041	FIDELITY BANK (STATUTORY ACCT)		227,307.40	227,307.40	
042	FIDELITY BANK (YOBE STATE PUBLIC OFFICE HOLDERS ACCT	)	295,900,158.79	69,620,955.13	
045	YOBE STATE STAFF FURNITURE LOAN REVOLVING ACCT		14,480,609.23	125,504,387.61	
046	KEYSTONE BANK (SURE-P ACCOUNT)		5,463.42	5,463.42	
047	ECO BANK FUNE LOCAL GOVT COUNCIL		664,747.40	664,747.40	
048	SKYE BANK KARASUWA LOCAL GOVT COUNCIL		19,622.01	19,622.01	
049	SKYE BANK YUNUSARI LOCAL GOVT COUNCIL		187,544.73	187,544.73	
051	FIDELITY BANK C G S 2009 PROJECT (CONDITIONAL GRANT)		48,805.03	48,805.03	
052	FIDELITY BANK YOBE STATE CGS 2011 PROJECT A/C		25,607.22	25,607.22	
053	SKYE BANK NANGERE GCS LG SPECIAL PROJEC		14,578.91	14,578.91	
054	SKYE BANK GEIDAM GCS LG SPECIAL PROJECT		80,798.24	80,798.24	
055	SKYE BANK Bank YUSUFARI GCS LG SPECIAL PROJE		28,366.73	28,366.73	

056	SKYE BANK Bank TARMUWA GCS LG SPECIAL PROJEC	19.355.93	19,355.93	
	GTB Plc YBSG Stabilisation Account	19,926,837.96	19,594,637.92	
	Manager Access Bank Plc YBSG Special ECA Account	267,110,339.09	461,432,871.88	
	Manager Skye Bank YBSG CGS MDG 2015 Project Acct	2,523.35	2,523.35	
	UBA Plc Yobe State Government TSA Account	554,806,520.96	6,460,689,769.35	
	FIDELITY BANK PLC CONSOLIDATED DEBT SERVICE	369,050.10	369,050.10	
	FIDELITY BANK PLC BUDGET SUPPORT FACILITY	6,593,636.01	6,593,636.01	
	FIDELITY BANK PLC SPECIAL AIRPORT ACCOUNT	9,656,257.44	9,656,257.44	
	ACCESS BANK CACs ACCOUNT (FERTILIZER)	47,704,457.50	250,976,562.75	
	ACCESS BANK TSA ACCOUNT	5,430,915.82	9,642,742.76	
	UBA PLC Covid-19 Support Account	43,167.20	43,167.20	
	Zenith Bank PLC Const. of 3600 Housing Units Project Acct.	496,254.81	460,677,441.65	
	Access Bank PLC Covid-19 Support Account	200,000.00	200,000.00	
	Heritage Bank PLC Yobe State Government Account	3,470,391.02	3,386,241.27	
	UBA PLC COVID-19 Facility Account	43,311,234.10	857,035,770.96	
	GTBank plc Ecological Fund Account	136,528,556.68	276,650,054.40	
	Heritage Bank PLC Yobe State Project Account	1,073,386,121.48	-	
	UBA PLC Yobe State Sub-CRF N-CARE Account	894,800.00	-	
	Cash Book Balances held by AG	3,016,927,616.15	9,377,444,283.23	
	CLOSING CASH BOOK BALANCE OF MINISTRIES,			
14	DEPARTMENTS ( BY SECTOR)	2022	2021	
	Administrative Sector			
011100100100	Government House	400.00	-	
011100100200	Deputy Governor's Office	-	-	
011100300100	Special Adviser on Budget			
011100300200		4,715.50	4,811.50	
011100200200	Special Adviser on Education	-	-	
011100300300	Special Adviser on Education         Special Adviser on Finance	4,715.50 - 1,379.67	4,811.50 - 5,417.67	
011100300400	Special Adviser on Finance	-	-	
011100300400 011100300500	Special Adviser on FinanceSpecial Adviser on JusticeSpecial Adviser on Local Government	- 1,379.67	5,417.67	
011100300400 011100300500	Special Adviser on Finance	- 1,379.67 230.50 1,585.50 99.64	- 5,417.67 441.50	
011100300400 011100300500 011100300600 011100300700	Special Adviser on FinanceSpecial Adviser on JusticeSpecial Adviser on Local GovernmentSpecial Adviser on HousingSpecial Adviser on Politics	- 1,379.67 230.50 1,585.50	- 5,417.67 441.50 1,677.50 264.14 2,030.41	
011100300400 011100300500 011100300600 011100300700	Special Adviser on FinanceSpecial Adviser on JusticeSpecial Adviser on Local GovernmentSpecial Adviser on Housing	- 1,379.67 230.50 1,585.50 99.64	- 5,417.67 441.50 1,677.50 264.14	
011100300400 011100300500 011100300600 011100300700 011100300800 011100300900	Special Adviser on FinanceSpecial Adviser on JusticeSpecial Adviser on Local GovernmentSpecial Adviser on HousingSpecial Adviser on PoliticsSpecial Adviser on SecuritySpecial Adviser on Works	- 1,379.67 230.50 1,585.50 99.64 3,331.95 520.75 1,393.01	- 5,417.67 441.50 1,677.50 264.14 2,030.41 646.50 2,423.01	
011100300400 011100300500 011100300600 011100300700 011100300800 011100300900 011100301000	Special Adviser on FinanceSpecial Adviser on JusticeSpecial Adviser on Local GovernmentSpecial Adviser on HousingSpecial Adviser on PoliticsSpecial Adviser on SecuritySpecial Adviser on WorksSpecial Adviser on Health	- 1,379.67 230.50 1,585.50 99.64 3,331.95 520.75 1,393.01 1,417.07	- 5,417.67 441.50 1,677.50 264.14 2,030.41 646.50 2,423.01 2,408.07	
011100300400 011100300500 011100300600 011100300700 011100300800 011100300900 011100301000 011100301100	Special Adviser on FinanceSpecial Adviser on JusticeSpecial Adviser on Local GovernmentSpecial Adviser on HousingSpecial Adviser on PoliticsSpecial Adviser on SecuritySpecial Adviser on WorksSpecial Adviser on HealthSpecial Adviser on Agric	- 1,379.67 230.50 1,585.50 99.64 3,331.95 520.75 1,393.01 1,417.07 1,311.08	- 5,417.67 441.50 1,677.50 264.14 2,030.41 646.50 2,423.01 2,408.07 2,396.08	
011100300400 011100300500 011100300600 011100300700 011100300800 011100300900 011100301000 011100301100 011100301200	Special Adviser on FinanceSpecial Adviser on JusticeSpecial Adviser on Local GovernmentSpecial Adviser on HousingSpecial Adviser on PoliticsSpecial Adviser on SecuritySpecial Adviser on WorksSpecial Adviser on HealthSpecial Adviser on AgricSpecial Adviser on Religious Affairs	- 1,379.67 230.50 1,585.50 99.64 3,331.95 520.75 1,393.01 1,417.07 1,311.08 439.00	- 5,417.67 441.50 1,677.50 264.14 2,030.41 646.50 2,423.01 2,408.07 2,396.08 19.00	
011100300400 011100300500 011100300600 011100300700 011100300800 011100300900 011100301000 011100301100 011100301200 011100301300	Special Adviser on FinanceSpecial Adviser on JusticeSpecial Adviser on Local GovernmentSpecial Adviser on HousingSpecial Adviser on PoliticsSpecial Adviser on SecuritySpecial Adviser on WorksSpecial Adviser on HealthSpecial Adviser on AgricSpecial Adviser on Religious AffairsSpecial Adviser on Commerce	- 1,379.67 230.50 1,585.50 99.64 3,331.95 520.75 1,393.01 1,417.07 1,311.08 439.00 162.08	- 5,417.67 441.50 1,677.50 264.14 2,030.41 646.50 2,423.01 2,408.07 2,396.08 19.00 89.08	
011100300400 011100300500 011100300600 011100300700 011100300800 011100300900 011100301000 011100301100 011100301200 011100301300 011100301400	Special Adviser on FinanceSpecial Adviser on JusticeSpecial Adviser on Local GovernmentSpecial Adviser on HousingSpecial Adviser on PoliticsSpecial Adviser on SecuritySpecial Adviser on WorksSpecial Adviser on HealthSpecial Adviser on Religious AffairsSpecial Adviser on Commerce	- 1,379.67 230.50 1,585.50 99.64 3,331.95 520.75 1,393.01 1,417.07 1,311.08 439.00 162.08 83.50	- 5,417.67 441.50 1,677.50 264.14 2,030.41 646.50 2,423.01 2,408.07 2,396.08 19.00 89.08 734.50	
011100300400 011100300500 011100300600 011100300700 011100300800 011100300900 011100301000 011100301200 011100301300 011100301400 011100301500	Special Adviser on FinanceImage: Special Adviser on JusticeSpecial Adviser on Local GovernmentImage: Special Adviser on Local GovernmentSpecial Adviser on HousingImage: Special Adviser on PoliticsSpecial Adviser on PoliticsImage: Special Adviser on SecuritySpecial Adviser on WorksImage: Special Adviser on HealthSpecial Adviser on AgricImage: Special Adviser on Religious AffairsSpecial Adviser on CommerceImage: Special Adviser on Water ResourcesSpecial Adviser on Transport and EnergyImage: Special Adviser on Transport and Energy	- 1,379.67 230.50 1,585.50 99.64 3,331.95 520.75 1,393.01 1,417.07 1,311.08 439.00 162.08 83.50 470.18	- 5,417.67 441.50 1,677.50 264.14 2,030.41 646.50 2,423.01 2,408.07 2,396.08 19.00 89.08 734.50 472.68	
011100300400 011100300500 011100300600 011100300700 011100300800 011100301000 011100301100 011100301200 011100301300 011100301400 011100301500 011100301600	Special Adviser on FinanceSpecial Adviser on JusticeSpecial Adviser on Local GovernmentSpecial Adviser on HousingSpecial Adviser on PoliticsSpecial Adviser on SecuritySpecial Adviser on WorksSpecial Adviser on HealthSpecial Adviser on Religious AffairsSpecial Adviser on Commerce	- 1,379.67 230.50 1,585.50 99.64 3,331.95 520.75 1,393.01 1,417.07 1,311.08 439.00 162.08 83.50	- 5,417.67 441.50 1,677.50 264.14 2,030.41 646.50 2,423.01 2,408.07 2,396.08 19.00 89.08 734.50	

011100301800	Special Adviser on Youth and Sport	580.94	366.91	
	Special Adviser on Women Affairs	-	258.32	
	Special Adviser on Economic Development	1,463.36	2,479.86	
	Special Adviser on Land and Solid Minerals	1,467.32	2,432.86	
	Special Adviser on Inter Party Affairs	3,808.41		
	Special Adviser on Social Development	3,275.41	-	
	Special Adviser on Wealth Creation	2,166.75	-	
	Special Adviser on Inter Governmental Affairs	382.68	-	
	Special Adviser on Investment	170.75	-	
	Secretary to the State Government	100.52	-	
	House of Assembly	4,849.50	-	
	House of Assembly Service Commission	77.11	6,616.11	
	Ministry of Home Affairs. Information & Culture	-	-	
	Office of the Head of Service	92.00	-	
	Office of the State Auditor General	728.23	774.49	
WENTER CAN WEARS TRANS TOLDY TOWERRY	Local Government Audit Department	2,714.28	4,310.50	
	Civil Service Commission	-	2,173.50	
014700200100	Local Government Service Commission	415.55	110.27	
014800100100	State Independent Electoral Comm.	1,307.25	1,609.00	
	Ministry of Religious Affairs	475.00	-	
	Ministry of Humanitarian Affairs	1,984.00	7-	
	SUB TOTAL	44,162.99	45,716.96	
	Economic Sector			
021500100100	Ministry of Agriculture & Natural Resources	1,140.89	790.40	
	Ministry of Finance	1,177.24	79.57	
022000700200	Project Financial Management Unit	1,589.53	13,575.53	
022000200100	Debt Management Office	385.78	449.37	
022000100100	Office of the Accountant General	-	-	
022000700100	Ministry of Commerce	2,373.98	(578.33)	
022700100100	Ministry of Wealth Creation, Empowerment	64,092.23	7-	
023400100100	Ministry of Works	1,229.50	4,691.00	
022900100100	Ministry of Transport and Energy	-	-	
023800100100	Ministry of Budget & Economic Development	2,250.00	6,238.75	
025200100100	Ministry of Water Resources	-	-	
025300100100	Ministry of Housing	-	-	
	SUB TOTAL	74,239.15	25,246.29	
	Law and Justice sector			
032600100100	Ministry of Justice	150.00	2,000.00	
031801100100	Judicial Service Commission	-		
	SUB TOTAL	150.00	2,000.00	
	Regional Development sector			
031801100100	SUB TOTAL		2,000.00	

	SUB TOTAL	-	-1	
	Social Service Sector			
051300100100	Ministry of Youths Sports & Social Development	-	530.00	
051400100100	Ministry of Women Affairs	691.50	149.93	
051700100100	Ministry of Basic Education	858.45	21.50	
051700100200	French and Kanuri Center	21.94	21.50	
	Education Resource Centre (ERC)	5,365.20	Ξ.	
051710100100	Ministry of Higher Education	203.86	-	
051710100300	Remidial Program	26.84	516.54	
052100100100	Ministry of Health & Human Services	5,223.53	4,302.15	
053500100100	Ministry of Environment	3,535.48	-	
055100100100	Ministry for Local Govt. & Chieftaincy Affairs	622.25	-	
	SUB-TOTAL	16,549.05	5,541.62	
	Total Details of Cash Book Balances of MDAs	135,101.19	78,504.87	

15 Investment	н	2022	2021	REMARK
Investments in Quoted Companies		419,980,734.67	392,412,509.68	
Investments in unquoted Companies		495,371,123.00	495,371,123.00	
Realizable unquoted Companies Value		-	-	
Total Investments		915,351,857.67	887,783,632.68	

16	Revolving Loan Account		(Other Operating Activities)			
	List the Loans	I	Balance as at 31/12/2022	Additional Loan	Loan Paid Back	Balance as at 31/12/2021
a	Car Loan		395,602,803.25	4,991,480.00	234,065,789.41	624,677,112.66
b	Furniture Loan		372,169,506.71	166,900,000.00	55,916,899.68	261,186,406.39
	Total Revolving Loan		767,772,309.96	171,891,480.00	289,982,689.09	885,863,519.05

# 17 External Loans

					Balance as at
a List of External Loans	J	Balance as at 31/12/2022	Additional Loan	Loan Paid Back	31/12/2021
Public Debt Services		10,098,743,675.15	700,000,000.00	523,255,140.62	10,090,443,369.44
 C DMO N : 8 CDN 24 (42 (2022)					

Source: DMO Abuja & CBN 31/12/2022

18	Internal Loans			2022		2021
						Balance as at
	List of Internal Loans	G1	Balance as at 31/12/2022	Additional Loan	Loan Paid Back	31/12/2021
a	Bailout Facility Principal ( ECA)		8,461,190,283.28	÷.	420,683,545.49	8,881,873,828.77
b	Budget Suport Facility BSF		35,218,159,141.50	15,035,902,285.70	226,592,057.13	20,408,848,912.93
c	Family Home Finance Principal (Infrastructure Loan)		20,957,202,315.50	5,000,000,000.00	-	15,957,202,315.50
d	Contract Financing Principal (Commercial Bank Loan)		3,828,612,199.28	801,474,200.00	9,683,248,641.50	12,710,386,640.78

	Total Loans	87,469,326,486.52	38,834,449,230.72	30,602,922,026.21	79,237,799,282.01
h	SUBEB Commercial Bank Loan	946,646,664.48	946,646,664.48	0.00	-
g	Short term Loan - Repayment	-	17,050,426,080.54	17,050,426,080.54	-
f	UBA/CBN - Principal ()	16,351,814,916.25	-	3,059,256,998.95	19,411,071,915.20
e	CBN Covid 19 Facility - Principal	1,705,700,966.23	-	162,714,702.60	1,868,415,668.83

19	Other Capital Receipt	Actual	Total Budget	Variance	Remarks
14020101	Other Capital Receipts	-	21,177,512,367.00	21,177,512,367.00	
14070101	Extraordinary Items	-	1,872,096,260.00	1,872,096,260.00	
	TOTAL	-	23,049,608,627.00	23,049,608,627.00	

20	CONTINGENT LIABILITES AS AT YEAR END 2022	Amount 2022	Amount 2021
а	Pension and Gratuity Due	4,255,934,276.49	3,220,755,328.74
b	Outstanding Contractors Liabilities	2,794,882.00	2,794,882.00
	Total Contigent Liabilities	4,258,729,158.49	3,223,550,210.74

# Report of the Auditor-General on the Accounts of Government of Yobe State

#### REFERENCE NOTE GOVERNMENT SHARE OF FAAC (STATUTORY REVENUE)

			2022			2021	
		NOTE A	NOTE B i		NOTE A	NOTE B	
CODE	молтн	NET RECEIPT	DEDUCTED AT SOURCE	TOT AL	NET RECEIPT	FOREIGN LOAN DEDUCTED AT SOURCE	TOT AL
		N	N	N	N	N	N
11010101	JANUARY	2,328,465,162.62	888,188,716.22	3,216,653,878.84	2,362,622,277.07	153,706,341.88	2,516,328,618.95
11010101	FEBRUARY	698,260,255.33	888,188,716.22	1,586,448,971.55	2,557,613,198.41	165,860,532.40	2,723,473,730.81
11010101	MARCH	1,320,353,502.48	815,351,719.67	2,135,705,222.15	2,147,293,611.40	165,860,532.40	2,313,154,143.80
1101010 1	APRIL	2,288,418,607.48	896,694,502.00	3,185,113,109.48	2,229,849,542.12	165,860,532.40	2,395,710,074.52
11010101	MAY	1,924,205,327.74	885,688,075.50	2,809,893,403.24	2,593,322,129.31	88,158,924.92	2,681,481,054.23
11010101	JUNE	1,507,841,287.15	885,688,075.50	2,393,529,362.65	2,044,730,818.86	224,011,231.73	2,268,742,050.59
11010101	JULY	2,910,471,461.04	873,572,765.26	3,784,044,226.30	3,112,131,490.76	527,640,259.47	3,639,771,750.23
11010101	AUGUST	4,041,701,747.54	869,973,868.00	4,911,675,615 .54	3,336,763,584.98	527,640,259.47	3,864,403,844.45
11010101	SEPTEMBER	1,932,199,111.75	869,973,868.00	2,802,172,979.75	2,519,016,403.82	536,746,178.24	3,055,762,582.06
11010101	OCTOBER	2,305,659,282.64	704,680,225.60	3,010,339,508.24	3,030,458,598.36	536,746,178.24	3,567,204,776.60
11010101	NOVENBER	1,965,163,326.37	704,680,225.60	2,669,843,551.97	1,444,522,020.22	888,965,515.81	2,333,487,536.03
11010101	DECEMBER	3,471,075,166.61	704,680,225.60	4,175,755,392.21	2,107,698,304.51	888,965,515.80	2,996,663,820.31
	TOT AL	26,693,814,238.75	9,987,360,983.17	36,681,175,221.92	29,486,021,979.82	4,870,162,002.76	34,356,183,982.58

## NOTE: B I 2022

DETAILED DEDUCTIONS AT SOURCE

MONTH	FOREIGN LOAN	BAILOUT LOAN	DCF	FAMILY HOME		CBN TERM LOAN		TOTAL	
WONTH	FOREIGN LOAN	BAILOUT LUAN	BSF	LOAN(INTEREST)	Covid 19	(UBA)	JUDGME NT DEBT	TOTAL	
JANUA RY	54,061,838.01	89,972,595.59	154,908,117.75	186,616,156.67	25,205,335.32	377,424,672.88		888,188,716.22	
FEBRUARY	54,061,838.01	89,972,595.59	154,908,117.75	186,616,156.67	25,205,335.32	377,424,672.88		888,188,716.22	
MARCH	41,513,146.46	89,972,595.59	154,908,117.75	126,327,851.67	25,205,335.32	377,424,672.88		815,351,719.67	
APRIL	41,513,146.46	89,972,595.59	154,908,117.75	196,664,207.50	25,205,335.32	377,424,672.88	11,006,426.50	896,694,502.00	
MAY	41,513,146.46	89,972,595.59	154,908,117.75	196,664,207.50	25,205,335.32	377,424,672.88		885,688,075.50	
JUNE	41,513,146.46	89,972,595.59	154,908,117.75	196,664,207.50	25,205,335.32	377,424,672.88		885,688,075.50	
JULY	41,513,146.46	89,972,595.59	154,908,117.75	184,548,897.26	25,205,335.32	377,424,672.88		873,572,765.26	
AUGUST	41,513,146.46	89,972,595.59	154,908,117.75	180,950,000.00	25,205,335.32	377,424,672.88		869,973,868.00	
SEPTEMBER	41,513,146.46	89,972,595.59	154,908,117.75	180,950,000.00	25,205,335.32	377,424,672.88		869,973,868.00	
OCTOBER	41,513,146.46	89,972,595.59	154,908,117.75	180,950,000.00	25,205,335.32	212,131,030.48		704,680,225.60	
NOVEMBER	41,513,146.46	89,972,595.59	154,908,117.75	180,950,000.00	25,205,335.32	212,131,030.48		704,680,225.60	
DECEMBER	41,513,146.46	89,972,595.59	154,908,117.75	180,950,000.00	25,205,335.32	212,131,030.48		704,680,225.60	
TOT AL	523,255,140.62	1,079,671,147.08	1,858,897,413.00	2,178,851,684.77	302,464,023.84	4,033,215,147.36	11,006,426.50	9,987,360,983.17	

#### NOTE: B 2021 DETAILED DEDUCTION AT SOURCE

MONTH	FOREIGN LOAN	BAILOUT LOAN	BSF	FAMILY HOME LOAN(INTEREST)	Covid 19	SOFTWARE	CBN TERM LOAN (UBA)	TOTAL
JANUA RY	32,801,728.71	-	-	120,127,813.58	-	776,799.59	-	153,706,341.88
FEBRUARY	44,955,919.23	-	-	120,127,813.58	-	776,799.59	-	165,860,532.40
MARCH	44,955,919.23	-	-	120,127,813.58	-	776,799.59	-	165,860,532.40
APRIL	44,955,919.23	-	-	120,127,813.58	-	776,799.59	-	165,860,532.40
MAY	44,955,919.23	-	-	-	42,426,206.10	776,799.59	-	88,158,924.92
JUNE	44,955,919.23	-	-	135,852,306.81	42,426,206.10	776,799.59	-	224,011,231.73
JULY	44,955,919.23	89,972,595.59	154,908,117.75	186,616,156.67	50,410,670.64	776,799.59	-	527,640,259.47
AUGUST	44,955,919.23	89,972,595.59	154,908,117.75	186,616,156.67	50,410,670.64	776,799.59	-	527,640,259.47
SEPTEMBER	54,061,838.01	89,972,595.59	154,908,117.74	186,616,156.67	50,410,670.64	776,799.59	-	536,746,178.24
OCTOBER	54,061,838.01	89,972,595.59	154,908,117.74	186,616,156.67	50,410,670.64	776,799.59	-	536,746,178.24
NOVEMBER	54,061,838.01	89,972,595.59	154,908,117.75	186,616,156.67	25,205,335.32	776,799.59	377,424,672.88	888,965,515.81
DECEMBER	54,061,838.01	89,972,595.59	154,908,117.74	186,616,156.67	25,205,335.32	776,799.59	377,424,672.88	888,965,515.80
TOT AL	563,740,515.36	539,835,573.54	929,448,706.47	1,736,060,501.15	336,905,765.40	9,321,595.08	754,849,345.76	4,870,162,002.76

	NOTE: B ii 2021									
MONTH	PRINCEPANLTRACT FINANCING	INTEREST	TOTAL							
JANUA RY	404,437,400.21	160,914,120.82	565,351,521.03							
FEBRUARY	408,931,857.97	155,733,348.24	564,665,206.21							
MARCH	412,509,044.77	150,062,859.98	562,571,904.75							

# Report of the Auditor-General on the Accounts of Government of Yobe State

TOTAL	6,883,266,151.96	1,988,289,935.04	8,871,556,087.00
DECEMBER	847,582,489.36	164,223,510.40	1,011,805,999.76
NOVEMBER	710,358,875.48	170,381,819.65	880,740,695.13
OCTOBER	707,969,175.12	174,756,451.47	882,725,626.59
SEPTEMBER	680,441,092.79	185,197,747.80	865,638,840.59
AUGUST	671,299,327.21	188,459,691.29	859,759,018.50
JULY	563,802,650.89	162,110,694.73	725,913,345.62
JUNE	477,667,121.84	146,602,513.00	624,269,634.84
MAY	476,548,678.42	156,477,174.80	633,025,853.22
APRIL	521,718,437.90	173,370,002.86	695,088,440.76

NOTE: C

Share of Statutory Allocation - Other Agencies

		:	2022					2021				
MONTH	Exchange Gain	Non Oil Reve nue	Excess Bank Charges Refund	Forex Equalization	Ecological Fund	Total	Exchange Gain	Non Oil Reve nue	Excess Bank Charges Refund	Forex Equalization	Ecological Fund	Total
JANUARY	31,806,423 .19	Non on heve have	Excess bank charges herand	TOTEX Equalization	89,957,362.21	121,763,785.40	23,643,852 .11	Non on heve hae	Neruna	41.986.544.08	Leological Fulla	65,630,396.19
		-					23,043,832 .11				· ·	
FEBRUARY	31,547,857 .30	680,850,990.89	-		63,660,401.16	776,059,249.35	-	-		19,116,461.35	•	19,116,461.35
MARCH		550,337,093.25	50,923,519.88	232,470,444.26	75,636,264.04	909,367,321.43			3,522,818.05	92,766,937.29	65,572,238.06	161,861,993.40
APRIL					88,203,132.26	88,203,132.26	18,506,096 .35		-	245,812,821.94	72,511,517.58	336,830,435.87
MAY			60,536,644.50	136,170,198.18	83,259,699.12	279,966,541.80	13,585,495 .55			181,558,993.37	78,509,575.89	273,654,064.81
JUNE	-		-		72,719,994.65	72,719,994.65	10,380,697 .41	47,032,076.52		521,687,879.60	77,614,629.73	656,715,283.26
JULY	-		-		104,788,917.04	104,788,917.04	23,020,011 .75			41,557,524.67	101,431,156.49	166,008,692.91
AUGUST	-		-		136,015,632.43	136,015,632.43	14,718,594 .19				107,421,852.15	122,140,446.34
SEPTEMBER	-		-	136,170,198.18	81,369,503.48	217,539,701.66	17,243,217 .19		2,741,123.32	340,425,495.44	85,174,530.17	445,584,366.12
OCTOBER			-	408,510,594.53	94,675,849.00	503,186,443.53	18,584,902 .27				99,298,791.10	117,883,693.37
NOVEMBER	34,962,130 .62		-	680,850,990.89	93,757,199.95	809,570,321.46	19,320,057 .80	-		1,021,276,486.33	93,436,174.53	1,134,032,718.66
DECEMBER	43,278,612 .79	-	-		116,834,787.83	160,113,400.62	25,145,233 .40	-	2,981,52 2.53	-	83,763,431.34	111,890,187.27
TOTAL	141,595,023.90	1,231,188,084.14	111,460,164.38	1,594,172,426.04	1,100,878,743.17	4,179,294,441.63	184,148,158.02	47,032,076.52	9,245,463.90	2,506,189,144.07	864,733,897.04	3,611,348,739.55

# NOTE: D

#### Share of Excess Crude Oil (ECA) 2022 AMOUNT 2021 CODE MONTH AMOUNT JANUARY FEBRUARY MARCH 2 APRIL 2 MAY 2 JUNE 2 JULY 2 AUGUST 2 SEPTEMBER OCTOBER 4,705,550,859.39 NOVEMBER DECEMBER 3,539,917,238.33 TOTAL 8,245,468,097.72

#### NOTE: E 11010201 - Value Added Tax Allocation (VAT)

		2022	2021
CODE	MONTH	AMOUNT	AMOUNT
11010203	JANUARY	1,887,413,656.54	1,593,434,877.66
11010203	FEBRUARY	1,825,719,935.93	1,700,740,387.68
11010203	MARCH	1,648,037,797.07	1,522,912,248.82
11010203	APRIL	1,984,410,825.79	1,964,044,516.02
11010203	MAY	1,625,915,786.74	1,642,530,410.89
11010203	JUNE	2,915,471,088.36	1,839,089,454.68
11010203	JULY	1,894,505,369.53	1,563,950,575.53
11010203	AUGUST	1,749,752,498.78	1,393,734,649.5
11010203	SEPTEMBER	2,089,243,719.60	1,651,407,598.85
11010203	OCTOBER	1,936,814,215.98	1,566,810,562.66
11010203	NOVEMBER	2,055,979,946.60	1,592,234,143.72
11010203	DECEMBER	2,070,587,855.94	1,936,640,810.98
	TOTAL	23,683,852,696.86	19,967,530,237.04

NOTE: F

### 20001003 - MISCELLANEOUS EXPENSES

CODES	DESCRIPTION	ACTUAL EXPT	APPROVED BUDGET	VARIANCE
21020101	Non Regular Allowances	67,250,000.00	70,000,000.00	2,750,000.00
22020102	Local Transport And Traveling ( Others)	37,772,000.00	40,000,000.00	2,228,000.00
22020104	International Transport And Traveling(Others)	920,730,921.00	923,000,000.00	2,269,079.00
22020201	Electricity Charges	74,086,268.84	100,000,000.00	25,913,731.16
22020203	Internet Access Charges	1,200,000.00	2,000,000.00	800,000.00
22020406	Other Maintenance Services	22,355,073.00	30,000,000.00	7,644,927.00
22020602	Office Rent	51,214,000.00	70,000,000.00	18,786,000.00
22020701	Financial Consulting	455,299,918.39	603,000,000.00	147,700,081.61
22020702	Information Technology Consulting	6,280,000.00	50,000,000.00	43,720,000.00
22020901	Bank Charges (Other Than Interest)	493,376,689.50	508,000,000.00	14,623,310.50

# Report of the Auditor-General on the Accounts of Government of Yobe State

22021002	Honorarium & Sitting Allowance	958,762,750.00	960,000,000.00	1,237,250.00
22021004	Medical Expenses-Local	105,044,500.00	108,000,000.00	2,955,500.00
22021007	Welfare Packages	68,326,855.06	75,000,000.00	6,673,144.94
	TOTAL	3,261,698,975.79	3,539,000,000.00	277,301,024.21

### NOTE: G

### PUBLIC DEBT SERVICES 2022

CODES	DESCRIPTION	ACTUAL EXPT	APPROVED	VARIANCE	Remarks
22060102	Foreign Interest /Discount - Short Term Borrow	523,255,140.62	565,000,000.00	41,744,859.38	
22060202	Domestic Interest/ Discount - Short Term Borr	8,805,396,764.46	8,900,000,000.00	94,603,235.54	
22060402	Domestic Prciniple - Short Term Borrowings	30,602,922,026.21	30,726,000,000.00	123,077,973.79	
	TOTAL	39, <del>9</del> 31,573,931.29	40,191,000,000.00	259,426,068.71	

NOTE: G 1	
REPAYMENT OF INTERNAL	LOAN

#### Principal Interest Total List of Internal Loans Bailout Facility 420,683,545.49 567,950,685.27 988,634,230.76 Budget Suport Facility (BSF) 226,592,057.13 1,632,305,355.63 1,858,897,412.76 Family Home Finance (Infrastructure Loan) 2,178,851,684.77 2,178,851,684.77 Contract Financing (Commercial Bank Loan) 9,683,248,641.50 2,305,673,171.10 11,988,921,812.60 CBN Covid 19 Facility 162,714,702.60 95,515,845.34 258,230,547.94 UBA/CBN 3,059,256,998.95 1,032,443,360.05 4,091,700,359.00 Short term Loan - Discounted 17,050,426,080.54 992,656,662.30 18,043,082,742.84 8,805,396,764.46 39,408,318,790.67 Total Loans 30,602,922,026.21

NOTE: H INVESTMENT

	SCHEDULE OF O	DUTED INVESTMENT AS AT		nd 2021	
		202		2022	
CODE	NAME OF COMPANY	NO. OF SHARES	VALUE (N)	NO. OF SHARES	VALUE (N)
31090101	Union Bank Pic	3,091,329.00	18,702,540.45	3,091,329.00	19,784,505.60
31090101	Sterling Bank	3,473,246.00	5,209,869.00	3,473,246.00	4,862,544.40
31090101	FLOURMILLS	600.00	5,010.00	600.00	17,040.00
31090101	SCOA	70,447.00	73,264.88	70,447.00	54,811.24
31090101	GTBank	567,927.00	14,084,589.60	567,927.00	13,062,321.00
31090101	NAHCO	315,219.00	1,087,505.55		
31090101	Royal Exchange	70,731.00	14,146.20	70,731.00	74,974.86
31090101	Niger Insurance	281,781.00	56,356.20	281,781.00	43,756.20
31090101	AllCO Insurance	5,553,425.00	3,831,863.25	5,553,425.00	3,276,520.75
31090101	First Bank Plc	7,777,164.00	87,881,953.20	7,777,164.00	84,771,087.60
31090101	Unity Bank	46,925,828.00	23,462,914.00	46,925,828.00	25,809,205.40
31090101	R. T Briscoe	6,791.00	1,358.20	6,791.00	1,765.66
31090101	CONDIL	18,000.00	383,400.00	18,000.00	468,900.00
31090101	FIDELITY BANK	100,000.00	230,000.00	100,000.00	435,000.00
31090101	GLAXOSMITHKKLINE	12,500.00	74,375.00	12,500.00	76,875.00
31090101	UBA	50,000.00	400,000.00	50,000.00	380,000.00
31090101	CADBURY PLC	250,000.00	2,125,000.00	250,000.00	2,975,000.00
31090101	NASCON	750,000.00	9,900,000.00	750,000.00	8,325,000.00
31090101	UNILEVEL	126,380.00	1,693,492.00	126,380.00	1,466,008.00
31090101	LAFARGE AFRICA (WAPCO)	143,009.00	3,539,472.75	143,009.00	3,432,216.00
31090101	VITAFORM	3,009.00	63,189.00	3,009.00	61,534.05
31090101	FORT OIL	5,184.00	69,724.80	5,184.00	95,385.60
31090101	SUNU ASUARANCE	118,000.00	53,100.00	118,000.00	34,220.00
31090101	Dunlop Nig Plc	750,000.00	150,000.00	750,000.00	150,000.00
31090101	Aso Saving Nig Ltd	120,000.00	60,000.00	120,000.00	60,000.00
31090101	Universal Insurance	300,000.00	60,000.00	300,000.00	60,000.00
31090101	Multverse	270,213.00	54,042.60	27,021.00	107,543.58
31090101	Staco	239,940.00	115,171.20	239,940.00	115 171.20
31090101	Access Bank of Nig. Plc	158,370.00	1,441,167.00	158,370.00	1,274,878.50
31090101	Dangote Sugar	4,814,888.00	82,334,584.80	4,814,888.00	77,278,952.40
31090101	Nigerian Exchange group	6,759,326.00	135,186,520.00	6,759,326.00	169,321,116.03
31090101	SFS Real Est. Inv. Trust Fund	1,000.00	67,900.00	1,000.00	77,000.00
31090101	National Aviation Handling			315,219.00	2,017,401.60
	SUB TOTAL	83,124,307.00	392,412,509.68	-	419,980,734.67

SCHEDULE OF UNQOUTED INVESTMENT A	AS AT 31st DECEMBER 2022 and 2021
-----------------------------------	-----------------------------------

			2021			2022	
CODE	NAME OF COMPANY	NO. OF SHARES	VALUE (N)	REALIZABLE VALUE (N)	NO. OF SHARES	NOMINAL VALUE (N)	REALIZABLE VALUE (N)
31090102	Lion of African Insurance Ltd	-	-	-		-	
31090102	Stirling Civil Engineering Ltd		-	-			
31090102	Kaduna Textiles Ltd	7,075,593.00	3,527,796.00	-	7,075,593.00	3,527,796.00	
31090102	Dorman Long Amalgamated Eng	3,304,134.00	1,653,063.00	-	3,304,134.00	1,653,063.00	
31090102	Steyre Nig Ltd	427,545.00	427,545.00	-	427,545.00	427,545.00	
31090102	Savanah Sugar Company Ltd			-			
31090102	Maiduguri Flour Mills Ltd	12,665,775.00	6,332,887.00		12,665,775.00	6,332,887.00	
31090102	Nigerian Technical Company Ltd	-	-	-	-		
31090102	Epic Industrial Trust Ltd		-	-	<b>P</b>		
31090102	Lake Chad Hotel Company Ltd	783,000.00	783,000.00	-	783,000.00	783,000.00	
31090102	Yobe Bricks and Building Materials Ltd	10,000,000.00	10,000,000.00	-	10,000,000.00	10,000,000.00	
31090102	Yobe Investment ans Sec. Ltd.	102,000.00	102,000,000.00	-	102,000.00	102,000,000.00	
31090102	Nguru Oil Mills Ltd, Nguru	128,250.00	128,250.00		128,250.00	128,250.00	
31090102	Nigerian Food Company Ltd.	360,000.00	360,000.00	-	360,000.00	360,000.00	
31090102	Yobe Flour and Food Mills Ltd.	272,295,092.00	272,295,092.00		272,295,092.00	272,295,092.00	
31090102	Polythene and Woven Sack Co. Ltd.	8,000,000.00	8,000,000.00	-	8,000,000.00	8,000,000.00	
31090102	Niger-Delter Power Holding Co. Nig	19,863,490.00	19,863,490.00		19,863,490.00	19,863,490.00	
31090102	Sahel Aluminium	70,000,000.00	70,000,000.00	-	70,000,000.00	70,000,000.00	
	SUB TOTAL		495,371,123.00			495,371,123.00	
	SUMMARY	e de la companya de la	-		<b>5</b> 8	.÷	
	QUOTED INVESTMENT		392,412,509.68			419,980,734.67	
	UNQUOTED INVESTMENT	.÷	495,371,123.00		<b>E</b> 1	495,371,123.00	
	UNQUOTED INVESTMENT REALIZABLE VALUE				201		
	TOTAL	13	887,783,632.68	÷.	<b>.</b>	915,351,857.67	

Source: Yobe Investment Company Ltd

NOTE: I

REVOLVING LOAN ACCOUNTS										
CODE	DESCRIPTION OPENING BAL. DISBURSEMENTS TOTAL REPAYEMNTS CLOSING BAL. REMARKS									
ā	a Car Loan	740,981,670.44	4,991,480.00	745,973,150.44	234,065,789.41	511,907,361.03				
t	Furniture Loan	193,065,322.28	166,900,000.00	359,965,322.28	55,916,899.68	304,048,422.60				
	TOTAL	934,046,992.72	171,891,480.00	1,105,938,472.72	289,982,689.09	815,955,783.63				

NO	TE: J			
REIGN	LOANS	PROFILE	2022	

					FOREIGN LOANS PROF	LE 2022						
NOTE: J						Jan to June	2022 Debt Stock			July to Dec 20	122 Debt Stock	
CREDITORS	LOAN TITLE	Agreement Date	Original Currency	Loan Amount in Original Currency	Total (PR+INT) in Loan Currency	Naira Equivalent of Total Amount Paid	DOD IN USD (\$) Equivalent	DOD IN Naira as at 30/6/2021	Total (PR+INT) in Loan Currency	Equibalent of Debt Service in Naira	DOD in USD	Equibelent of (DOD) as at 31/12/2021
1	Yobe State Health System Dev. IV-AFDF	10/13/2003	USD	2,312,546.40	19,389.40	8,402,202.60	2,092,854.47	867,948,605.80	19,475.40	8,735,690.67	2,081,291.77	933,563,423.43
2	Yobe State Health System Dev. IV-AFDF	10/13/2003	EUR	923,010.90	7,739.00	3,799,307.27	867,819.78	359,902,219.34	7,773.30	3,722,763.96	886,948.69	397,840,836.04
3	Yobe State Community Based Poverty Reduction-IDA	7/18/2001	XDR	9,791,063.70	264,922.50	157,915,003.80	8,336,887.23	3,457,473,872.35	264,020.40	157,601,776.58	8,003,507.53	3,590,018,156.24
4	Yobe State Health System Development-IDA	02-03-03	XDR	1,085,000.00	16,120.70	9,609,226.86	891,209.41	369,602,366.28	30,040.50	17,932,084.68	853,707.3	382,930,405.41
5	Yobe State HIV/AIDS Programme-IDA	12/22/2005	XDR	1,456,292.10	38,454.70	22,922,077.58	679,190.78	281,673,999.41	40,070.70	23,919,414.97	629,669.83	282,438,401.18
6	Yobe State Health System Development Project II (Additional Financing) IDA	7/23/2009	XDR	1,651,658.60	22,082.30	13,162,817.38	1,956,263.29	811,301,510.69	22,166.20	13,231,676.42	1,931,200.75	866,240,096.72
7	Yobe State Third National Fadama Development Project IDA	4/16/2009	XDR	4,818,310.00	64,820.30	38,638,084.42	5,801,083.54	2,405,825,366.36	64,446.00	38,469,770.11	5,727,821.41	2,569,214,294.04
8	Yobe State Community Based Agric & Rural Dev. Project - IFAD XDR	9/16/2002	XDR	2,800,000.00	54,531.40	32,505,076.91	2,466,994.61	1,023,112,003.04	54,469.00	32,514,196.51	2,399,951.09	1,076,498,062.09
	Grand Total					286,953,796.82	23,092,303.11	9,576,839,943.27		296,127,373.90	22,514,198.36	10,098,743,675.15

Source: Debt Management Office, Abuja

#### SFTAS DISCLOSURE NOTE IN STATE AUDITED FINANCIAL STATEMENTS FOR 2022

Yobe State participated in the World Bank assisted States Fiscal Transparency, Accountability and Sustainability Program for Results (SFTAS PforR) having met the Elibility Criteria for 2019 The amount of Grant earned is determined by Disbursement Linked Results achieved by the State as defined in Subsidiary Grant Agreement dated xx-xx-xxxx. The achievement of performance by the State is verified by an Independent Verification Agent. The Program Expenditure Framework for SFTAS Program comprises expenditures incurred in the following budget lines:

2022				2021			2020		2019			2018			
	Personnel	Overheads	Total	Personnel	Overheads	Total									
	N	₩	N	₽	₩	N	₩	₩	₩	₩	₩	₩	N	N	N
Ministry of Finance	534,552,126	243,408,744	777,960,870	575,480,004	243,577,809	819,057,813	579,885,712	179,227,318	759,113,029	527,320,979	192,580,273	719,901,252	500,589,798	167,506,023	668,095,820
Ministry of Budget and Economic Planning	87,427,582	92,942,489	180,370,070	90,286,867	111,448,761	201,735,628	91,046,344	62,390,020	153,436,364	69,429,541	48,718,324	118,147,865	60,750,147	74,070,000	134,820,147
Yobe State Internal Revenue Service	118,202,989	145,388,798	263,591,788	111,966,683	213,622,126	325,588,809	100,441,652	389,024,476	489,466,128	78,874,537	112,141,900	191,016,437	74,052,732	91,490,239	165,542,971
Office of the Accountant General		13,800,000	13,800,000	-	14,100,000	14,100,000	-	13,600,000	13,600,000	-	15,600,000	15,600,000	-	15,600,000	15,600,000
TOTAL	740,182,697	495,540,031	1,235,722,728	777,733,554	582,748,696	1,360,482,250	771,373,707	644,241,814	1,415,615,521	675,625,057	369,040,497	1,044,665,554	635,392,676	348,666,262	984,058,938

The State was found eligible to participate in the Program for 2018 and 2019 for verification and disbursements occurred during the year. Verification and disbursement for 2021 is to occur in 2022. The disbursements below were received as grants from the Federal Government in the State's [Consolidated Revenue Fund] and are reflected in the activity and balances under Note 13.

	2022	2021	2020	2019
Amount earned for 2021 performance (AF)	4,565,985,000	3,441,320,000	2,268,000,000	-
Amount earned for 2019 performance		÷	6,612,000,000	-
TOTAL	4,565,985,000	3,441,320,000	8,880,000,000	121

YOBE STATE GOVERNMENT OF NIGERIA 2022 REPORT ON MONTHLY REVENUE RETURNS PERFORMANCE FOR THE YEAR 2022

ECONOMIC CODE	PARTICULARS	ANNUAL BUDGET	REVENUE THIS MONTH DEC 2022	REVENUE TO DATE (JAN TO DEC. 2022)	% ACHIEVED ON BUDGET	REMARKS
1	REVENUE	163,953,384,000.00	12,104,826,757.33	136,384,290,789.74	83.2	
11	GOVERNMENT SHARE OF FAAC	62,151,484,967.00	9,946,373,887.10	72,789,790,458.13	117.1	
1101	GOVERNMENT SHARE OF FAAC	62,151,484,967.00	9,946,373,887.10	72,789,790,458.13	117.1	
110101	GOVERNMENT SHARE OF FAAC	38,643,642,465.00	4,175,755,392.21	36,681,175,221.92	94.9	
11010101	Statutory Allocation	38,643,642,465.00	4,175,755,392.21	36,681,175,221.92	94.9	
110102	GOVERNMENT SHARE OF VAT	20,525,503,792.00	2,070,587,855.94	23,683,852,696.86	115.4	
11010201	Share Of VAT	20,525,503,792.00	2,070,587,855.94	23,683,852,696.86	115.4	
110103	STATE GOVERNMENT SHARE OF OTHER FAAC REVENUE	2,982,338,710.00	3,700,030,638.95	12,424,762,539.35	416.6	
11010301	Excess Crude	2,982,338,710.00	3,539,917,238.33	8,245,468,097.72	276.5	
11010304	FAAC Special Allocations	-	160,113,400.62	4,179,294,441.63	#DIV/0!	
12	INDEPENDENT REVENUE	21,202,899,033.00	1,211,806,205.75	9,940,554,641.74	46.9	
1201	TAX REVENUE	10,157,631,000.00	491,697,670.36	7,110,551,527.96	70.0	
120101	PERSONAL TAXES	10,157,631,000.00	491,697,670.36	7,110,551,527.96	70.0	
12010101	Pay As You Earn	4,205,000,000.00	443,491,576.66	6,698,593,662.07	159.3	
12010102	Direct Assessment Tax	632,631,000.00	267,300.00	30,468,990.28	4.8	
12010304	Stamp Duty	4,800,000,000.00	315,315.44	4,424,266.34	0.1	
12010311	Withholding Tax	510,000,000.00	47,623,478.26	377,064,609.27		
12010312	Property Tax	10,000,000.00	×	Ξ		
1202	NON-TAX REVENUE	11,045,268,033.00	720,108,535.39	2,830,003,113.78	25.6	
120201	LICENCES - GENERAL	213,582,000.00	16,159,750.00	88,902,136.31	41.6	
12020105	Radio/Television Station Licenses	300,000.00	-	-	0.0	
12020109	Registration Of Voluntary Organizations	125,000.00	45,000.00	301,000.00	240.8	
12020111	Bake House License	900,000.00		-	0.0	
12020114	Cart Licenses	4,100,000.00	-	9,318,200.00	227.3	
12020115	Dane Gun Licenses	500,000.00	-	-	0.0	
12020116	Cattle Dealer Licenses	500,000.00	-	273,000.00	54.6	
12020117	Dried Fish & Meat Licenses	4,300,000.00	-	743,000.00	0.0	
12020118	Pet (Dog) Licenses	27,000.00	-	-	0.0	
12020119	Fishing Permits	1,500,000.00	-	29,500.00	2.0	
12020121	Hunting Permits	250,000.00	-	-	0.0	
12020122	Produce Buying Licenses	740,000.00	-	266,800.00	36.1	

12020126 Tractor Hiring Services	3,000,000.00	-	823,368.00	27.4	
12020128 Borehole/Tube Wells Drilling Licenses	625,000.00	-	-	0.0	
12020130 Cinematograph Licenses	25,000.00	-	-	0.0	
12020132 Motor Vehicle Licenses	149,220,000.00	14,700,000.00	69,530,588.78	46.6	
12020133 Drivers' Licenses	36,200,000.00	1,414,750.00	7,245,679.53	20.0	
12020134 Patent Medicine & Drug Stores Licenses	5,200,000.00	-		0.0	
12020135 Private Schools Licenses	1,270,000.00	-	250,000.00	19.7	
12020136 Health Facilities Licenses	500,000.00	-	=	0.0	
12020137 Trade Permit Licenses	4,300,000.00	-		0.0	
12020149 Animal Import Licenses	-	-	121,000.00	#DIV/0!	
120204 FEES - GENERAL	4,407,220,733.00	606,122,964.37	923,764,744.57	21.0	
12020401 Court Fees	26,242,500.00	694,900.00	7,605,052.68	29.0	
12020410 Electrical Inspectorate Fees	1,000,000.00	-	-	0.0	
12020413 Films Censorship/ Production Fees	7,500,000.00	-	50,000.00	0.7	
12020417 Contractor Registration Fees	52,500,000.00	2,100,000.00	25,230,000.00	48.1	
12020418 Marriage/ Divorce Fees	8,512,000.00	-	41,200.00	0.5	
12020426 Court Summons Fees	47,769,600.00	126,500.00	2,845,032.88	6.0	
12020427 Tender Fees	43,500,000.00	250,000.00	23,890,000.00	54.9	
12020428 Fire Safety Certificate Fees	5,142,500.00	60,000.00	857,000.00	16.7	
12020430 Professional Registration Fees	500,000.00	-	200,000.00	40.0	
12020431 Environmental Impact Assessment Fees	11,730,000.00	511,691.10	1,923,339.38	16.4	
12020436 Bill Board Advertisement Fees	4,400,000.00	-	-	0.0	
12020437 Deeds Registration Fees	5,000,000.00	-	25,027,842.40	500.6	
12020438 Survey/ Planning/ Building Fees	154,017,500.00	-	16,710,608.23	10.8	
12020440 Medical Consultancy Fees	2,340,000.00	-	-	0.0	
12020441 Laboratory Fees	359,653,000.00	-	67,073.85	0.0	
12020442 Association Fees	2,145,000.00	3,000.00	476,929.77	22.2	
12020445 Change Of Ownership Fees	2,812,500.00	-	5,000.00	0.2	
12020446 Agricultural/Veterinary Services Fees	14,996,000.00	-	355,000.00	2.4	
12020447 Land Use Fees	28,450,000.00	3,678,400.00	8,200,400.00	28.8	
12020448 Development Levies	962,868,100.00	40,443,603.78	232,368,620.22	24.1	
12020449 Business/Trade Operating Fees	1,230,911,000.00	1,029,923.30	13,521,732.47	1.1	
12020450 Inspection Fees	26,972,533.00	-	2,273,800.00	8.4	
12020451 Timber & Forest Fees	2,900,000.00	-	360,000.00	12.4	
12020452 School/ Tuition/ Examination Fees	1,395,077,000.00	555,709,946.19	557,693,112.69	0.0	
12020453 Applications Fees	981,000.00	1,415,000.00	1,945,000.00	198.3	

12020454 Parking Fees	200,000.00	-	-	0.0	
12020456 Water Rate/Fees	1,000,000.00	-	1,362,000.00	136.2	
12020457 Abattoir/Slaughter House/Meat Fees	-	100,000.00	221,000.00	#DIV/0!	
12020458 Plot Allocation Fee	100,000.00	-	-	0.0	
12020460 Change Of Purpose Fees	1,000,500.00	-	-	0.0	
12020462 Document Registration Fees	500,000.00	-	-	0.0	
12020465 Affidavits Fees	2,000,000.00	-	305,000.00	15.3	
12020478 Registration Of Adult Education Fees	4,500,000.00	-	-	0.0	
12020486 Gate Fees	-	-	230,000.00	#DIV/0!	
120205 FINES - GENERAL	221,108,000.00	4,346,700.00	33,900,016.37	15.3	
12020501 Court Order Fines	215,908,000.00	4,345,500.00	33,834,671.37	15.7	
12020502 Firewood Trafficking Fines	5,200,000.00	-	63,945.00	1.2	
12020599 Miscellaneaus Fines	-	1,200.00	1,400.00	#DIV/0!	
120206 SALES - GENERAL	1,316,626,000.00	26,819,745.67	290,977,294.82	22.1	
12020601 Sales Of Journal & Publications	6,010,000.00	40,000.00	1,561,885.00	26.0	
12020604 Sales Of Stores/Scraps/Unservicable Items	5,100,000.00	-	-	0.0	
12020605 Sales Of Vaccines	-	-	400.00		
12020606 Sales Of Application Forms/Bills Of Entries	164,641,000.00	99,300.00	3,101,287.50	1.9	
12020607 Sales Of Consultancy Registration Forms	1,000,000.00	675,000.00	4,405,000.00	440.5	
12020608 Sales Of Improved Seeds/Chemical	802,500,000.00	11,497,131.90	197,582,231.90	24.6	
12020609 Proceeds From Sales Of Farm Produce	140,000.00	1,270,720.00	9,479,200.00	6770.9	
12020610 Proceeds From Sales Of Goods By Public Auctions	5,000,000.00	-	-	0.0	
12020611 Proceeds From Sales Of Govt. Vehicles	20,000,000.00	-	18,470,000.00	92.4	
12020614 Sales Of Govt. Buildings	210,000,000.00	13,237,593.77	56,112,770.42	26.7	
12020617 Sales Of Maps	2,235,000.00	-	-	0.0	
12020620 Sales Of Roofing Sheet	100,000,000.00	-	264,520.00	0.3	
120207 EARNINGS -GENERAL	3,362,481,300.00	6,135,651.40	67,514,202.82	2.0	
12020701 Earnings From Consultancy Services	1,000,000.00	-	260,000.00	26.0	
12020702 Earnings From Laboratory Services	100,000.00	-	-	0.0	
12020703 Earnings From Hire Of Plants & Equipment	115,700,000.00	93,000.00	1,596,986.65	1.4	
12020704 Earnings From The Use Of Govt. Vehicles	14,280,000.00	3,621,620.14	29,706,263.14	208.0	
12020705 Earnings From The Use Of Govt. Halls	504,300,000.00	150,000.00	473,010.00	0.0	
12020706 Earnings From Tolls Of Expressway	300,000,000.00	-	-	0.0	
12020707 Earnings From Medical Services	531,289,300.00	983,108.96	8,262,578.61	1.6	
12020709 Earnings From Tourism/Culture/Arts Centres	500,000.00	-	-	0.0	
12020710 Earnings From Guest Houses	-	60,000.00	290,000.00	#DIV/0!	

12020711	Earnings From Commercial Activities	883,272,000.00	1,227,922.30	26,816,664.42	3.0	
	Earnings From Registration Of Trainees	301,000,000.00	-	108,700.00	0.0	
12020713	Earnings From Garage Hire Services	400,000,000.00	-	-	0.0	
	Earnings From VIO Charges	300,000,000.00	-	-	0.0	
12020715	Earnings From Provision Store/Shop	1,040,000.00	-	-	0.0	
12020720	Earnings From Hire Of Tractor/Harvester	10,000,000.00	-	-	0.0	
120208	RENT ON GOVERNMENT BUILDINGS - GENERAL	50,000,000.00	-	-	1777.7	
12020803	Rent On Govt Buildings	50,000,000.00	-	-		
120209	RENT ON LAND AND OTHERS - GENERAL	1,473,750,000.00	30,189,200.90	888,850,023.89	60.3	
12020901	Rent On Govt. Land	1,301,000,000.00	-	800,000,000.00	61.5	
12020903	Rents & Premium On The Allocation Of Land	72,000,000.00	-	.=	0.0	
12020904	Rents Of Plots & Sites Services Programme	750,000.00	-	.=	0.0	
12020905	Lease Rental	100,000,000.00	-	-	0.0	
12020906	Rents On Govt. Properties	-	30,189,200.90	88,850,023.89	#DIV/0!	
120210	REPAYMENTS - GENERAL	150,000.00	30,264,523.05	532,012,695.00	354675.1	
12021004	Motor Vehicle Refurbishing Loan Repayment	-	18,546,964.05	234,065,789.41	#DIV/0!	
12021006	Refunds	-	4,873,493.60	240,779,440.51	#DIV/0!	
12021007	Animal Traction Repayment	-	190,065.40	1,250,565.40	#DIV/0!	
12021008	Furniture Loan Repayment	-	6,654,000.00	55,916,899.68	#DIV/0!	
12021011	Refunds	150,000.00	-	÷	0.0	
120211	Other Investment Income	-	-	3,762,000.00	#DIV/0!	
12021102	Dividend Received	-	-	3,762,000.00	#DIV/0!	
120213	MISCELLANEOUS and RE-IMBURSEMENT GENERAL	350,000.00	70,000.00	320,000.00		
12021302	Audit Fees	350,000.00	70,000.00	320,000.00		
	Other Revenue Sources of the State Government	-	-	175,988,670.08	0.0	
	Other Revenue Sources of the State Government	-	-	175,988,670.08	0.0	
13	AID AND GRANTS	9,500,000,000.00	-	4,565,985,000.00	48.1	
1301	AIDS	-	-	-	0.0	
130101	DOMESTIC AIDS	-	-	-	0.0	
1302	GRANTS	9,500,000,000.00	-	4,565,985,000.00	48.1	
	DOMESTIC GRANTS	3,800,000,000.00	-	-	0.0	
13020101	Domestic Grants	3,800,000,000.00	-	-	0.0	
130204	FOREIGN GRANTS	5,700,000,000.00	-	4,565,985,000.00	80.1	
13020201	Foreign Grants	5,700,000,000.00	-	4,565,985,000.00	80.1	
14	CAPITAL DEVELOPMENTFUND (CDF) RECEIPTS	61,899,608,627.00	946,646,664.48	39,534,449,230.72	63.9	

140201	OTHER CAPITAL RECEIPTS	21,177,512,367.00	-	-	0.0	
14020101	Other Capital Receipts	21,177,512,367.00	-	-	0.0	
140701	EXTRAORDINARY ITEMS	1,872,096,260.00	-	Ξ.	0.0	
14070101	Extraordinary Items	1,872,096,260.00	-	-	0.0	
1403	LOANS/ BORROWINGS RECEIPT	38,850,000,000.00	946,646,664.48	39,534,449,230.72	101.8	
140301	DOMESTIC LOANS/ BORROWINGS RECEIPT	38,850,000,000.00	946,646,664.48	39,534,449,230.72	101.8	
14030101	Domestic Loans/Borrowings from Financial Institutions	38,850,000,000.00	946,646,664.48	39,534,449,230.72	101.8	
3101	CASH/ BANK BALANCES HELD BY AG	9,199,391,373.00	-	9,377,522,789.07	101.9	
31010101	Treasury Opening Balance	9,199,391,373.00	-	9,377,522,789.07	101.9	

YOBE STATE GOVERNMENT OF NIGERIA REPORT ON MONTHLY RECURRENT EXPENDITURE (BUDGET) PERFORMANCE FOR THE YEAR 2022

ECONOMIC CODE	PARTICULARS	ANNUAL BUDGET	ACTUAL EXPENDITURE THIS MONTH DEC 2022	ACTUAL EXPENDITURE TO DATE (JAN. TO DEC. 2022)	% ACHIEVE D ON BUDGET	REMARKS
	EXPENDITURES	106,859,643,000.00	7,147,501,752.44	100,437,588,969.10	94	
	PERSONNEL COST	30,815,318,000.00	2,565,972,885.84	29,781,472,619.83	97	
	SALARY	29,917,318,000.00	2,489,796,279.19	28,887,790,515.93	97	
	SALARIES AND WAGES	29,917,318,000.00	2,489,796,279.19	28,887,790,515.93	97	
21010101		29,777,318,000.00	2,481,288,535.38	28,778,310,645.85	97	
21010103	Consolidated Revenue Fund Charge - Salary	140,000,000.00	8,507,743.81	109,479,870.08	78	
2102	ALLOWANCES AND SOCIAL CONTRIBUTION	898,000,000.00	76,176,606.65	893,682,103.90	100	
210201	ALLOWANCES	70,000,000.00	5,300,000.00	67,250,000.00	96	
2102011	NON REGULAR ALLOWANCES	70,000,000.00	5,300,000.00	67,250,000.00	96	
21020101	Non Regular Allowances	70,000,000.00	5,300,000.00	67,250,000.00	96	
210202	SOCIAL CONTRIBUTIONS	828,000,000.00	70,876,606.65	826,432,103.90	100	
21020201	NHIS Contribution	828,000,000.00	70,876,606.65	826,432,103.90	100	
22	OTHER RECURRENT COSTS	76,044,325,000.00	4,581,528,866.60	70,656,116,349.27	93	
2201	SOCIAL BENEFITS	4,738,000,000.00	523,592,759.99	4,667,034,643.38	99	
220101	SOCIAL BENEFITS	4,738,000,000.00	523,592,759.99	4,667,034,643.38	99	
21030101	Gratuity	723,000,000.00	153,627,781.30	696,612,514.63	96	
21030102	Pension	3,745,000,000.00	316,286,634.11	3,742,190,424.17	100	
21030103	Death Benefits	270,000,000.00	53,678,344.58	228,231,704.58	85	
2202	OVERHEAD COST	22,532,536,000.00	2,340,995,546.02	19,972,562,675.83	89	
220201	TRAVEL& TRANSPORT - GENERAL	2,759,370,300.00	315,738,260.87	2,476,440,126.61	90	
22020101	Local Transport And Traveling (Training)	335,241,633.00	54,485,300.00	249,303,350.90	74	
22020102	Local Transport And Traveling ( Others)	1,098,628,667.00	144,978,960.87	956,827,594.71	87	
22020103	International Transport And Traveling(Training)	184,000,000.00		134,609,520.00	73	
22020104	International Transport And Traveling(Others)	1,141,500,000.00	116,274,000.00	1,135,699,661.00	99	
220202	UTILITIES - GENERAL	191,486,500.00	61,988,731.10	91,707,894.94	48	
22020201	Electricity Charges	111,200,000.00	51,808,980.00	75,659,768.84	68	
22020202	Telephone Charges	254,500.00	23,751.10	205,126.10	81	
22020203	Internet Access Charges	33,212,000.00	10,092,000.00	15,532,500.00	47	
22020204	Satellites Broadcasting Access Charges	2,000,000.00	-	=	0	
	Water Rates	8,820,000.00	-	246,500.00	3	
22020206	Sewage Charges	3,000,000.00	-	-	0	
22020210	Software Charges/Licence Renewal	33,000,000.00	64,000.00	64,000.00	0	

17 V MALO - MALON	MATERIALS & SUPPLIES - GENERAL	3,682,641,366.00	218,641,079.92	2,776,887,241.39	75	
22020301	Office Stationaries/Computer Consumables	331,207,000.00	22,950,927.36	181,323,356.54	55	
22020302	Books	3,000,000.00	-	-	0	
22020303	News Papers	4,170,000.00	520,000.00	2,161,184.64	52	
22020304	Magazines And Periodicals	10,200,000.00	-	2,096,050.00	21	
22020305	Printing Of Non Security Documents	248,258,700.00	17,313,260.00	178,436,600.00	72	
22020306	Printing Of Security Documents	50,000,000.00	-	34,710,000.00	69	
22020307	Drugs/Laboratory/Medical Supplies	638,032,000.00	83,492,192.56	610,057,864.16	96	
22020308	Field & Camping Materials Supplies	26,600,000.00	8,000,000.00	159,200.00	1	
22020309	Uniforms & Other Clothing	69,838,000.00	26,364,000.00	40,744,000.00	58	
22020310	Teaching Aids / Instruction Materials	64,568,666.00	25,368,700.00	47,796,562.00	74	
22020311	Food Stuff / Catering Materials Supplies	2,207,767,000.00	34,632,000.00	1,664,737,424.05	75	
22020314	Examination Materials	29,000,000.00	-	14,665,000.00	51	
220204	MAINTENANCE SERVICES - GENERAL	4,791,148,667.00	495,475,703.68	4,551,577,333.80	95	
22020401	Maintenance Of Motor Vehicle	277,046,167.00	21,914,156.83	201,726,999.93	73	
22020402	Maintenance Of Office/Residential Furniture	5,125,500.00	7,125,000.00	1,625,084.40	32	
22020403	Maintenance Of Office/ Residential Building	54,035,000.00	3,415,799.50	36,206,935.60	67	
22020404	Maintenance Of Office / It Equipments	67,085,000.00	3,351,930.61	45,615,250.00	68	
22020405	Maintenance Of Plants/Generators	68,451,000.00	13,926,000.00	45,054,000.00	66	
22020406	Other Maintenance Services	4,319,406,000.00	445,742,816.74	4,221,349,063.87	98	
220205	TRAINING - GENERAL	562,520,000.00	66,543,862.00	376,748,762.00	67	
22020501	Training -Local	548,520,000.00	66,383,862.00	364,196,537.00	66	
22020502	Training -International	14,000,000.00	160,000.00	12,552,225.00	90	
220206	OTHER SERVICES - GENERAL	2,079,190,000.00	212,201,132.00	2,053,566,451.25	99	
22020601	Security Services	1,977,000,000.00	192,984,132.00	1,973,434,890.25	100	
22020602	Office Rent	70,100,000.00	.=	51,214,000.00	73	
22020603	Residential Rent	21,000,000.00	Ξ	20,593,661.00	98	
22020605	Cleaning And Fumigation Services	2,090,000.00	142,000.00	448,900.00	21	
22020607	Rescue Services	9,000,000.00	19,075,000.00	7,875,000.00	88	
220207	CONSULTING & PROFESSIONAL SERVICES - GENERAL	808,055,000.00	179,301,319.03	535,870,428.17	66	
22020701	Financial Consulting	603,605,000.00	163,176,319.03	455,739,731.67	76	
22020702	Information Technology Consulting	89,000,000.00	3,625,000.00	44,219,437.50	50	
22020703	Legal Services	17,000,000.00	Ξ	=	0	
22020706	Surveying Services	75,000,000.00	12,300,000.00	33,553,659.00	45	
22020707	Agricultural Consulting	20,850,000.00	-	-	0	
22020708	Medical Consulting	2,400,000.00	200,000.00	2,357,600.00	98	
22020709	Audit Consultancy	200,000.00	-	-	0	
220208	FUEL & LUBRICANTS - GENERAL	1,895,274,500.00	229,304,957.37	1,823,140,885.19	96	

22020801	Motor Vehicle Fuel/Lubricant Cost	59,610,000.00	4,776,354.04	23,551,598.86	40	
	Other Transport Equipment Fuel /Lubricant Cost	6,227,500.00	-	-	0	
	Plant / Generator Fuel /Lubricant Cost	1,829,437,000.00	224,528,603.33	1,799,589,286.33	98	
	FINANCIAL CHARGES - GENERAL	537,484,667.00	46,679,307.90	495,929,239.28	92	
22020901	Bank Charges (Other Than Interest)	516,157,667.00	46,679,286.40	495,925,777.78	96	
	Insurance Premium	21,000,000.00	-	-	0	
22020904	Other Crf Bank Charges	327,000.00	21.50	3,461.50	1	
	MISCELLANEOUS EXPENSES GENERAL	5,225,365,000.00	515,121,192.15	4,790,694,313.20	92	
22021001	Refreshment & Meals	31,700,000.00	470,000.00	11,849,806.27	37	
22021002	Honorarium & Sitting Allowance	1,965,057,000.00	136,471,721.50	1,942,608,252.20	99	
22021003	Publicity And Advertisement	365,750,000.00	50,802,130.00	335,583,774.80	92	
22021004	Medical Expenses-Local	183,555,000.00	12,694,750.00	126,294,853.12	69	
22021006	Postages & Courier Services	100,000.00	-	100,000.00	100	
22021007	Welfare Packages	1,241,200,000.00	109,234,840.65	1,201,840,775.06	97	
22021008	Subscription To Professional Bodies	9,290,000.00	-	-	0	
22021014	Annual Budget Expenses & Administration	30,000,000.00	175,000.00	16,548,000.00	55	
22021015	Monitoring and Evaluation Overhead Cost	228,338,000.00	83,599,000.00	114,963,000.00	50	
22021016	Anniversaries/Celebration Overhead Cost	171,500,000.00	15,000,000.00	142,176,000.00	83	
22021017	Tuition, Registration & Exam Fees Overhead Cost	903,000,000.00	106,673,750.00	892,297,050.00	99	
22021037	Prevention & Control of Infectious Diseases	40,875,000.00	-	6,432,801.75	16	
22021044	Advocacy, Enlightenment & Campaign Overhead Cost	55,000,000.00	-	-	0	
2203	LOANS AND ADVANCES	245,025,000.00	300,000.00	171,891,480.00	70	
220301	STAFF LOANS & ADVANCES	245,025,000.00	300,000.00	171,891,480.00	70	
22030102	Bicycle Advances	25,000.00	-	-	0	
22030106	Motor Vehicle Advance	55,000,000.00	-	4,991,480.00	9	
22030107	Furnishing Advances	190,000,000.00	300,000.00	166,900,000.00	88	
2204	GRANTS AND CONTRIBUTIONS GENERAL	7,887,764,000.00	8,562,482.00	5,510,153,618.77	70	
9 0 0.953 (0.531).0(1-1)	LOCAL GRANTS AND CONTRIBUTIONS	7,887,764,000.00	8,562,482.00	5,510,153,618.77	70	
22040103	Grants To Local Governments - Current	42,000,000.00	-	-	0	
22040109	Grants To Communities/Ngos	148,686,000.00	1,012,000.00	61,297,000.00	41	
	Subvention to Board & Parastatals	7,697,078,000.00	7,550,482.00	5,448,856,618.77	71	
100.000 2000	SUBSIDIES	450,000,000.00	-	402,900,000.00	0	
	SUBSIDIES ON FARM INPUTS	450,000,000.00	-	402,900,000.00	0	
	Agricultural Inputs Subsidy	450,000,000.00	-	402,900,000.00	0	
-6 -9362 361	PUBLIC DEBT CHARGES	40,191,000,000.00	1,708,078,078.59	39,931,573,931.29	99	
	FOREIGN INTEREST/DISCOUNT	565,000,000.00	41,513,146.46	523,255,140.62	93	
	Foreign Interest /Discount - Short Term Borrowings	565,000,000.00	41,513,146.46	523,255,140.62	93	
220602	DOMESTIC INTEREST/DISCOUNT	8,900,000,000.00	716,838,249.62	8,805,396,764.46	99	

22060202 Domestic Interest/Discount - Short Term Borrowings	8,900,000,000.00	716,838,249.62	8,805,396,764.46	99	
220604 DOMESTIC PRINCIPAL	30,726,000,000.00	949,726,682.51	30,602,922,026.21	100	
22060402 Domestic Prciniple - Short Term Borrowings	30,726,000,000.00	949,726,682.51	30,602,922,026.21	100	

YOBE STATE GOVERNMENT OF NIGERIA REPORT ON MONTHLY CAPITAL EXPENDITURE (BUDGET) PERFORMANCE FOR THE YEAR 2022

ECONOMIC CODE	PARTICULARS	ANNUAL BUDGET	ACTUAL EXPENDITURE THIS MONTH DEC 2022	ACTUAL EXPENDITURE TO DATE (JAN. TO DEC. 2022)	D ON BUDGET	REMARKS
	NON-CURRENT ASSETS	57,093,741,000.00	3,505,472,397.88	32,929,639,103.30	58	
	PROPERTY PLANT AND EQUIPMENT	51,529,678,071.00	2,518,825,733.40	30,332,982,248.54	59	
	LAND & BUILDING GENERAL	16,462,319,071.00	579,760,955.65	6,185,588,313.34	38	
	Construction/Provision of Office Building	1,726,332,793.68	53,356,542.50	426,566,785.07	25	
	Construction/Provision of Residential Buildings	2,430,000,000.00	-	920,972,039.40	38	
	Other Storage Facilities	5,000,000.00	-	-	0	
	Other Storage Facilities	34,357,500.00	-,	.=	0	
	Construction/Provision of School Building	1,290,253,000.00	169,000,000.00	408,045,511.42	32	
	Construction/Provision of Hospitals/Health Centres	930,676,000.00	68,367,093.70	655,980,532.09	70	
	Rehabilitation/Repairs of Office Building	1,629,605,571.00	52,016,062.40	230,362,976.73	14	
	Rehabilitation/Repairs of Residential Building	465,330,550.94	10,500,000.00	126,000,000.00	27	
	Rehabilitation/Repairs of School Building	1,390,000,000.00	-	304,113,093.43	22	
	Rehabilitation/Repairs of Hospital Building	441,281,655.38		28,597,764.98	6	
	Acquisition of Land	500,000,000.00	7,696,380.00	32,272,749.00	6	
	Acquisition of Office Building	80,000,000.00	-	-	0	
32010114	Construction of Toilet	2,000,000.00	-	-	0	
32010116	Construction of Car Porch/Shed	30,500,000.00	-	,	0	
32010117	Construction of Mosque	131,000,000.00	-	14,375,000.00	11	
32010119	Wall Fencing	205,110,000.00	-	74,490,755.61	36	
32010121	Construction/Provision Sporting & Gaming Facilities	110,000,000.00	-	10,830,000.00	10	
32010122	Rehabilitation/Repairs of Sporting Facilities	40,000,000.00	-	-	0	
32010125	Construction/Provision of Libraries	50,000,000.00	-	-	0	
32010129	Tree Planting/Landscaping	226,072,000.00	7,599,640.00	21,697,665.00	10	
32010130	Dairy and Artificial Insemination	13,000,000.00	-	11,958,249.40	92	
32010132	Construction of Markets/Parks	3,735,000,000.00	201,500,000.00	2,775,243,488.57	74	
32010133	Construction of Warehouse and Shops	13,000,000.00	-	5,643,617.81	43	
32010134	Fish Pond and Acquaculture	-	=	-	#DIV/0!	
32010199	Construction/Provision of Other Buildings	983,800,000.00	1,000,000.00	138,438,084.83	14	
320102	INFRASTRUCTURE - GENERAL	22,451,740,000.00	1,076,066,468.00	17,312,265,003.05	77	
32010202	Construction of Roads	4,683,240,000.00	136,408,968.00	3,453,642,772.26	74	
32010203	Construction of Airport	1,950,000,000.00	200,000,000.00	1,028,623,884.42	53	

32010205 Zoos, Parks & Reserves	-	-	-	#DIV/0!	
32010206 Purchase of Security Equipments	54,000,000.00		12,080,774.87	22	
32010207 Electricity Transmission Network	9,883,000,000.00	659,877,000.00	9,457,972,172.69	96	
32010208 Water Distribution Network	40,000,000.00	-	-	0	
32010209 Sewage/Drainages and Culverts	266,000,000.00	-	47,087,075.00	18	
32010210 Construction of Dams	320,000,000.00	-	120,913,037.95	38	
32010214 Boreholes and other Water Facilities	2,924,000,000.00	8,500,000.00	1,795,039,251.30	61	
32010215 Waste Disposal Equipment	9,000,000.00	=	-	0	
32010216 Boundary Pillars/right of ways/road signs	10,000,000.00	9,000,000.00	9,000,000.00	90	
32010218 Rehabilitation/Repairs of Elecricity	255,500,000.00	50,000,000.00	145,450,000.00	57	
32010219 Water Pollution Control	10,000,000.00	5,000,000.00	5,000,000.00	50	
32010220 Rehabilitation/Repairs of Water Facilities	655,000,000.00	-	96,056,280.00	15	
32010221 Rehabilitation/Repairs of Roads	1,200,000,000.00	-	1,106,886,754.56	92	
32010222 Construction/Provision of ICT Infrastructures	29,000,000.00	7,280,500.00	11,063,000.00	38	
32010223 Construction/Provision of ICT Infrastructure	5,000,000.00	-	-	0	
32010226 Industrial Pollution control	28,000,000.00	-	-	0	
32010228 Rehabilitation/Repairs of Agricultural Facilities	20,000,000.00	-	20,000,000.00	100	
32010299 Construction/Provision of other Infrastructures	110,000,000.00	-	3,450,000.00	3	
320103 PLANT AND MACHINARY - GENERAL	4,036,981,000.00	70,000,000.00	1,506,606,197.44	37	
32010301 Trucks/Tankers/Tractors/Bull Dozers etc.	1,114,600,000.00	-	201,508,177.05	18	
32010302 Purcahse of Industrial Equipment	629,821,000.00	-	462,622,801.00	73	
32010304 Purchase of Power Plants	250,000,000.00	=	147,747,000.00	59	
32010305 Purchase of Power Generating Set	358,650,000.00	-	192,700,000.00	54	
32010306 Purchase of Broadcast & Communication Equipments	87,000,000.00	-	23,000,000.00	26	
32010307 Purchase of Agricultural Equipment	277,500,000.00	-	217,049,273.24	78	
32010308 Surveying Equipment	200,000,000.00	-	97,738,500.15	49	
32010309 Water Supply Equipment	350,000,000.00	-	35,882,500.00	10	
32010310 Purchase of Sporting & Gaming Equipment	67,760,000.00	-	5,100,000.00	8	
32010312 Purchase of Fire fighting Equipments	255,500,000.00	=	5,000,000.00	2	
32010314 Purchase of Electrical Equipment	20,000,000.00	-	4,800,000.00	24	
32010315 Purchase of Sanitary Equipment	35,000,000.00	-	-	0	
32010316 Purchase of Diving Equipment	3,000,000.00	-	-	0	
32010317 Teaching & Learning Equipment	180,000,000.00	40,000,000.00	75,811,240.00	42	
32010318 Rehabilitation/Repairs of Power Generating Plants	10,500,000.00	-	-	0	
32010319 Library Books/Equipment	60,650,000.00	30,000,000.00	37,646,706.00	62	
32010320 Building Materials/Equipment	-	-	-	#DIV/0!	
32010322 Spare Parts and Tools	116,000,000.00	-		0	

32010399	Alternative Energy	21,000,000.00	-	-	0	
320104	TRANSPORTATION EQUIPMENT - GENERAL	3,098,978,000.00	537,725,000.00	2,908,439,213.80	94	
32010405	Purchase of Motor Vehicle	3,095,978,000.00	537,725,000.00	2,908,439,213.80	94	
32010406	Tricycles	3,000,000.00	-	-	0	
320105	OFFICE EQUIPMENT - GENERAL	288,122,000.00	2,687,500.00	25,492,500.00	9	
32010501	Purchase of Computers	252,872,000.00	2,687,500.00	25,492,500.00	10	
32010502	Purchase of Printers	9,500,000.00	-	-	0	
32010503	Purchase of Scanners	1,000,000.00	-	-	0	
32010505	Purchase of Photocopying Machines	19,000,000.00	-	-	0	
32010508	Purchase of Projectors	2,500,000.00	-	-	0	
32010510	Rehabilitation/Repairs of Electricity	3,250,000.00	-	-	0	
320106	FURNITURE & FITTINGS - GENERAL	1,372,735,000.00	76,739,232.50	384,822,556.22	28	
32010601	Chairs	549,090,000.00	76,739,232.50	177,017,487.22	32	
32010602	Tables	239,000,000.00	-	72,107,819.00	30	
32010603	Safes/File Cabinets/CupBoards	64,500,000.00	-	-	0	
32010604	Television Sets	37,600,000.00	-	8,000,000.00	21	
32010606	Air-Conditioners	51,350,000.00	-	5,000,000.00	10	
32010608	Shelves	34,000,000.00	-	-	0	
32010609	Ceiling Fans	2,100,000.00	-	-	0	
32010610	Refrigerators	30,068,000.00	-	-	0	
32010611	Beds & Beddings	202,000,000.00	-	80,000,000.00	40	
32010612	Rugs and Carpets	21,000,000.00	-	1,000,000.00	5	
32010613	Desks	110,000,000.00	-	41,697,250.00	38	
32010615	Purchase of Cushions	21,250,000.00	-	-	0	
32010616	Cushions	10,777,000.00	-	-	0	
320109	SPECIALISED ASSETS - GENERAL	3,818,803,000.00	175,846,577.25	2,009,768,464.69	53	
32010903	Wildlife Conservation	17,000,000.00	-	-	0	
32010904	Laboratory/Medical Equipment	3,801,803,000.00	175,846,577.25	2,009,768,464.69	53	
3203	INTANGIBLE ASSETS	5,564,062,929.00	986,646,664.48	2,596,656,854.76	47	
320301	INTANGIBLE ASSETS	5,564,062,929.00	986,646,664.48	2,596,656,854.76	47	
32030109	Research and Development	422,594,429.00	_	177,047,760.25	42	
32030115	Counterpart Fund	2,705,591,000.00	986,646,664.48	1,357,182,257.51	50	
32030119	Maps, Survey and Design	50,000,000.00	-	-	0	
32030122	Grant to Communities/Private Institutions/Vulnerables	2,385,877,500.00	-	1,062,426,837.00	45	

CODE	DESCRIPTION	NOTE	ACTUAL 2022	FINAL BUDGET 2022	INITIAL BUDGET 2022	SUPPLIMENTARY BUDGET 2022	VARIANCE ON FINAL BUDGET 2022	ACTUAL 2021
701	General public services	1	64,879,609,859.88	69,272,797,000.00	44,610,197,000.00	1,370,900,160.00	4,393,187,140.12	45,066,300,973.31
703	Public order and safety	2	1,843,542,373.77	3,689,401,000.00	4,004,401,000.00	(1,155,075,000.00)	1,845,858,626.23	10,382,347,605.70
704	Economic affairs	3	24,629,218,545.80	33,308,221,500.00	42,173,921,500.00	3,412,140,000.00	8,679,002,954.20	23,240,077,730.85
705	Environmental protection	4	1,337,923,630.38	2,282,086,000.00	2,507,486,000.00	206,350,000.00	944,162,369.62	1,394,928,688.48
706	Housing and community amenities	5	3,889,411,454.37	7,531,975,000.00	9,367,475,000.00	(704,440,683.00)	3,642,563,545.63	8,503,390,385.69
707	Health	6	10,308,797,457.28	14,203,774,000.00	17,104,774,000.00	3,870,567,000.00	3,894,976,542.72	9,541,674,860.51
708	Recreation, culture and religion	7	2,015,611,699.43	3,166,306,000.00	4,246,306,000.00	1,617,847,000.00	1,150,694,300.57	1,762,691,000.63
709	Education	8	17,432,416,134.50	22,649,260,500.00	30,818,260,500.00	7,679,776,500.00	5,216,844,365.50	17,440,306,246.44
710	Social protection	9	7,030,696,916.99	7,849,563,000.00	9,120,563,000.00	91,925,000.00	818,866,083.01	125,162,350.10
	TOTAL EXPENDITURE		133,367,228,072.40	163,953,384,000.00	163,953,384,000.00	16,389,989,977.00	30,586,155,927.60	117,456,879,841.71

YOBE STATE GOVERNMENT OF NIGERIA STATEMENT OF TOTAL GOVERNMENT EXPENDITURE BY MAIN FUNCTION FOR THE YEAR ENDED 31ST DECEMBER, 2022

## YOBE STATE GOVERNMENT OF NIGERIA REPORT ON FUNCTIONAL SEGMENT TATEMENT OF TOTAL GOVERNMENT EXPENDITURE BY MAIN FUNCTION FOR THE YEAR ENDED 31ST DECEMBER 2022

STA	TEMENT O	F TOTAL GOVERNMENT	EXPENDITURE BY MAI	N FUNCTION FOR THE YE	AR ENDED 31ST DECEMBER,	2022	
SUBHEAD DETAILS	NOTE	ACTUAL 2022	FINAL BUDGET 2022	INITIAL BUDGET 2022	SUPPLIMENTARY BUDGET 2022	VARIANCE ON FINAL BUDGET 2022	ACTUAL 2021
al public services	1					-	
ent Expenditure		60,847,511,876.60	62,802,222,000.00	40,409,622,000.00	(22,392,600,000.00)	1,954,710,123.40	41,153,823,873.

					2022	BUDGET ZUZZ	
70100 General public services	1					-	
Recurrent Expenditure		60,847,511,876.60	62,802,222,000.00	40,409,622,000.00	(22,392,600,000.00)	1,954,710,123.40	41,153,823,873.12
Capital Expenditure		4,032,097,983.28	6,470,575,000.00	4,200,575,000.00	(2,270,000,000.00)	2,438,477,016.72	3,912,477,100.19
TOTAL		64,879,609,859.88	69,272,797,000.00	44,610,197,000.00	(24,662,600,000.00)	4,393,187,140.12	45,066,300,973.31
70300 Public order and safety	2					-	
Recurrent Expenditure		1,524,934,554.77	2,032,401,000.00	2,235,401,000.00	203,000,000.00	507,466,445.23	2,005,026,657.79
Capital Expenditure		318,607,819.00	1,657,000,000.00	1,769,000,000.00	112,000,000.00	1,338,392,181.00	8,377,320,947.91
TOTAL		1,843,542,373.77	3,689,401,000.00	4,004,401,000.00	315,000,000.00	1,845,858,626.23	10,382,347,605.70
70400 Economic affairs	3					-	
Recurrent Expenditure		4,198,130,847.23	4,756,372,500.00	4,787,072,500.00	30,700,000.00	558,241,652.77	2,937,958,787.46
Capital Expenditure		20,431,087,698.57	28,551,849,000.00	37,386,849,000.00	8,835,000,000.00	8,120,761,301.43	20,302,118,943.40
TOTAL		24,629,218,545.80	33,308,221,500.00	42,173,921,500.00	8,865,700,000.00	8,679,002,954.20	23,240,077,730.85
70500 Environmental protection	4					()	
Recurrent Expenditure		1,198,171,130.38	1,357,058,000.00	1,447,058,000.00	90,000,000.00	158,886,869.62	1,271,728,688.48
Capital Expenditure		139,752,500.00	925,028,000.00	1,060,428,000.00	135,400,000.00	785,275,500.00	123,200,000.00
TOTAL		1,337,923,630.38	2,282,086,000.00	2,507,486,000.00	225,400,000.00	944,162,369.62	1,394,928,688.48
70600 Housing and community amenities	5					-	
Recurrent Expenditure		1,515,208,292.23	1,723,975,000.00	1,689,475,000.00	(34,500,000.00)	208,766,707.77	875,012,020.70
Capital Expenditure		2,374,203,162.14	5,808,000,000.00	7,678,000,000.00	1,870,000,000.00	3,433,796,837.86	7,628,378,364.99
TOTAL		3,889,411,454.37	7,531,975,000.00	9,367,475,000.00	1,835,500,000.00	3,642,563,545.63	8,503,390,385.69
70700 Health	6						
Recurrent Expenditure		7,464,902,101.27	8,055,491,000.00	9,967,491,000.00	1,912,000,000.00	590,588,898.73	8,224,960,658.72
Capital Expenditure		2,843,895,356.01	6,148,283,000.00	7,137,283,000.00	989,000,000.00	3,304,387,643.99	1,316,714,201.79
TOTAL		10,308,797,457.28	14,203,774,000.00	17,104,774,000.00	2,901,000,000.00	3,894,976,542.72	9,541,674,860.51
70800 Recreation, culture and religion	7					-	
Recurrent Expenditure		1,924,610,096.85	2,333,806,000.00	2,503,806,000.00	170,000,000.00	409,195,903.15	1,530,898,114.97
Capital Expenditure		91,001,602.58	832,500,000.00	1,742,500,000.00	910,000,000.00	741,498,397.42	231,792,885.66
TOTAL		2,015,611,699.43	3,166,306,000.00	4,246,306,000.00	1,080,000,000.00	1,150,694,300.57	1,762,691,000.63
70900 Education	8					-	
Recurrent Expenditure		15,296,361,049.37	17,030,058,500.00	20,564,058,500.00	3,534,000,000.00	1,733,697,450.63	14,918,296,070.91
Capital Expenditure		2,136,055,085.13	5,619,202,000.00	10,254,202,000.00	4,635,000,000.00	3,483,146,914.87	2,522,010,175.53
TOTAL		17,432,416,134.50	22,649,260,500.00	30,818,260,500.00	8,169,000,000.00	5,216,844,365.50	17,440,306,246.44
71000 Social protection	9					-	
Recurrent Expenditure		6,448,473,802.99	6,768,259,000.00	6,692,259,000.00	(76,000,000.00)	319,785,197.01	118,332,350.10
Capital Expenditure		582,223,114.00	1,081,304,000.00	2,428,304,000.00	1,347,000,000.00	499,080,886.00	6,830,000.00
TOTAL		7,030,696,916.99	7,849,563,000.00	9,120,563,000.00	1,271,000,000.00	818,866,083.01	125,162,350.10
GRAND TOTAL		133,367,228,072.40	163,953,384,000.00	163,953,384,000.00	0.00	30,586,155,927.60	117,456,879,841.71

CODE